

# **Prefix Meanings**

under-	un-	trans-	super-	sub-	semi-	re-	pre-	over-	non-	mis-	mid-	inter-	in- im- il- ir-	in- im-	fore-	en- em-	dis-	de-	anti-	PREFIX
too little; below	not	across	above; beyond	under; lower	half	again; back	before	over; too much; above	not	wrongly	middle	between; among	not	in; into	before	cause to	not; opposite of	opposite of; down	against	MEANING

Word Brainstormed Word: Sentence:   Image: Normal word: Image: Normal word:   Image: Normal word: Image: Normal word:				Prefix:	
Sentence:				Brainstormed Word:	Word E
				Sentence:	Brainstorm

				Word:	
				Meaning:	Prefixes in my reading <b>anti-</b> MEANING: against
				Sentence:	reading Jgainst

				Word:		
				Meaning:	MEANING: opposite of; down	
				Sentence:	" site of; down	

				Word:		1 • 1 •
				Meaning:	Prefixes in my reading <b>dis-</b> MEANING: not; opposite of	
				Sentence:	reading >pposite of	· · · · · · · · · · · · · · · · · · ·

				Word:		
				Meaning:	<b>EN- EM-</b> MEANING: cause to	Prefixes in my reading
				Sentence:	in the second se	reading

- - - -					Word:	
					Meaning:	Prefixes in my reading <b>fore</b> MEANING: before
• • • •					Sentence:	reading

				Word:		:
				Meaning:	<b>in- im-</b> MEANING: in; into	Prefixes in my reading
				Sentence:	in: into	<pre>reading</pre>

				Word:		
				Meaning:	<b>in- im- il- ir-</b> MEANING: not	Prefixes in my reading
				Sentence:		reading

				Word:		
				Meaning:	MEANING: between; among	Prefixes in my reading
				Sentence:	en; among	readina •   •

				Word:	
				Meaning:	Prefixes in my reading <b>mid-</b> MEANING: middle
				Sentence:	reading middle

				Word:	
				Meaning:	Prefixes in my reading <b>mis-</b> MEANING: wrongly
				Sentence:	reading rongly

				Word:		:
				Meaning:	<b>NON-</b> MEANING: not	Prefixes in my reading
				Sentence:	not	reading

٢

	 	 		 Word:		1 -   -
				Meaning:	Prefixes in my reading <b>OVEC-</b> MEANING: over; too much; above	
				Sentence:	reading n much; above	

				Word:	
				Meaning:	Prefixes in my reading <b>pre-</b> MEANING: before
				Sentence:	reading before

				Word:		
				Meaning:	<b>re-</b> MEANING: again; back	Prefixes in my reading
				Sentence:	ain; back	reading

				Word:		
				Meaning:	Pretixes in my reading <b>Semi-</b> MEANING: half	
				Sentence:	reading ∙ half	

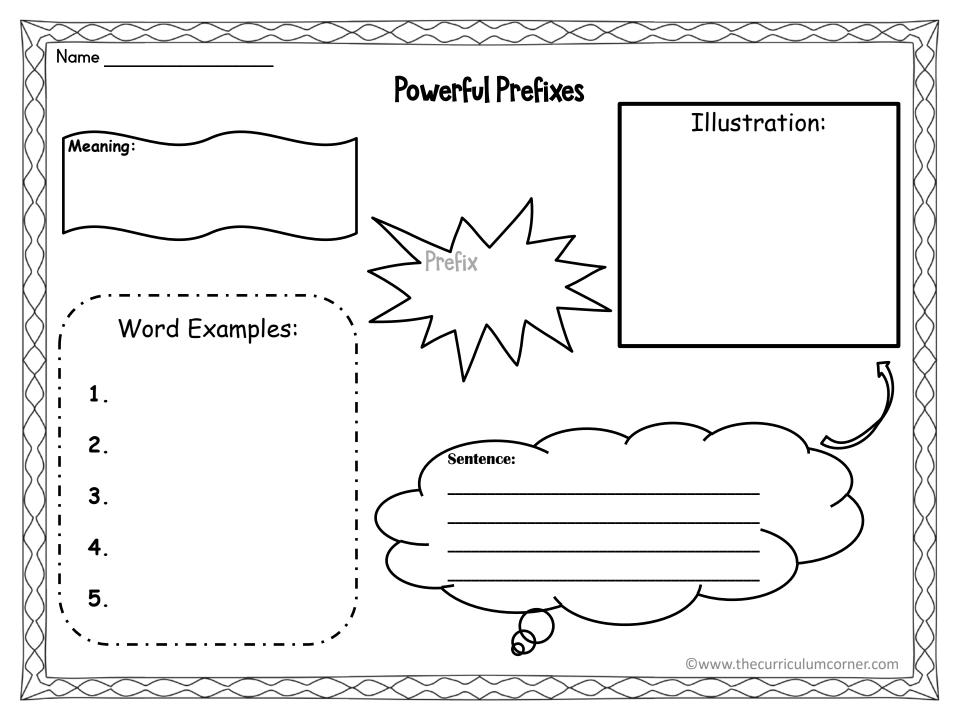
				Word:	
				Meaning:	Prefixes in my reading <b>SUD-</b> MEANING: under; lower
				Sentence:	reading Jer; lower

				Word:	
				Meaning:	Prefixes in my reading <b>SUPER-</b> MEANING: above; beyond
				Sentence:	reading / <b>r-</b> /e; beyond

				Word:	
				Meaning:	Prefixes in my reading <b>trans-</b> MEANING: across
				Sentence:	reading

			Word:		
			Meaning:	<b>UN-</b> MEANING: not	Prefixes in my reading
			Sentence:	a: not	reading

				Word:	
				Meaning:	Prefixes in my reading <b>under-</b> MEANING: too little; below
				Sentence:	reading ; <b>r~</b> ittle; below



Definition: *to have a different opinion; to not agree* 

Definition: not having made a decision

Definition: to see, hear or show something before it is available to the public

Definition: not having all the necessary or appropriate parts; not complete

Definition: *a watercraft capable of going underwater* 

Definition: *to treat badly, cruelly, unfairly or wrongly* 

Definition: to think about something again especially with the intent to make changes

Definition: *existing, occurring or carrying on between two or more nations* 

Definition: to be aware of, know or see something beforehand; to predict

Definition: *a half of a circle or its circumference* 

Definition: *not sufficiently fed or nourished* 

Definition: *to move or fall downward; to drop* 

Definition: to cause someone or something to have more power

Definition: to take or cause delight, pleasure or joy in something

Definition: against the law; not legal

Definition: a medicine that is effective against viruses

Page 4

Definition: grown too large or beyond the normal size of something

Definition: a large self-service store or market that sells foods or household goods

Definition: to fail to or not obey rules, a command or someone of authority

Definition: *not having or showing good manners; rude* 

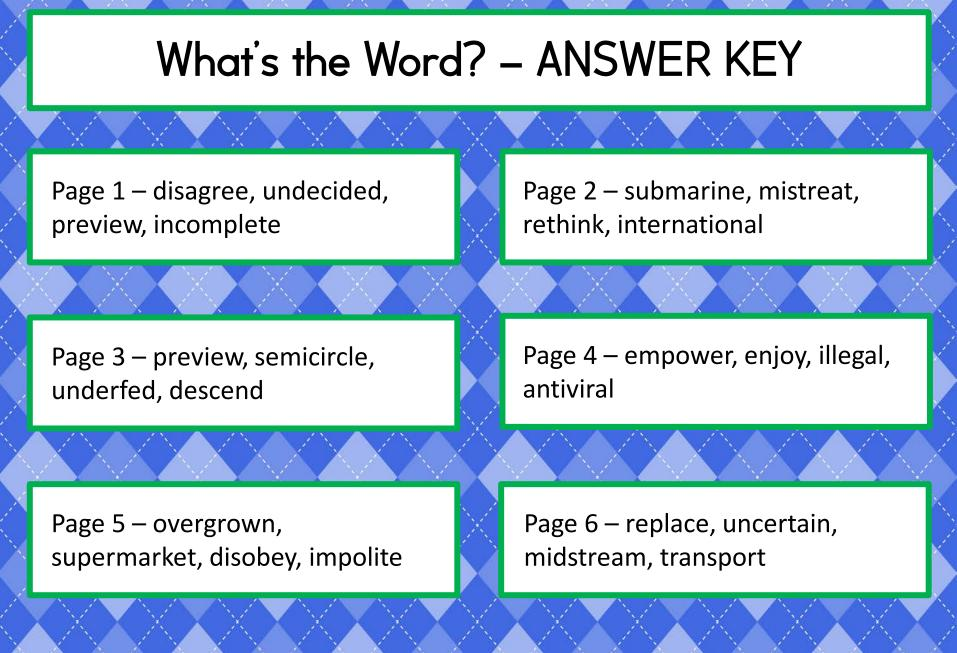
Page 5

Definition: to put something back in a previous place or position; to take the place of

Definition: *not able to be relied on; not known, definite or certain* 


Definition: *the middle of a stream or river* 

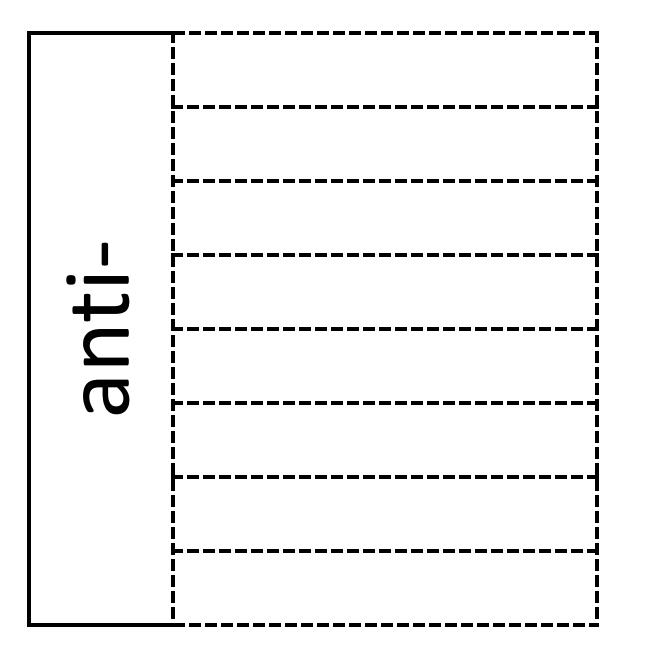
Definition: to take or carry people or goods from one place to another or across something by means of vehicle, aircraft or ship



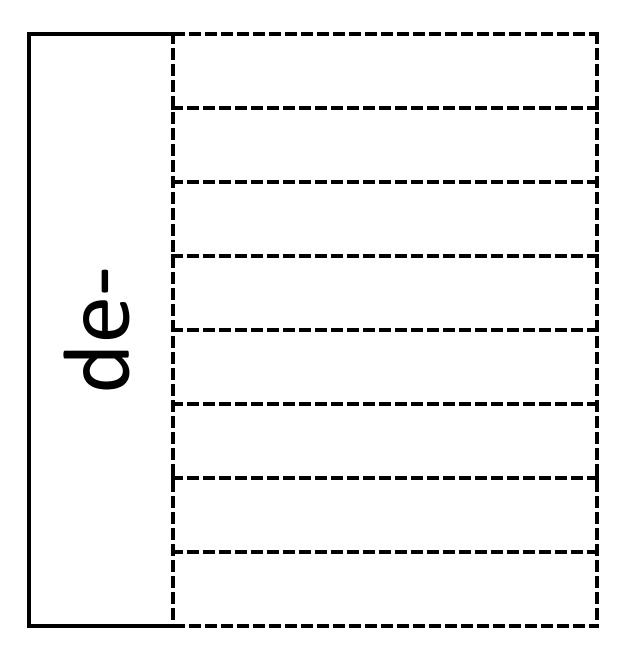
#### Name \_\_\_\_\_

#### Word Creator

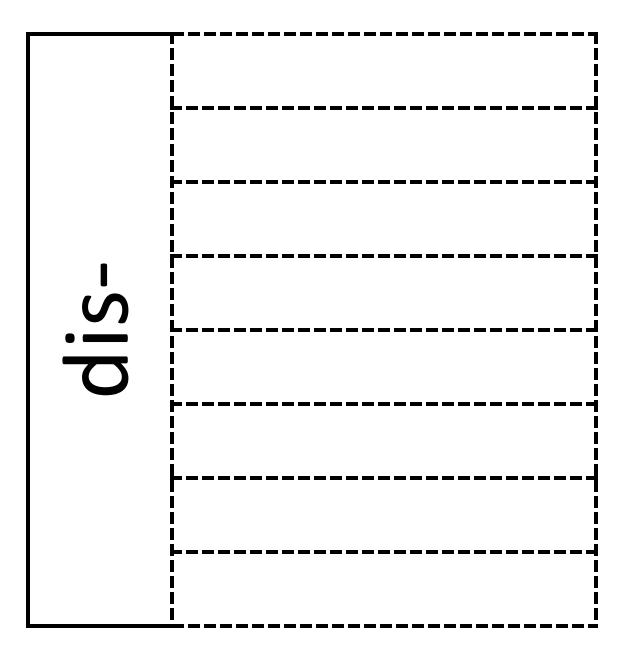




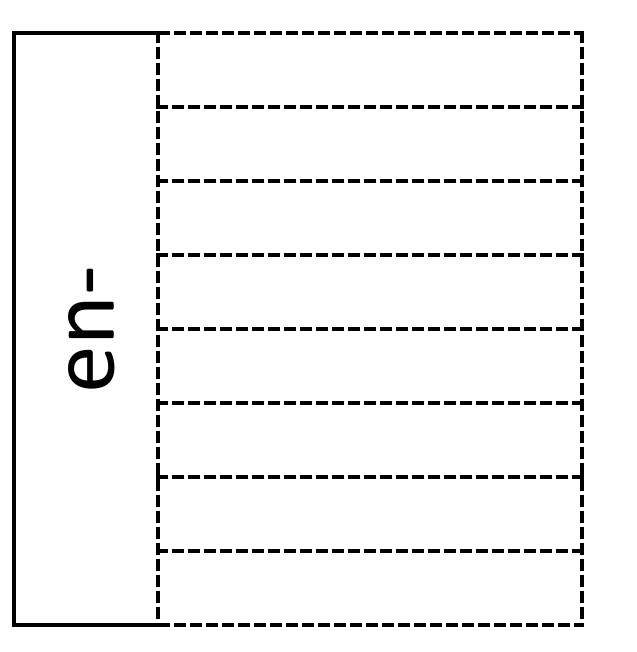
- 1. Cut out the box along the four outside lines.
- Fold in the big tab with the prefix along the dotted line under the word.
- 3. Cut along the horizontal dotted lines up to the fold under the prefix.
- 4. Paste the prefix tab ONLY into your notebook leaving the eight flaps free to fold up.
- 5. Write examples of words that contain the prefix on as many of the flaps as you can.
- Under each flap write the definition of the words you wrote OR write a sentence that shows you know the meaning of the word. (Your teacher will tell you which you are to write.)



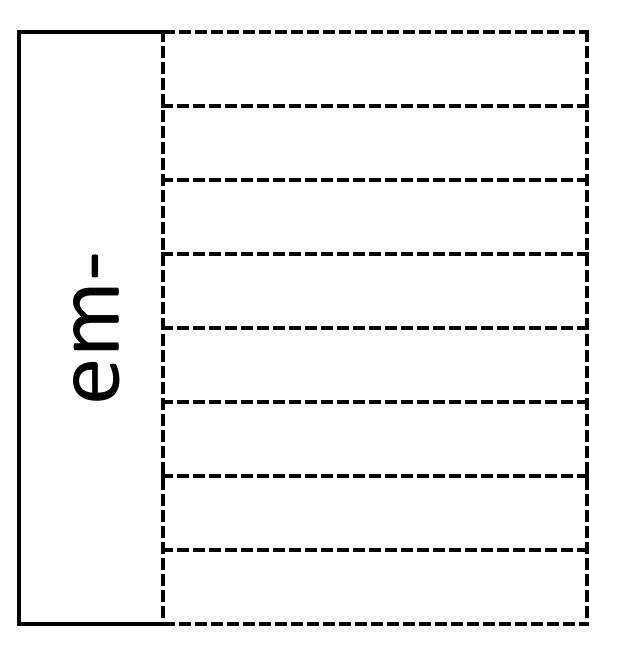
- 1. Cut out the box along the four outside lines.
- Fold in the big tab with the prefix along the dotted line under the word.
- 3. Cut along the horizontal dotted lines up to the fold under the prefix.
- 4. Paste the prefix tab ONLY into your notebook leaving the eight flaps free to fold up.
- Write examples of words that contain the prefix on as many of the flaps as you can.
- Under each flap write the definition of the words you wrote OR write a sentence that shows you know the meaning of the word. (Your teacher will tell you which you are to write.)



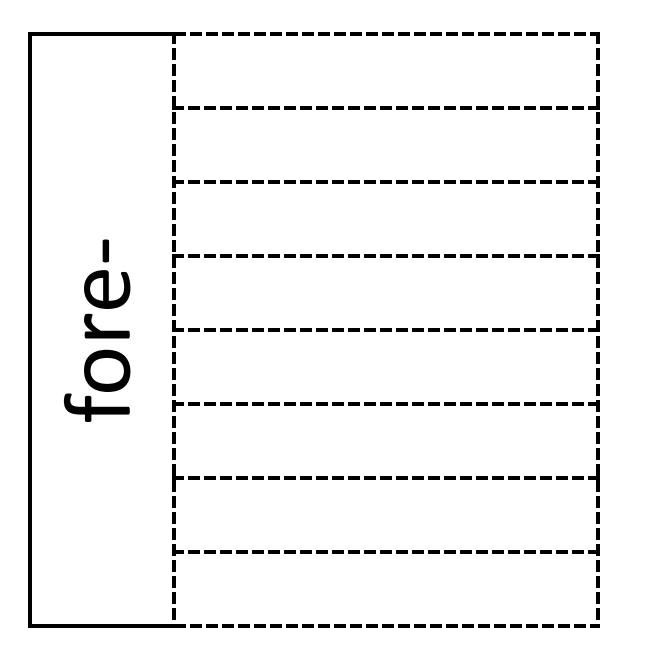
- 1. Cut out the box along the four outside lines.
- Fold in the big tab with the prefix along the dotted line under the word.
- 3. Cut along the horizontal dotted lines up to the fold under the prefix.
- 4. Paste the prefix tab ONLY into your notebook leaving the eight flaps free to fold up.
- 5. Write examples of words that contain the prefix on as many of the flaps as you can.
- Under each flap write the definition of the words you wrote OR write a sentence that shows you know the meaning of the word. (Your teacher will tell you which you are to write.)



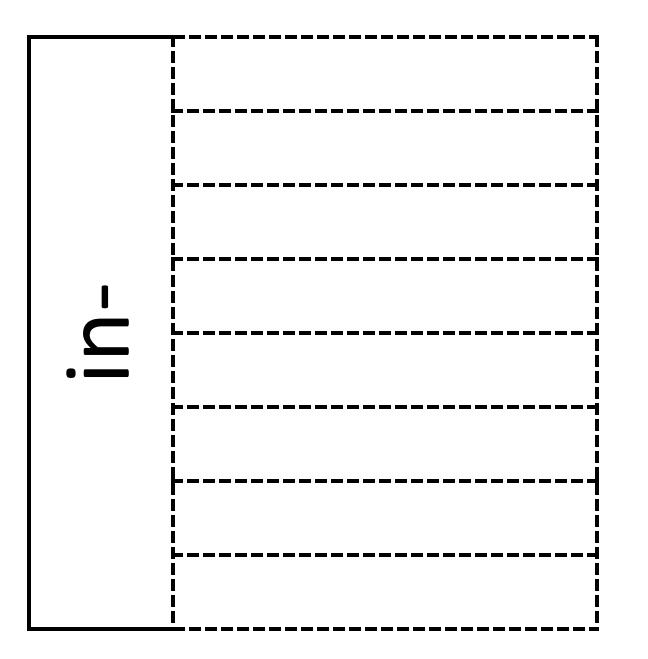
- 1. Cut out the box along the four outside lines.
- Fold in the big tab with the prefix along the dotted line under the word.
- 3. Cut along the horizontal dotted lines up to the fold under the prefix.
- 4. Paste the prefix tab ONLY into your notebook leaving the eight flaps free to fold up.
- Write examples of words that contain the prefix on as many of the flaps as you can.
- Under each flap write the definition of the words you wrote OR write a sentence that shows you know the meaning of the word. (Your teacher will tell you which you are to write.)



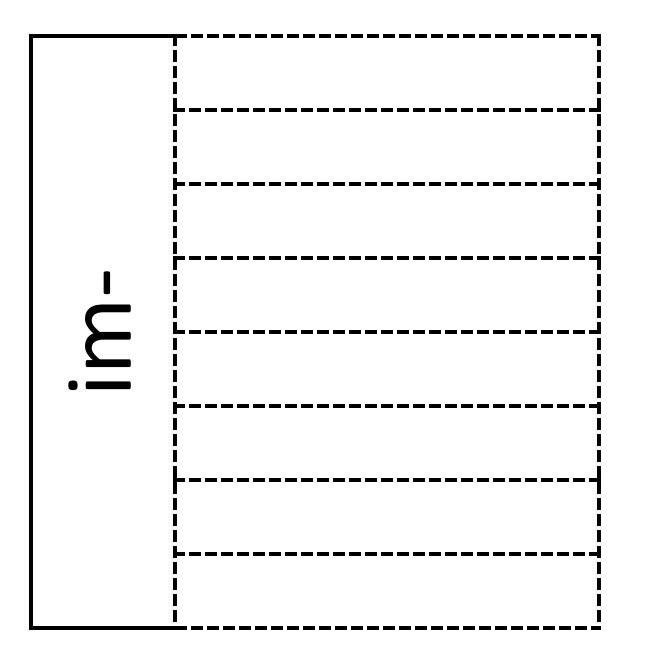
- 1. Cut out the box along the four outside lines.
- Fold in the big tab with the prefix along the dotted line under the word.
- 3. Cut along the horizontal dotted lines up to the fold under the prefix.
- 4. Paste the prefix tab ONLY into your notebook leaving the eight flaps free to fold up.
- Write examples of words that contain the prefix on as many of the flaps as you can.
- Under each flap write the definition of the words you wrote OR write a sentence that shows you know the meaning of the word. (Your teacher will tell you which you are to write.)



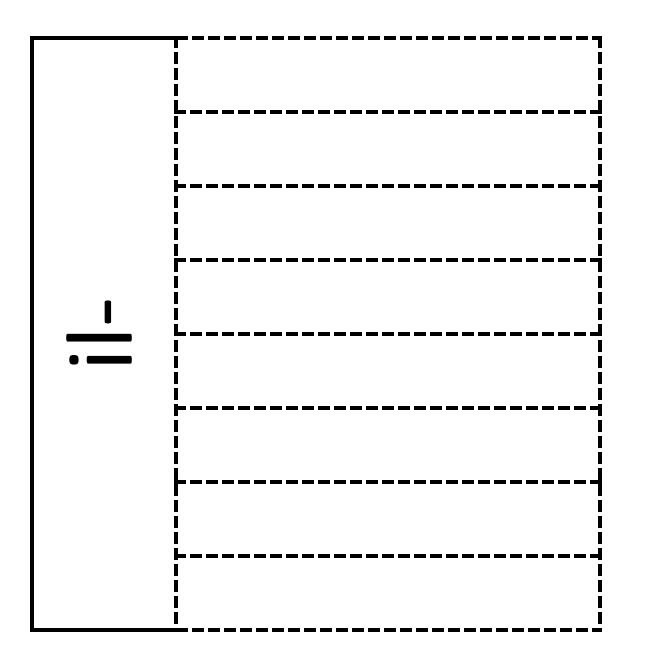
- 1. Cut out the box along the four outside lines.
- Fold in the big tab with the prefix along the dotted line under the word.
- Cut along the horizontal dotted lines up to the fold under the prefix.
- 4. Paste the prefix tab ONLY into your notebook leaving the eight flaps free to fold up.
- 5. Write examples of words that contain the prefix on as many of the flaps as you can.
- Under each flap write the definition of the words you wrote OR write a sentence that shows you know the meaning of the word. (Your teacher will tell you which you are to write.)



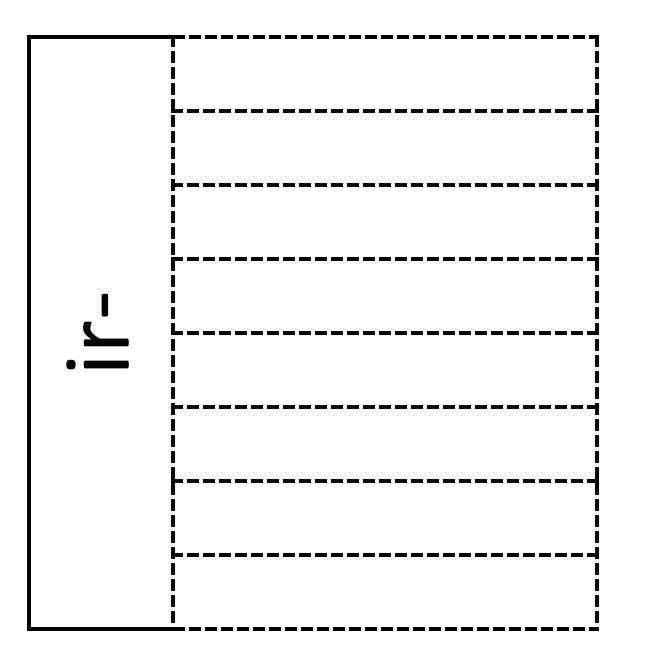
- 1. Cut out the box along the four outside lines.
- Fold in the big tab with the prefix along the dotted line under the word.
- 3. Cut along the horizontal dotted lines up to the fold under the prefix.
- 4. Paste the prefix tab ONLY into your notebook leaving the eight flaps free to fold up.
- 5. Write examples of words that contain the prefix on as many of the flaps as you can.
- Under each flap write the definition of the words you wrote OR write a sentence that shows you know the meaning of the word. (Your teacher will tell you which you are to write.)



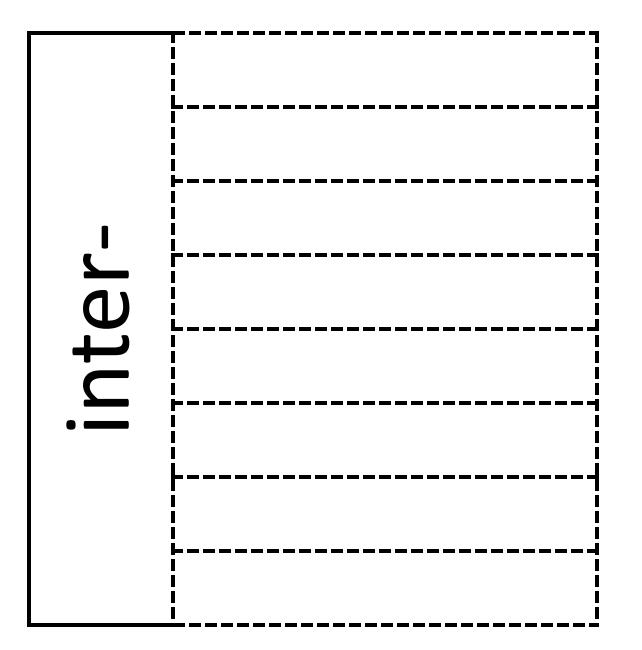
- 1. Cut out the box along the four outside lines.
- Fold in the big tab with the prefix along the dotted line under the word.
- 3. Cut along the horizontal dotted lines up to the fold under the prefix.
- 4. Paste the prefix tab ONLY into your notebook leaving the eight flaps free to fold up.
- Write examples of words that contain the prefix on as many of the flaps as you can.
- Under each flap write the definition of the words you wrote OR write a sentence that shows you know the meaning of the word. (Your teacher will tell you which you are to write.)



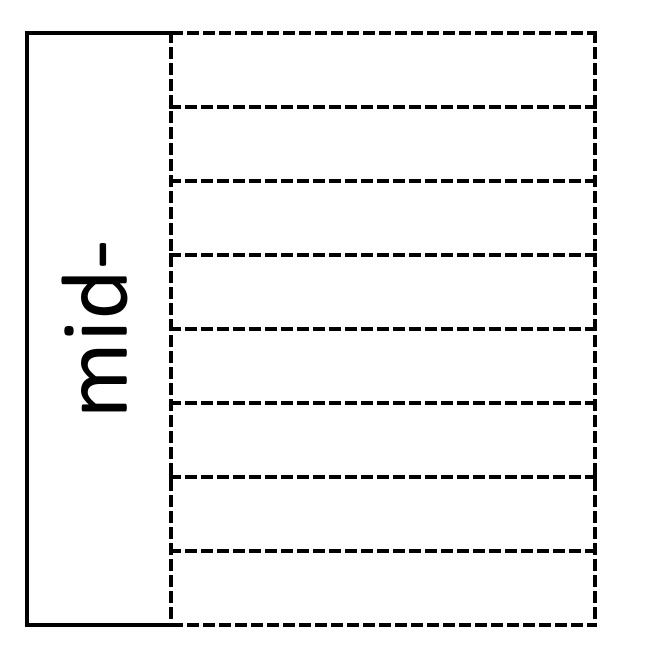
- 1. Cut out the box along the four outside lines.
- Fold in the big tab with the prefix along the dotted line under the word.
- 3. Cut along the horizontal dotted lines up to the fold under the prefix.
- 4. Paste the prefix tab ONLY into your notebook leaving the eight flaps free to fold up.
- 5. Write examples of words that contain the prefix on as many of the flaps as you can.
- Under each flap write the definition of the words you wrote OR write a sentence that shows you know the meaning of the word. (Your teacher will tell you which you are to write.)



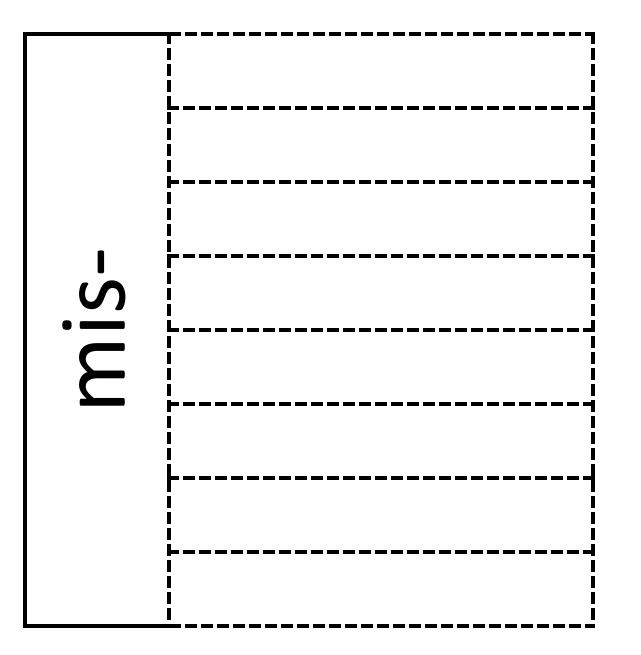
- 1. Cut out the box along the four outside lines.
- Fold in the big tab with the prefix along the dotted line under the word.
- 3. Cut along the horizontal dotted lines up to the fold under the prefix.
- 4. Paste the prefix tab ONLY into your notebook leaving the eight flaps free to fold up.
- Write examples of words that contain the prefix on as many of the flaps as you can.
- Under each flap write the definition of the words you wrote OR write a sentence that shows you know the meaning of the word. (Your teacher will tell you which you are to write.)



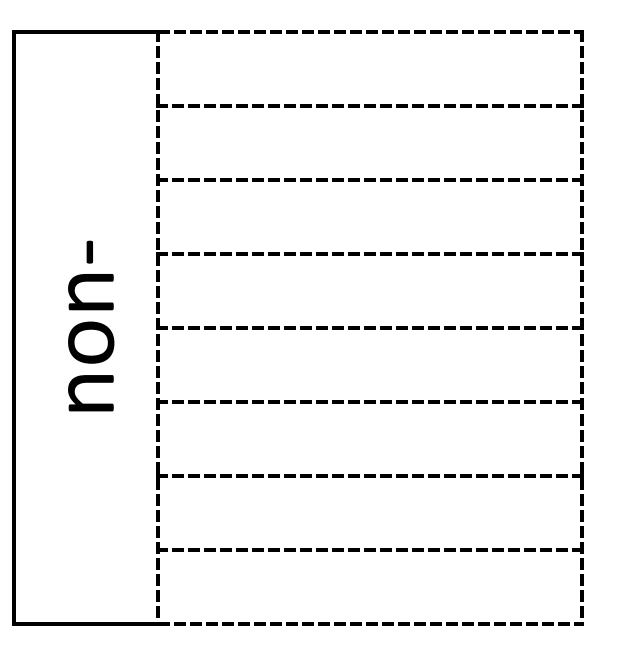
- 1. Cut out the box along the four outside lines.
- Fold in the big tab with the prefix along the dotted line under the word.
- 3. Cut along the horizontal dotted lines up to the fold under the prefix.
- 4. Paste the prefix tab ONLY into your notebook leaving the eight flaps free to fold up.
- Write examples of words that contain the prefix on as many of the flaps as you can.
- Under each flap write the definition of the words you wrote OR write a sentence that shows you know the meaning of the word. (Your teacher will tell you which you are to write.)



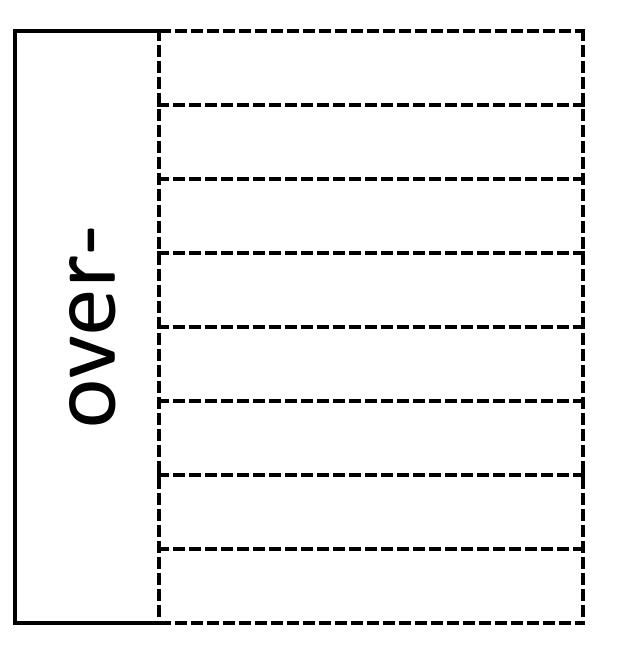
- 1. Cut out the box along the four outside lines.
- Fold in the big tab with the prefix along the dotted line under the word.
- 3. Cut along the horizontal dotted lines up to the fold under the prefix.
- 4. Paste the prefix tab ONLY into your notebook leaving the eight flaps free to fold up.
- Write examples of words that contain the prefix on as many of the flaps as you can.
- Under each flap write the definition of the words you wrote OR write a sentence that shows you know the meaning of the word. (Your teacher will tell you which you are to write.)



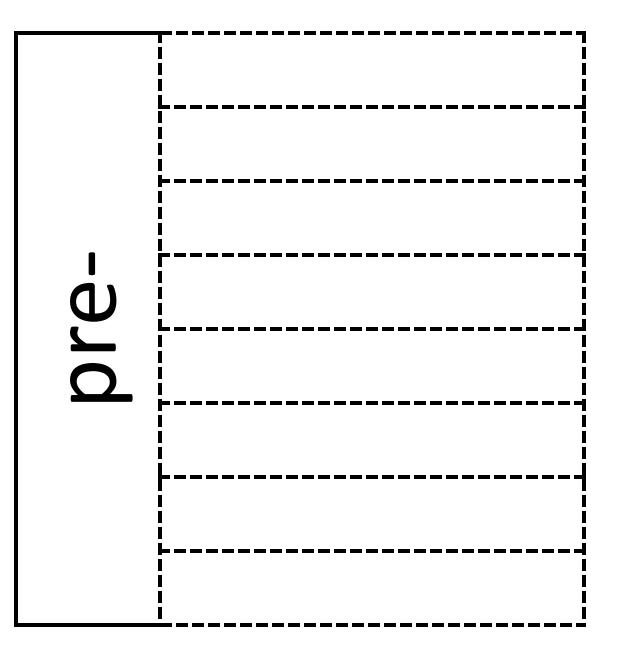
- 1. Cut out the box along the four outside lines.
- Fold in the big tab with the prefix along the dotted line under the word.
- 3. Cut along the horizontal dotted lines up to the fold under the prefix.
- Paste the prefix tab ONLY into your notebook leaving the eight flaps free to fold up.
- Write examples of words that contain the prefix on as many of the flaps as you can.
- Under each flap write the definition of the words you wrote OR write a sentence that shows you know the meaning of the word. (Your teacher will tell you which you are to write.)



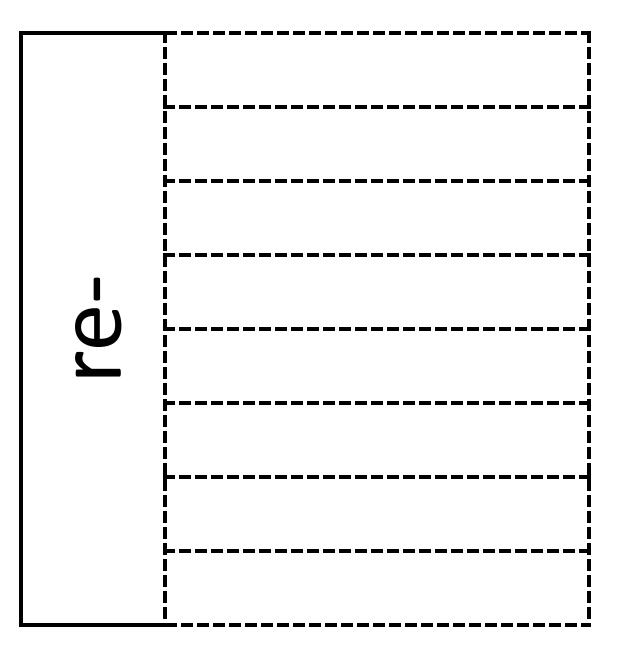
- 1. Cut out the box along the four outside lines.
- Fold in the big tab with the prefix along the dotted line under the word.
- 3. Cut along the horizontal dotted lines up to the fold under the prefix.
- 4. Paste the prefix tab ONLY into your notebook leaving the eight flaps free to fold up.
- Write examples of words that contain the prefix on as many of the flaps as you can.
- Under each flap write the definition of the words you wrote OR write a sentence that shows you know the meaning of the word. (Your teacher will tell you which you are to write.)



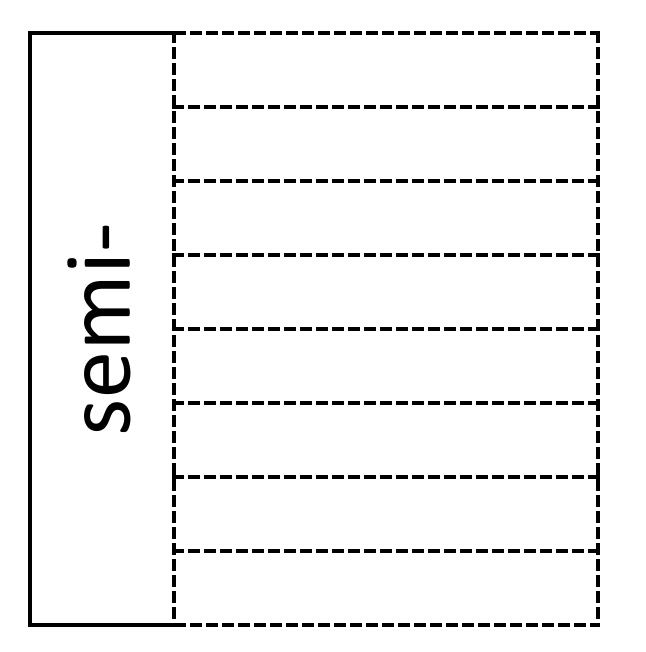
- 1. Cut out the box along the four outside lines.
- Fold in the big tab with the prefix along the dotted line under the word.
- 3. Cut along the horizontal dotted lines up to the fold under the prefix.
- 4. Paste the prefix tab ONLY into your notebook leaving the eight flaps free to fold up.
- Write examples of words that contain the prefix on as many of the flaps as you can.
- Under each flap write the definition of the words you wrote OR write a sentence that shows you know the meaning of the word. (Your teacher will tell you which you are to write.)



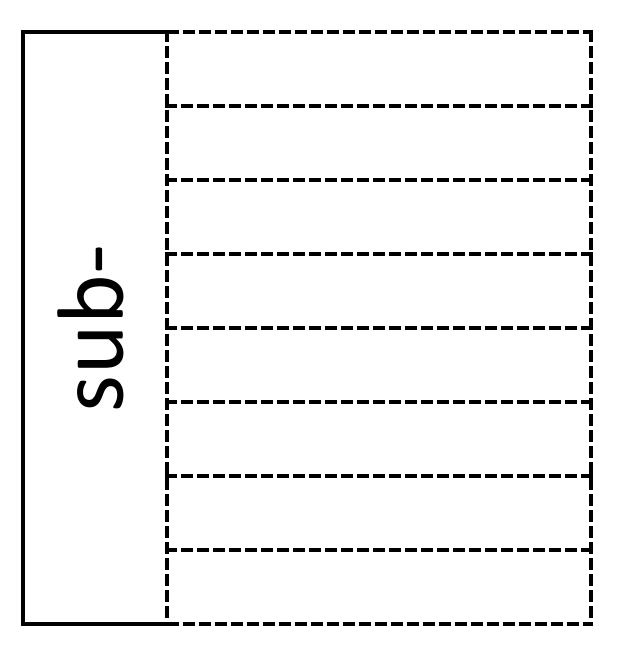
- 1. Cut out the box along the four outside lines.
- Fold in the big tab with the prefix along the dotted line under the word.
- 3. Cut along the horizontal dotted lines up to the fold under the prefix.
- 4. Paste the prefix tab ONLY into your notebook leaving the eight flaps free to fold up.
- Write examples of words that contain the prefix on as many of the flaps as you can.
- Under each flap write the definition of the words you wrote OR write a sentence that shows you know the meaning of the word. (Your teacher will tell you which you are to write.)



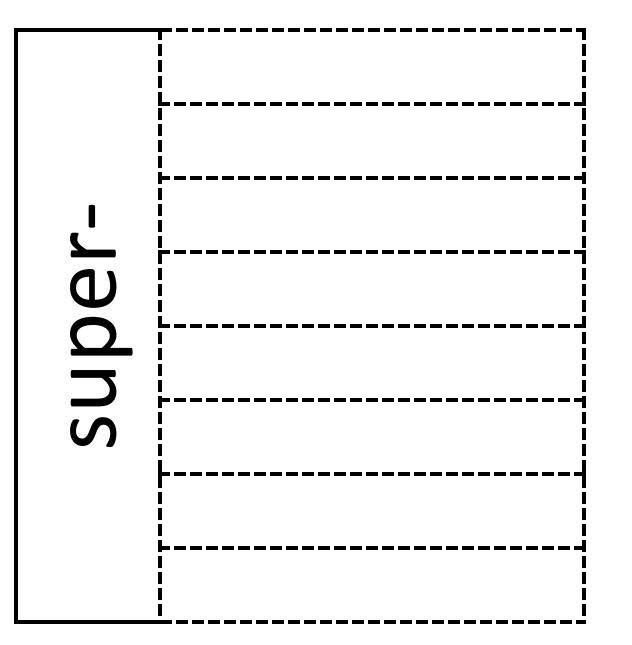
- 1. Cut out the box along the four outside lines.
- Fold in the big tab with the prefix along the dotted line under the word.
- 3. Cut along the horizontal dotted lines up to the fold under the prefix.
- 4. Paste the prefix tab ONLY into your notebook leaving the eight flaps free to fold up.
- 5. Write examples of words that contain the prefix on as many of the flaps as you can.
- Under each flap write the definition of the words you wrote OR write a sentence that shows you know the meaning of the word. (Your teacher will tell you which you are to write.)



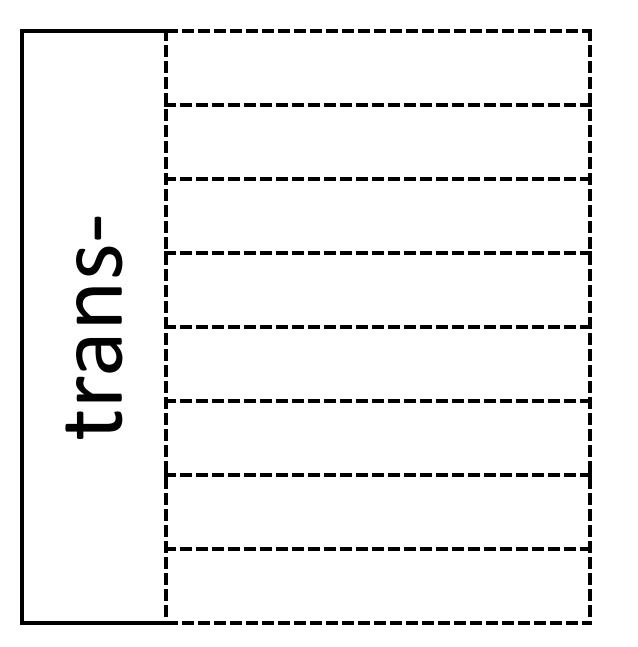
- 1. Cut out the box along the four outside lines.
- Fold in the big tab with the prefix along the dotted line under the word.
- 3. Cut along the horizontal dotted lines up to the fold under the prefix.
- 4. Paste the prefix tab ONLY into your notebook leaving the eight flaps free to fold up.
- Write examples of words that contain the prefix on as many of the flaps as you can.
- Under each flap write the definition of the words you wrote OR write a sentence that shows you know the meaning of the word. (Your teacher will tell you which you are to write.)



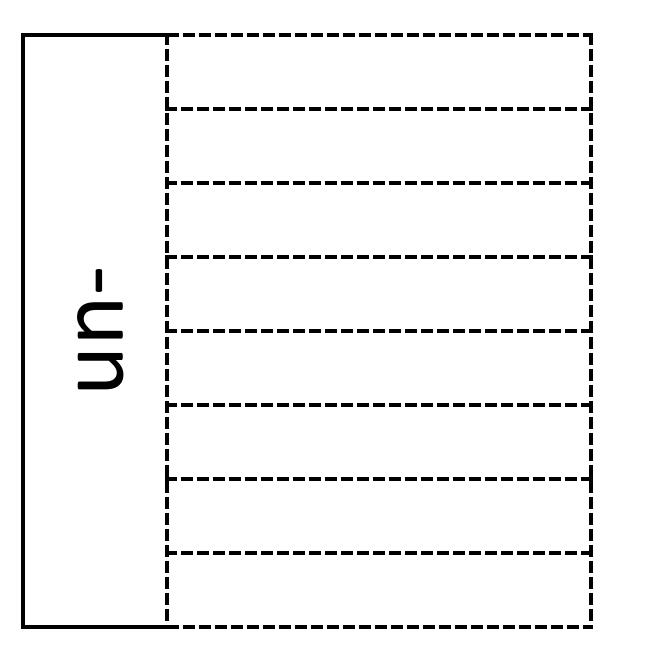
- 1. Cut out the box along the four outside lines.
- Fold in the big tab with the prefix along the dotted line under the word.
- 3. Cut along the horizontal dotted lines up to the fold under the prefix.
- 4. Paste the prefix tab ONLY into your notebook leaving the eight flaps free to fold up.
- 5. Write examples of words that contain the prefix on as many of the flaps as you can.
- Under each flap write the definition of the words you wrote OR write a sentence that shows you know the meaning of the word. (Your teacher will tell you which you are to write.)



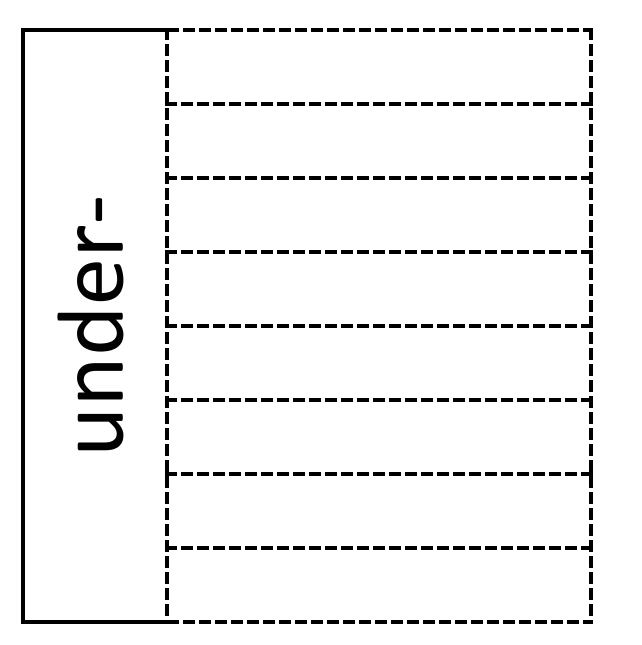
- 1. Cut out the box along the four outside lines.
- Fold in the big tab with the prefix along the dotted line under the word.
- 3. Cut along the horizontal dotted lines up to the fold under the prefix.
- 4. Paste the prefix tab ONLY into your notebook leaving the eight flaps free to fold up.
- 5. Write examples of words that contain the prefix on as many of the flaps as you can.
- Under each flap write the definition of the words you wrote OR write a sentence that shows you know the meaning of the word. (Your teacher will tell you which you are to write.)



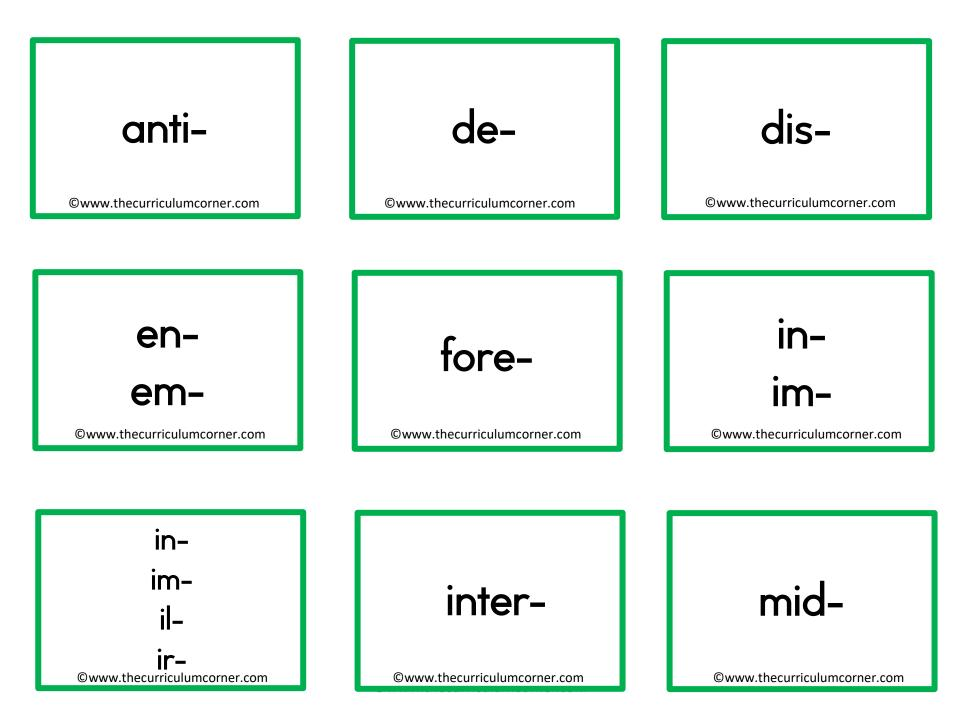
- 1. Cut out the box along the four outside lines.
- Fold in the big tab with the prefix along the dotted line under the word.
- 3. Cut along the horizontal dotted lines up to the fold under the prefix.
- 4. Paste the prefix tab ONLY into your notebook leaving the eight flaps free to fold up.
- 5. Write examples of words that contain the prefix on as many of the flaps as you can.
- Under each flap write the definition of the words you wrote OR write a sentence that shows you know the meaning of the word. (Your teacher will tell you which you are to write.)

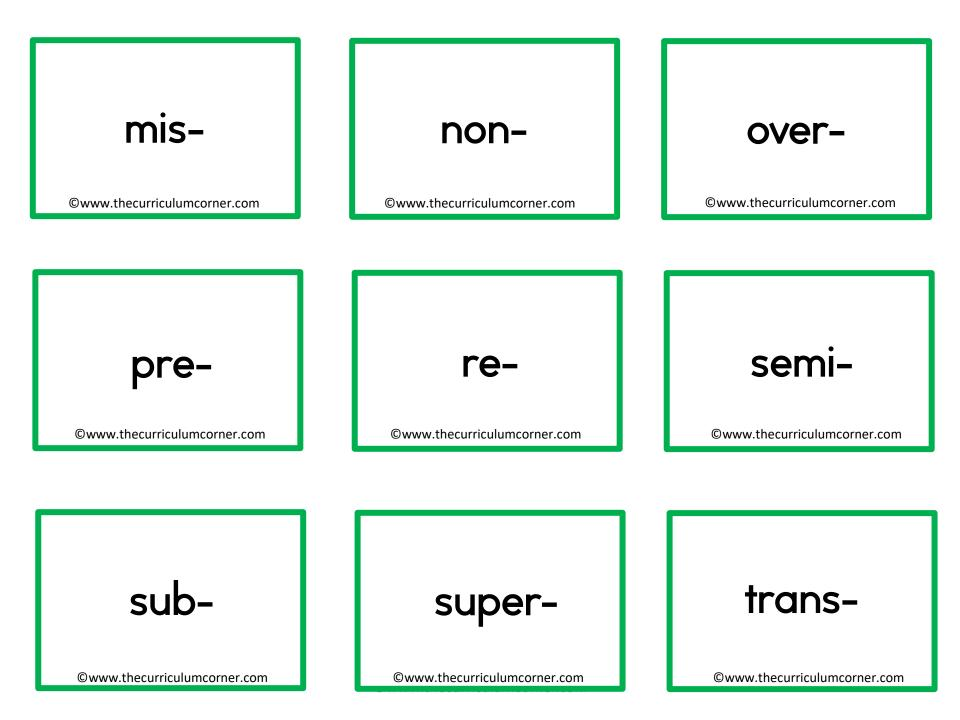



- 1. Cut out the box along the four outside lines.
- Fold in the big tab with the prefix along the dotted line under the word.
- 3. Cut along the horizontal dotted lines up to the fold under the prefix.
- 4. Paste the prefix tab ONLY into your notebook leaving the eight flaps free to fold up.
- 5. Write examples of words that contain the prefix on as many of the flaps as you can.
- Under each flap write the definition of the words you wrote OR write a sentence that shows you know the meaning of the word. (Your teacher will tell you which you are to write.)

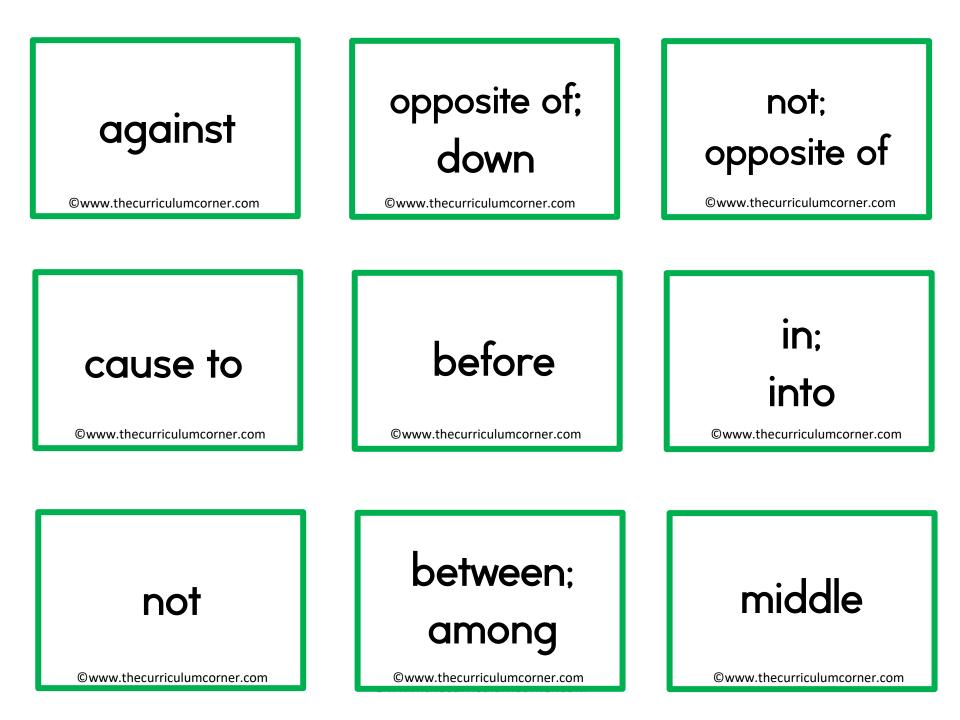


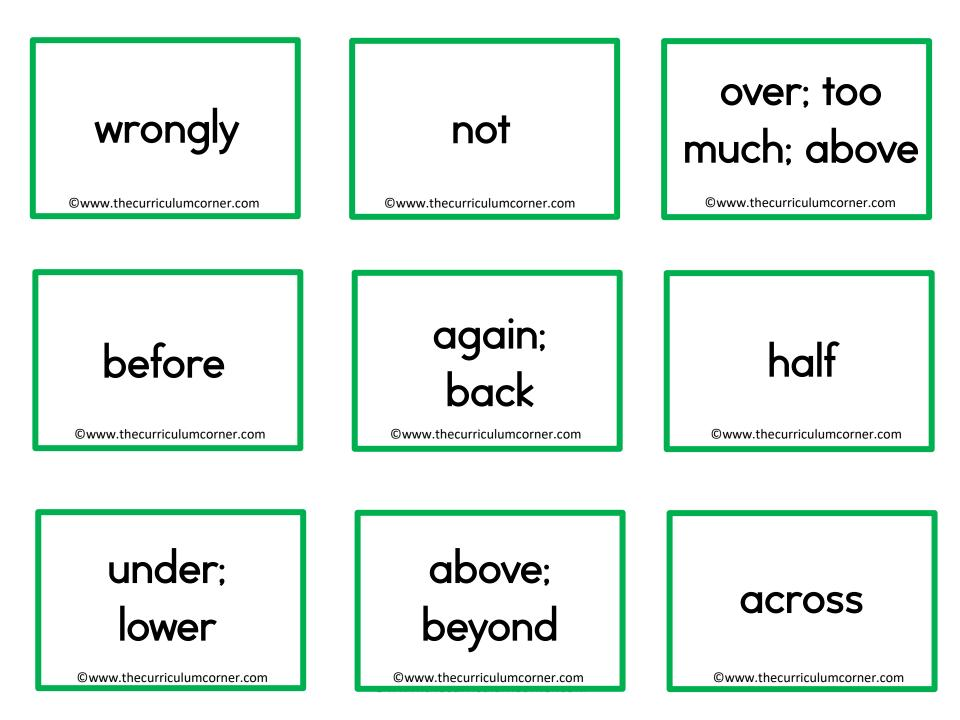
- 1. Cut out the box along the four outside lines.
- Fold in the big tab with the prefix along the dotted line under the word.
- 3. Cut along the horizontal dotted lines up to the fold under the prefix.
- 4. Paste the prefix tab ONLY into your notebook leaving the eight flaps free to fold up.
- 5. Write examples of words that contain the prefix on as many of the flaps as you can.
- Under each flap write the definition of the words you wrote OR write a sentence that shows you know the meaning of the word. (Your teacher will tell you which you are to write.)














Prefix Meanings


under-	un-	trans-	super-	sub-	semi-	re-	pre-	over-	non-	mis-	mid-	inter-	in- im- il- ir-	in- im-	fore-	en- em-	dis-	de-	anti-	PREFIX
too little; below	not	across	above; beyond	under; lower	half	again; back	before	over; too much; above	not	wrongly	middle	between; among	not	in; into	before	cause to	not; opposite of	opposite of; down	against	MEANING

Definition: *to have a different opinion; to not agree* 

Definition: *not having made a decision* 

Definition: to see, hear or show something before it is available to the public

Definition: *not having all the necessary or appropriate parts; not complete* 





Definition: *a watercraft capable of going underwater* 

Definition: *to treat badly, cruelly, unfairly or wrongly* 

Definition: to think about something again especially with the intent to make changes

Definition: *existing, occurring or carrying on between two or more nations* 

Definition: to be aware of, know or see something beforehand; to predict

Definition: *a half of a circle or its circumference* 

Definition: *not sufficiently fed or nourished* 

Definition: *to move or fall downward; to drop* 

Page 4

Definition: to cause someone or something to have more power

Definition: to take or cause delight, pleasure or joy in something

Definition: against the law; not legal

Definition: a medicine that is effective against viruses

Definition: grown too large or beyond the normal size of something

Definition: a large self-service store or market that sells foods or household goods

Definition: to fail to or not obey rules, a command or someone of authority

Definition: *not having or showing good manners; rude* 







Definition: to put something back in a previous place or position; to take the place of

Definition: *not able to be relied on; not known, definite or certain* 

Definition: *the middle of a stream or river* 

Definition: to take or carry people or goods from one place to another or across something by means of vehicle, aircraft or ship





# What's the Word? – ANSWER KEY

Page 1 – disagree, undecided, preview, incomplete

Page 2 – submarine, mistreat, rethink, international

Page 3 – preview, semicircle, underfed, descend

Page 4 – empower, enjoy, illegal, antiviral

Page 5 – overgrown, supermarket, disobey, impolite Page 6 – replace, uncertain, midstream, transport