

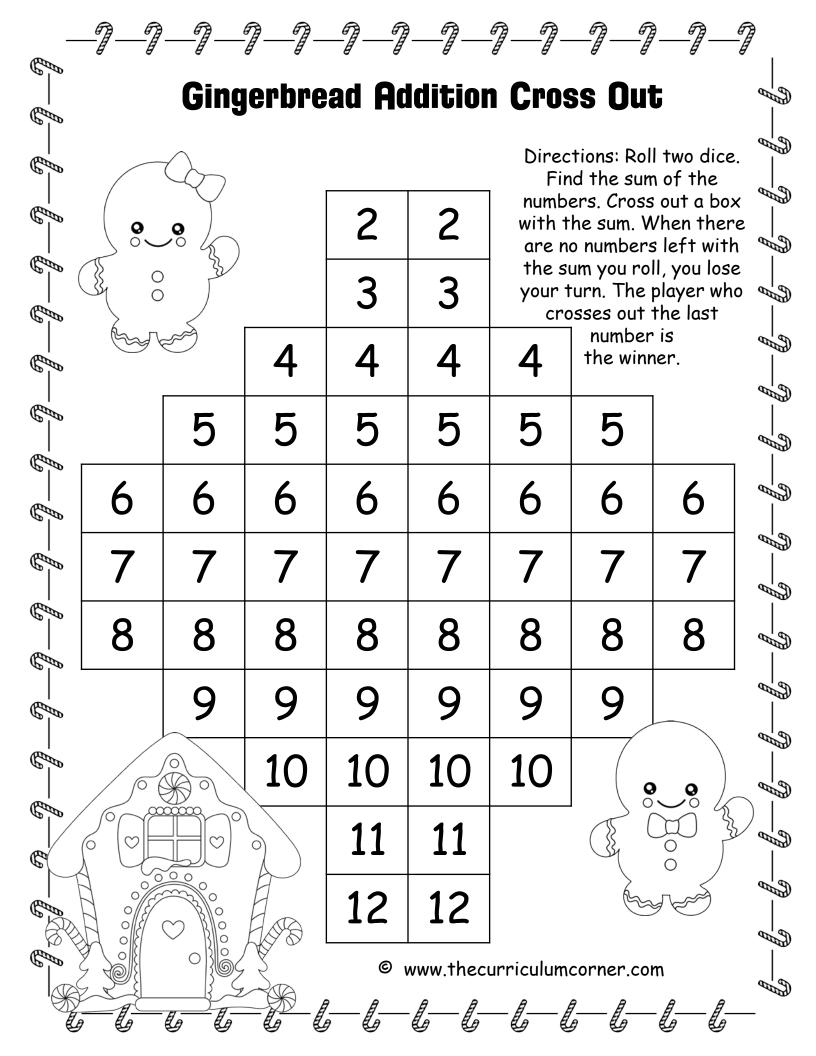

_			<u></u>			<u> </u>					
Candy Cane Addition Cross Out Directions: Roll two dice.											
				2	2	Find the sum of the numbers. Cross out a box with the sum. When there					
				2		are no numbers left with the sum you roll, you los your turn. The player wh crosses out the last			EB -		
				3	3						
	U	H	4	4	4	4	number the winn		- B -		
		5	5	5	5	5	5		<u> </u>		
	6	6	6	6	6	6	6	6			
G B				7	7	7					
	/		/	/	/	/	/				
	8	8	8	8	8	8	8	8	- 8		
		9	9	9	9	9	9				
	Δ	\sum	10	10	10	10	\land	1			
		Fh	L	11	11		' \	\smile			
		J.				(<	\langle			
		AP		12	12		\bigvee	\smile			
© www.thecurriculumcorner.com											





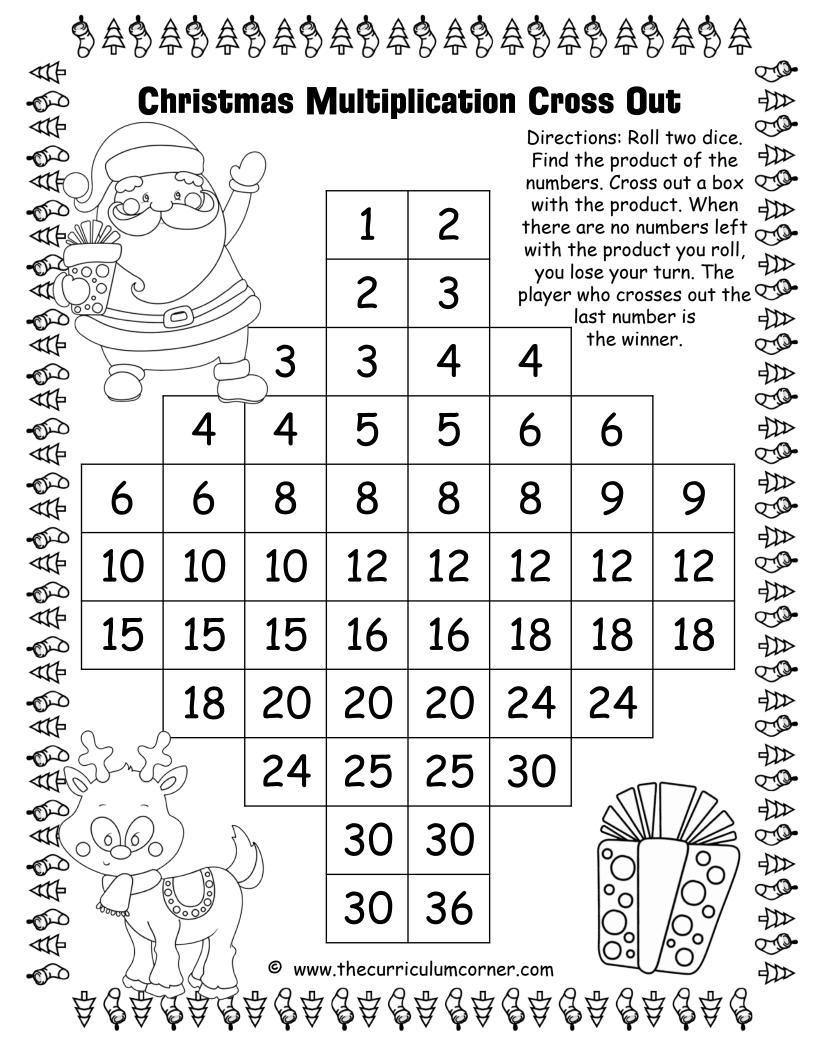
0 00 O CO-vØ-

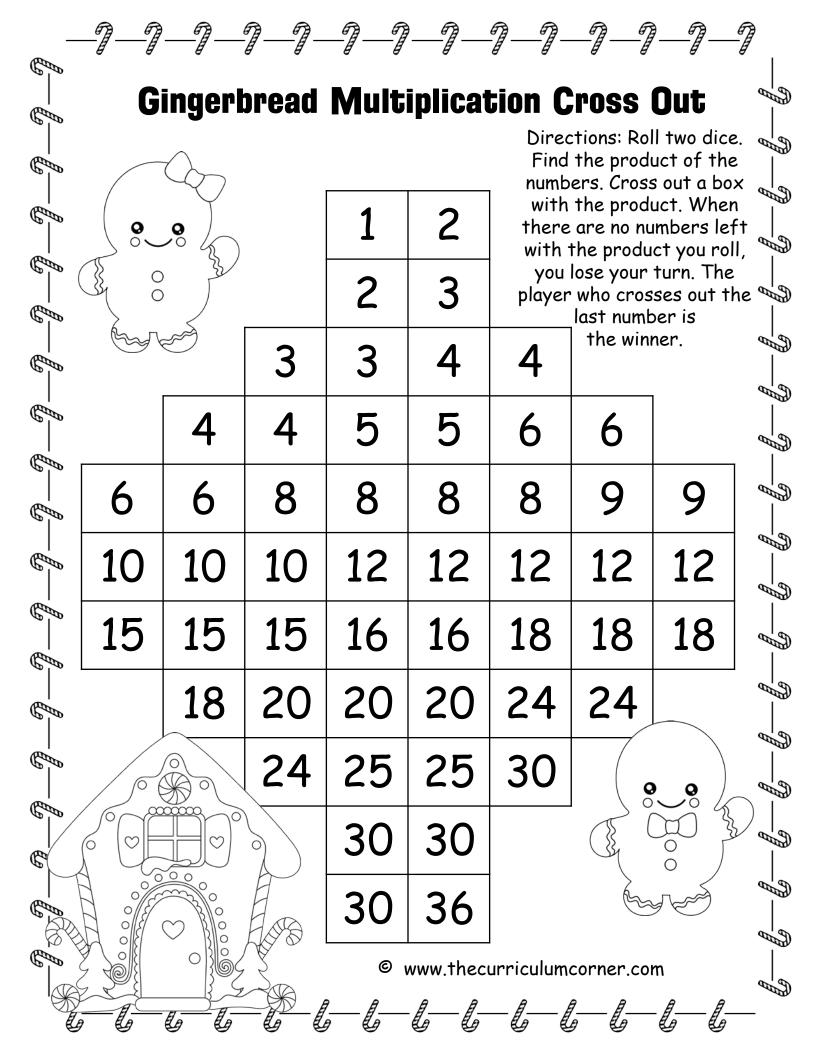




			7—7–			7—7-			
	— -					_		. .	đ
	Tha	inksgi	ving	Multi	plicat		POSS (ctions: Ro		0 A
		K	\mathcal{A}			Find	the prod bers. Cros	luct of th	e
	6¥		γ	1	2	with	the prod	luct. Whe	n
		7A)	2	3	with	the produ lose your	ict you ro	ll,
	Y	The second		6	5	player	who cros last num	ber is	ne
		Ð	3	3	4	4	the win	ner.	E E
		4	4	5	5	6	6		E E
	6	6	0	0	0	0	0	0	6
	6	6	8	8	8	8	9	9	
	10	10	10	12	12	12	12	12	B
	15	15	15	16	16	18	18	18	B
		18	20	20	20	24	24		ц Д
	\bigwedge	\rangle	24	25	25	30	~]	e e
	\square	1		20	20				8
		\mathcal{H}		30	30				B
		242		30	36		7/	\sim	Ð
	0	Ħ	© www	v.thecurri	culumcori	ner.com	V		Ð

Woodland Animals Multiplication Cross Out Directions: Roll two dice. Find the product of the numbers. Cross out a box with the product. When there are no numbers left with the product you roll, you lose your turn. The player who crosses out the last number is the winner. େ © www.thecurriculumcorner.com





-]]	7_7-]]	7_7		7—7—				
	Ginge	rbrea	d Bak i	ing M	ultipl	icatio	n Cro	ss Ou	it 🦷			
Directions: Roll two dice. Find the product of the												
C				1	2	with there	numbers. Cross out a box with the product. When there are no numbers left with the product you roll.					
- H					3	vou lose vour turn The						
	2					^	he -					
			3	3	4	4		1	E B			
		4	4	5	5	6	6		- B G			
- _ 	6	6	8	8	8	8	9	9				
<u> </u>	10	10	10	12	12	12	12	12				
	15	15	15	16	16	18	18	18				
C -		18	20	20	20	24	24					
	ð	B	24	25	25	30	م جرياع	\sim_{\sim}				
	Z,	S	\sum	30	30		E Contraction of the second se	°	{ (مر 			
<u>E</u>	\bigcirc			30	36		A SS	R. C.				
© www.thecurriculumcorner.com												
	9											