Ada Twist, Scientist

Written by Andrea Beaty

Created by:

The Curriculum Corner



Pick a page or pages to practice. Read the page over and over. Pay close attention to the punctuation.

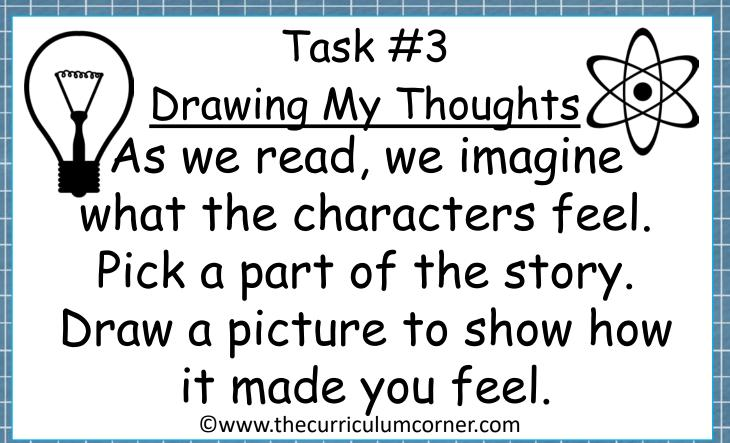
©www.thecurriculumcorner.com

Task # 2



Read with a Partner

Take turns reading pages in the book with your partner.




Task #4 <u>Rhyme Time</u>



The book is filled with rhyming words. Find as many rhyming pairs as you can as you read the book.

Task #5 <u>Reading Reactions</u> Pick a reading response page. Use your thoughts on the book to respond to the prompt.

©www.thecurriculumcorner.com




<u> Talk About It!</u>

Task #6



Sometimes readers like to talk about what they have read instead of writing about what they have read. Pick a friend who has read the book and talk about how it makes you feel.

Task #7 Scientists are...

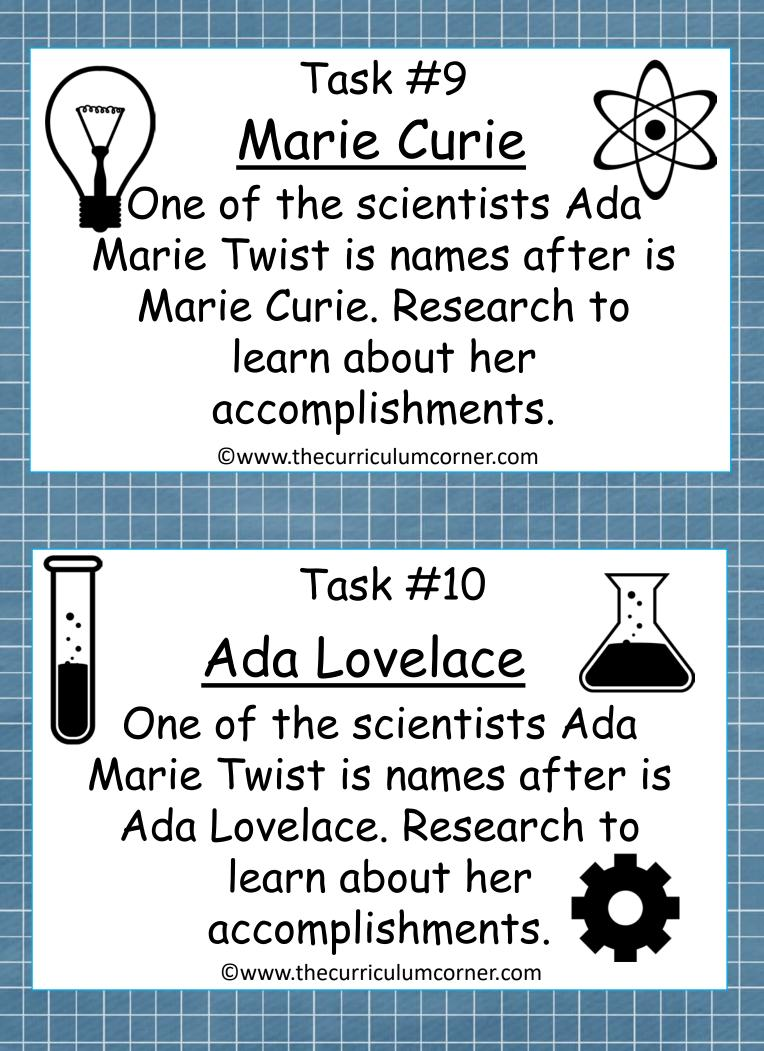


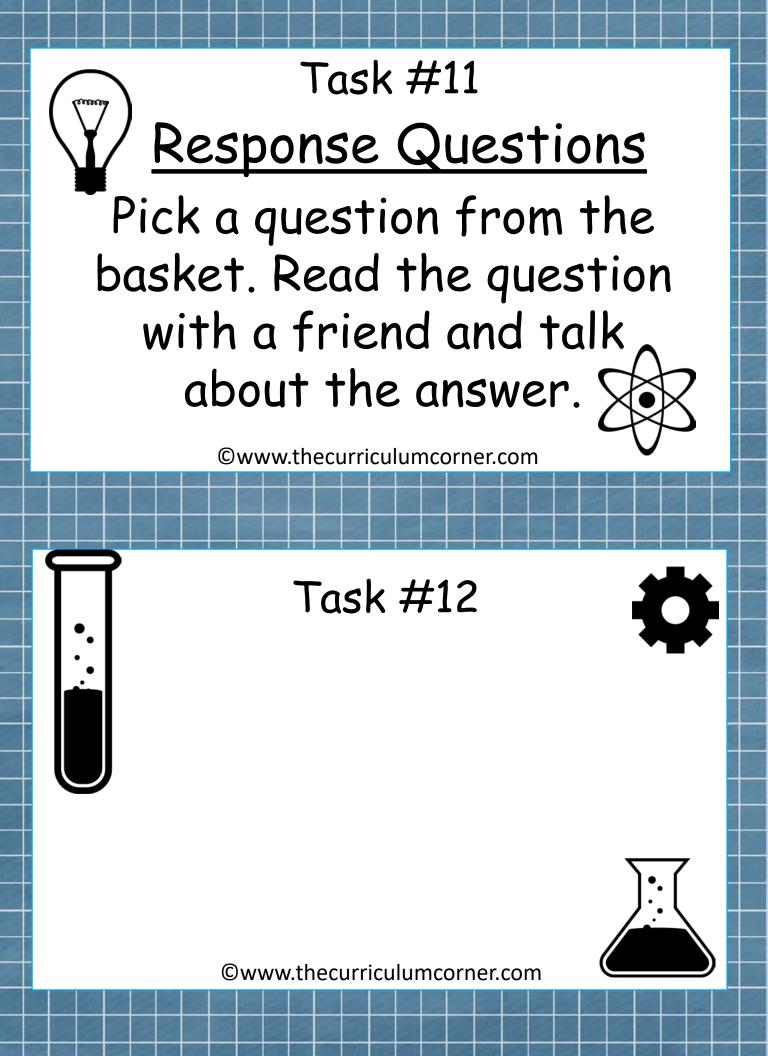
What are words you would use to describe scientists? Create a list.

©www.thecurriculumcorner.com

Task #8 Pictures Tell a Story

The illustrator, David Roberts, has included lots of tiny details in his pictures. Spend time looking at one page with a friend. What do you notice?



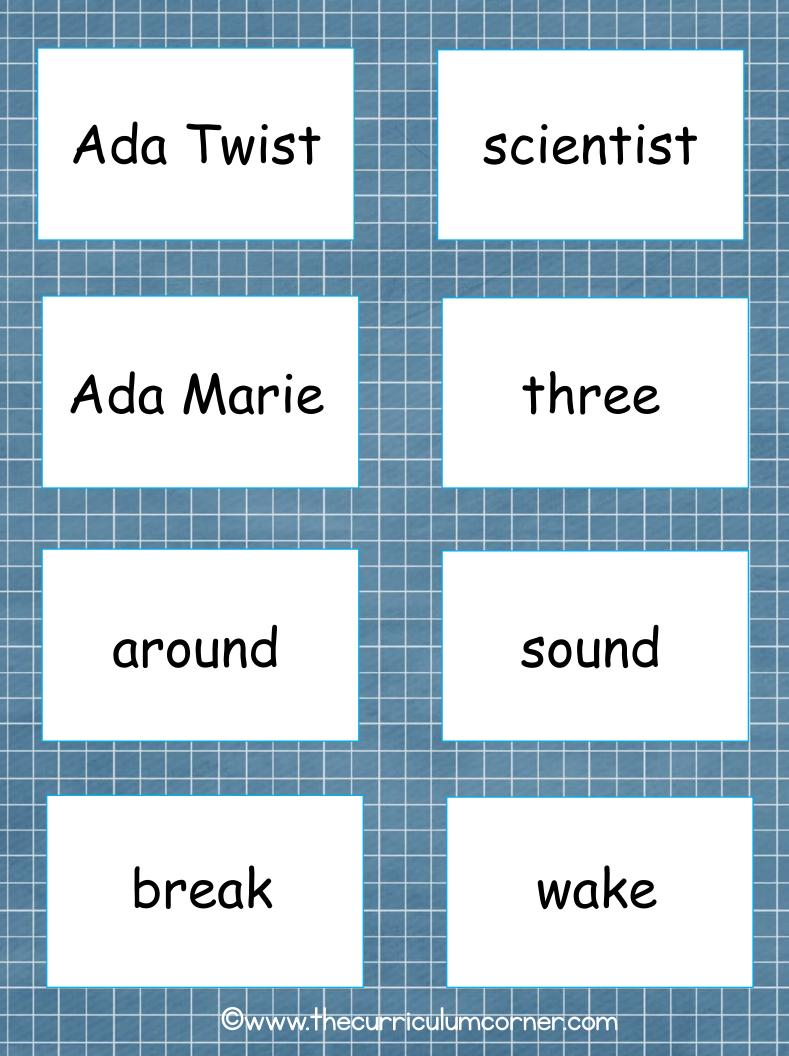


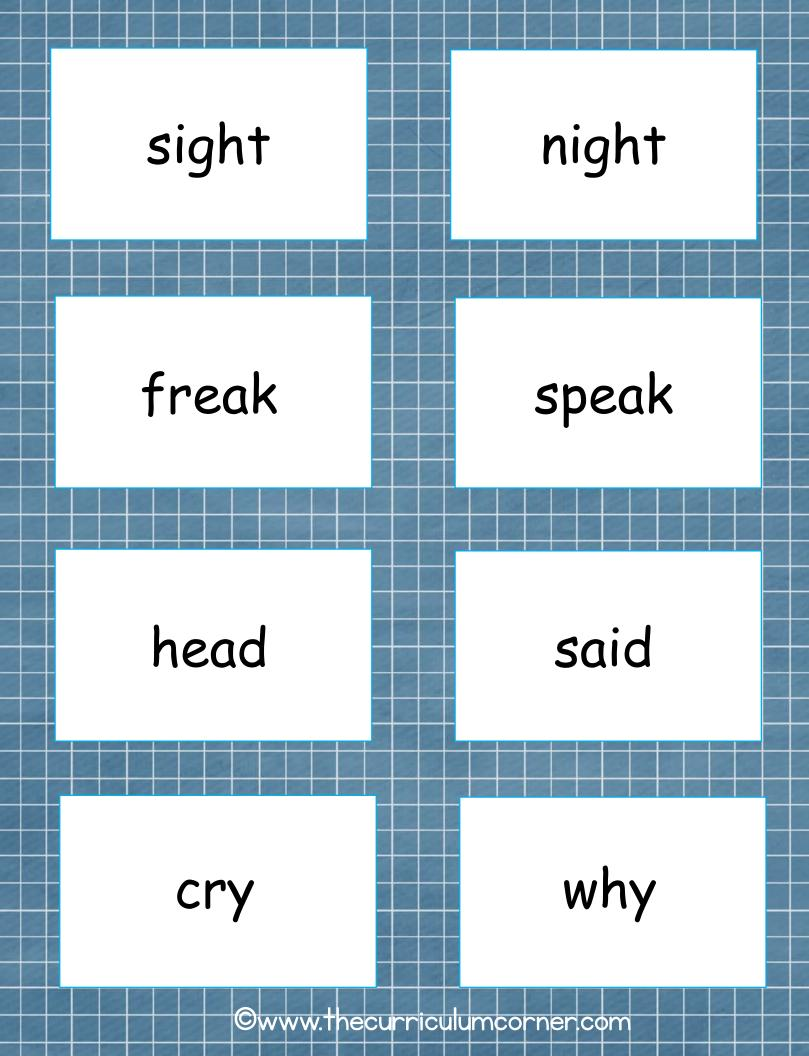
Make a self-to-text connection with an event in the book. Tell about the connection you can make.

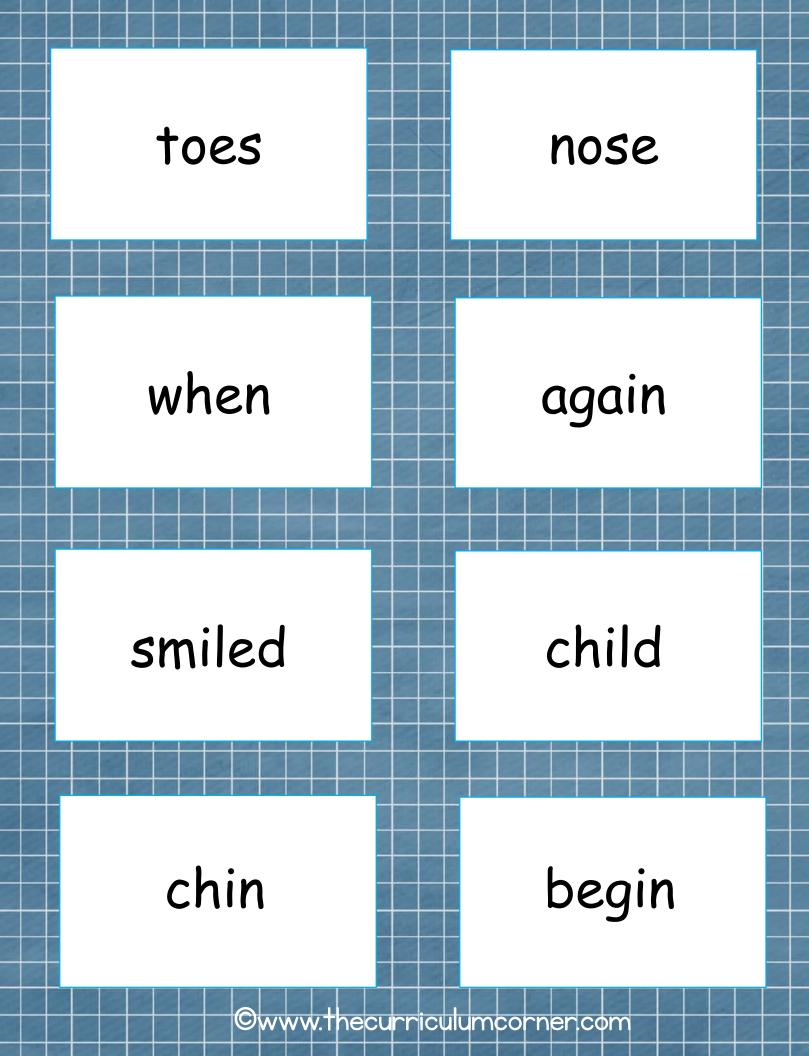
Tell about some ways that Ada was different from other children from the time she was born until she was three.

> Ada was a very curious child. Find specific examples from the book of when she was curious.

The author states that Ada had all of the qualities of a great scientist. What are some of the qualities a great scientist would have?





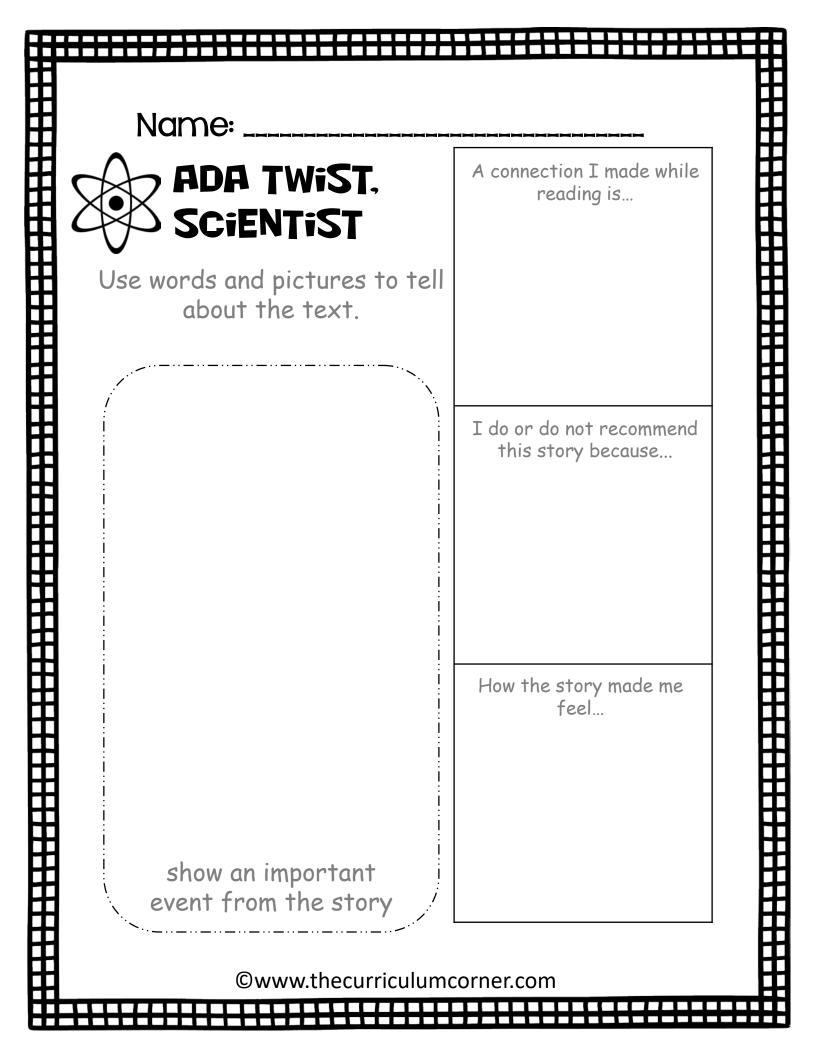




Ħ		
田		
田		
開	Name:	
H	Self-to-Text Connection	s 🗄
田		~
田	Directions: Share an event in the book. Share something that I	nappened to
	you that helped you make a connection. Use words and pi	
田		Ħ
峀	In the book: In my life:	
Ħ		
田		
田		
Ħ		
開		
田		
田		
Ħ		
開		
Ħ		
田		
Ħ		
	H	
Ħ		
Ħ	© thecurriculumcorner.com	Ħ
Ħ	H line line line line line line line line	Ħ
田		Ħ
Ш		

Connections	
a self-to-text or text-to-text connection happened in the book and the connection y	
Show your connection.	
© thecurriculumcorner.com	


#	Name:	
#		── ╳◉╳ᄖ
#	Ada's Question:	
#	What is the source of that terrible stinking	., * #
4	what is the source of that terrible stinking	
#	Ada's I st hypothesis Ada's 2 nd hy	pothesis
Ħ		
Ħ		
Ħ		
Н		
Ħ		
Ħ		
Ħ		
Ŧ		———
		
	Form your own hypothesis. What do you	
	think the source of the stinking is?	
H		
田		H
田		H
田		
坩		H
田	© thecurriculumcorner.com	H
벅		

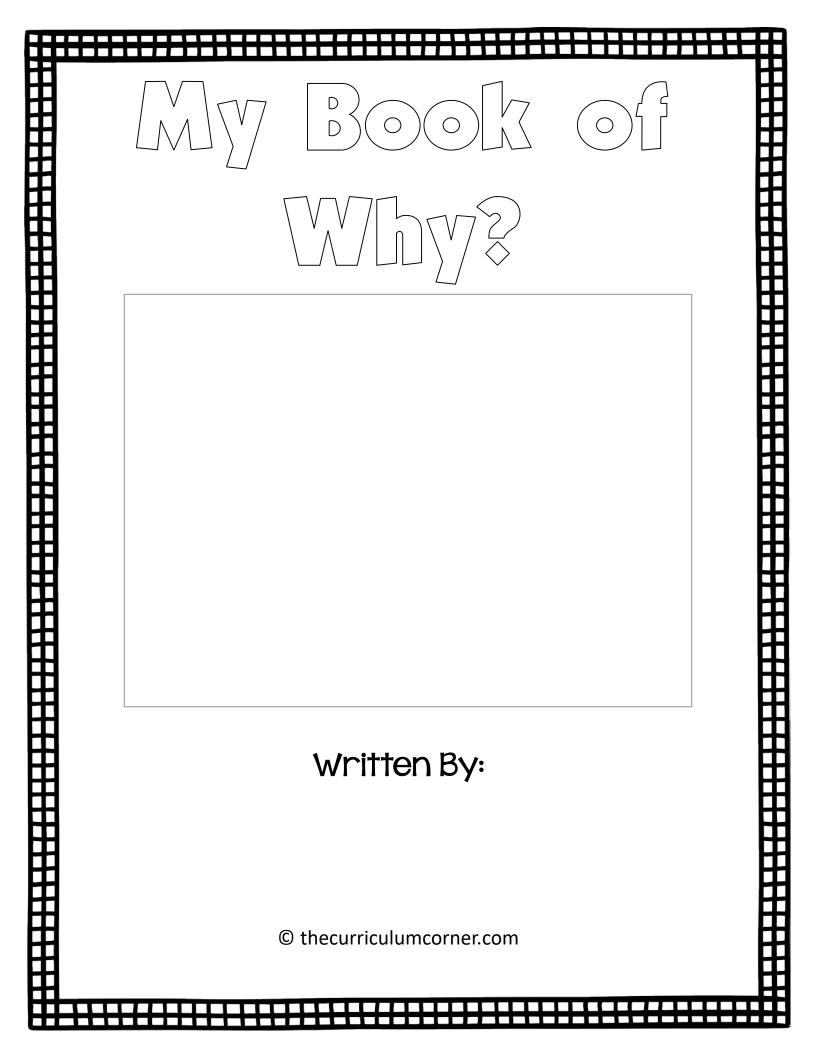


Ħ		Ð
Ħ		Ħ
	Name:	Ŧ
開	MARIE CURIE	Ħ
		Ŧ
田		H
벰		#
Ħ		Ŧ
田		Ŧ
田		Ŧ
田		
Ħ		
Ħ		+
벰		
Ħ		
田		
開		Ŧ
Ħ		
Ħ		
田		
Ħ		Ŧ
Ħ		
Ħ		Ħ
Ħ		Ŧ
田		ŧ
Ħ		Ŧ
Ŧ		

		₽
	Name:	Ŧ
田		#
벰	ADA LOVELACE	Ħ
田		Ŧ
田		Ŧ
田		
田		Ŧ
田		
Ħ		
Ħ		Ŧ
田		
田		
田		
田		
Ħ		
田		
田		Ħ
田		
田		Ħ
Ħ		
Ħ		Ħ
田		Ħ
Ħ	© thecurriculumcorner.com	
Ħ		

Name: 2	
	\wedge H
	▓͡ᢓᠮ
	▓∕♪⋢
Ħ	\vee #
H I	│
Π	H H
	H
	H
Щ	Ē
H I	Ħ
	Ħ
	
用	Ħ
Ħ	_ #
E	Ħ
H	H
	— H
	#
H	Ħ
	-
H	— Ħ
E	H
© thecurriculumcorner.com	Ħ
H I I I I I I I I I I I I I I I I I I I	Ħ





	┉╖
用	H
	目
	開
	⊞
	目
	Ħ
	Ħ
	畕
	Ħ
田	囲
用	Ħ
	Ħ
	Ħ
© thecurriculumcorner.com	Ħ