

Written by Andrea Beaty



Created by:

The Curriculum Corner

Task # 1 Read with Fluency

Pick a page or pages to practice. Read the page over and over. Pay close attention to the punctuation.

©www.thecurriculumcorner.com

Task # 2

Read with a Partner

Take turns reading pages in the book with your partner.

Drawing My Thoughts

As we read, we imagine what the characters feel. Pick a part of the story. Draw a picture to show how it made you feel.

Task #4 Rhyme Time

The book is filled with rhyming words. Find as many rhyming pairs as you can as you read the book.

Task #5 Reading Reactions

Pick a reading response page. Use your thoughts on the book to respond to the prompt.

©www.thecurriculumcorner.com



Task #6 Talk About It!

Sometimes readers like to talk about what they have read instead of writing about what they have read. Pick a friend who has read the book and talk about how it makes you feel.

Task #7 Scientists are...

What are words you \n\
would use to describe an
engineer? Create a list.

©www.thecurriculumcorner.com

Task #8 Pictures Tell a Story

The illustrator, David Roberts, has included lots of tiny details in his pictures. Spend time looking at one page with a friend. What do you notice?

, Task #9 <u>Inventors</u>



Research to find the names of women inventors. Make a list of the names you find along with what they have invented.

©www.thecurriculumcorner.com

Task #10 A Rosie the Riveter

Rosie the Riveter is not the name of a real person. It is the name given to a group of people who played an important part in the history of the United States. What can you learn about her?

Response Questions

Pick a question from the basket. Read the question with a friend and talk about the answer.

©www.thecurriculumcorner.com

Task #12





Make a self-to-text connection with an event in the book. Tell about the connection you can make.

Tell about some ways that Rosie was different from other children in her classroom.

Why did Rosie stop showing people her inventions. Talk with others about how you think she was feeling.

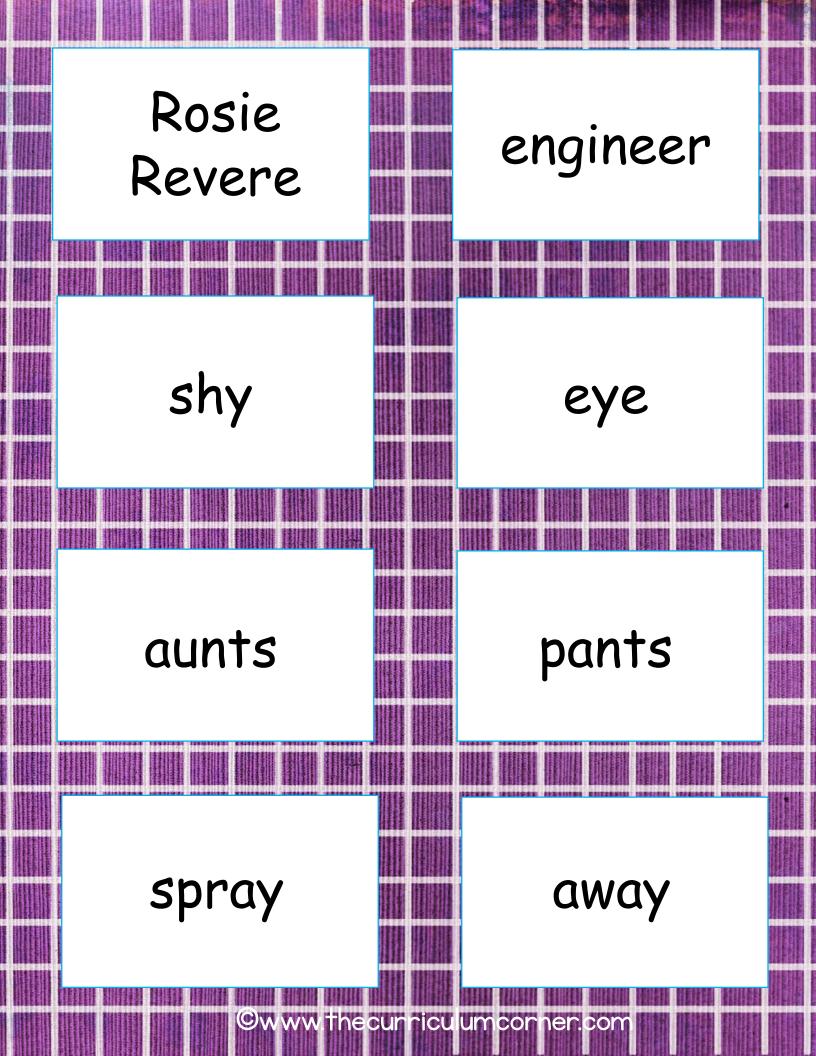
What does Rosie learn about failing by the end of the book? How has her thinking changed?

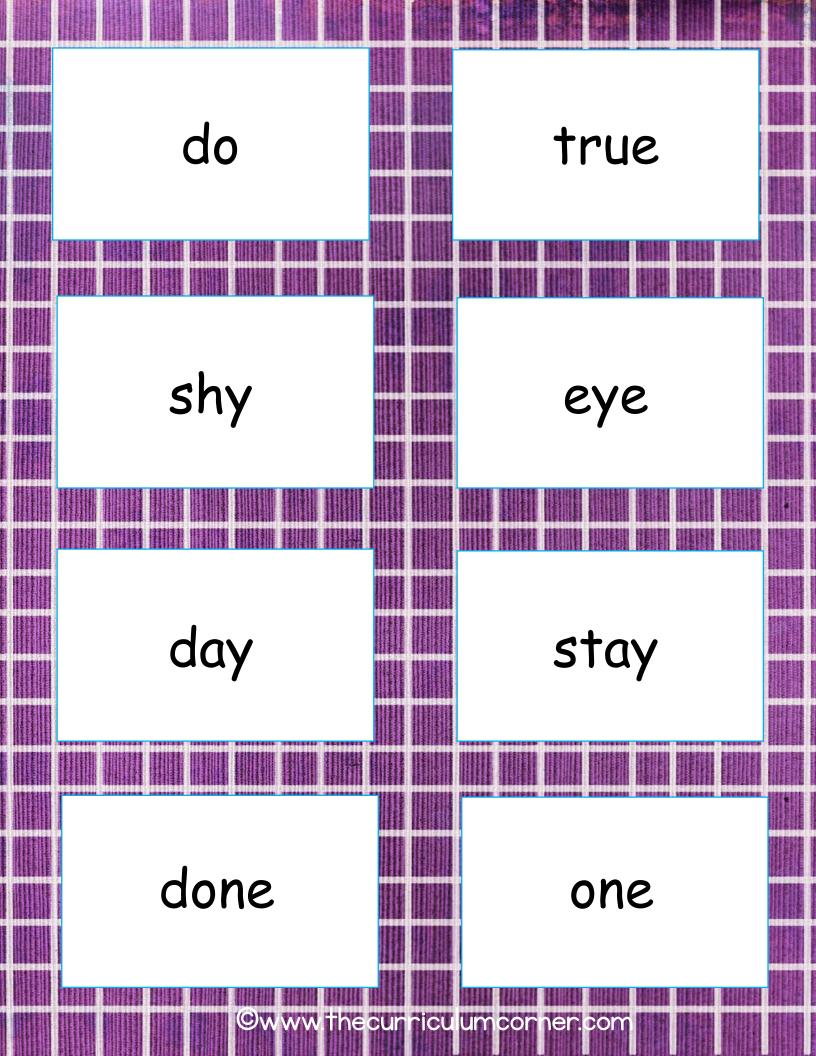
When Aunt Rose comes to visit, she shares the one dream she still has. Tell about this dream and how she feels about the chances of it coming true.

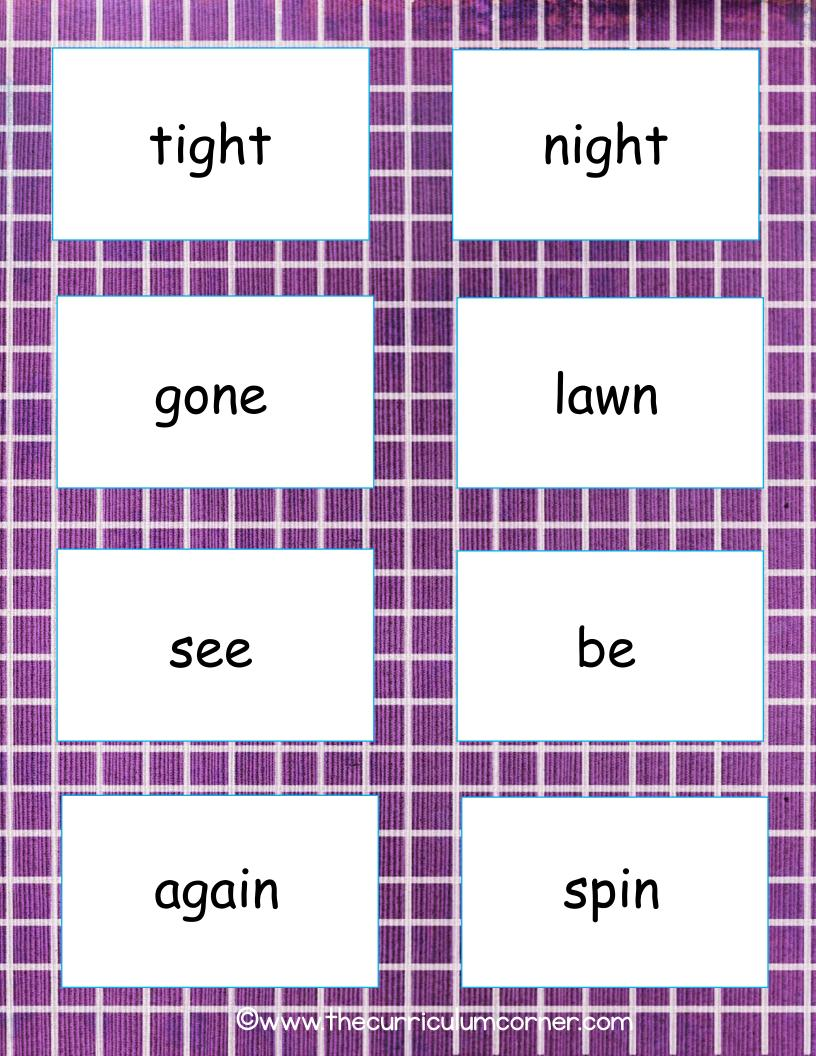
Why was Rosie unable to fall asleep after hearing about Aunt Rose's dream? Tell about how Rose is feeling and the thoughts she is having?

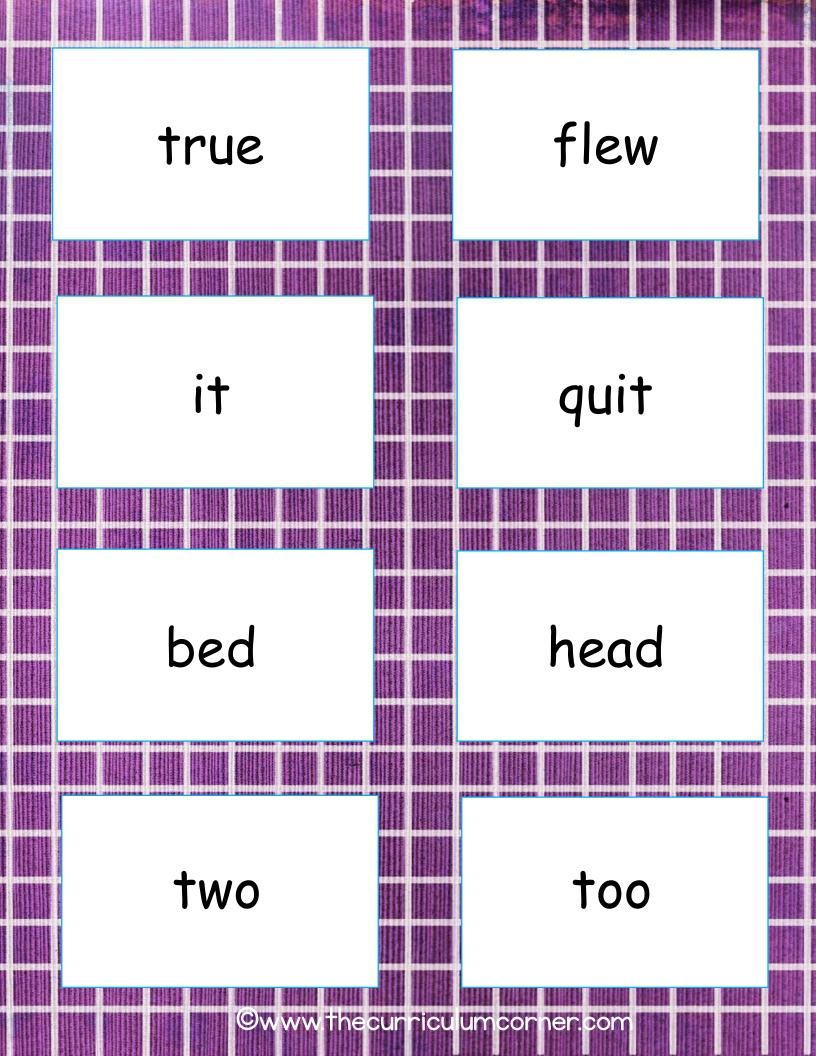
Give examples from the book that prove Rosie is a hard worker.

What can learn from Rosie?









Maria	\bigcirc	
Name:	$\langle \nabla \nabla \rangle$	

Self-to-Text Connections

Directions: Share an event in the book. Share something that happened to you that helped you make a connection. Use words and pictures.

In the book:

In my life:



Name:
Connections
Directions: Make a self-to-text or text-to-text connection with the book. Share what happened in the book and the connection you made
Show your connection.
© thecurriculumcorner.com

FOCUS ON FEELINGS Rosie feels many things as her story is told. Pick four emotions Rosie experiences. Share the feeling and why she is feeling that way.			
Rosie is feeling:	Rosie is feeling:		
She is feeling this way because:	She is feeling this way because		
Rosie is feeling:	Rosie is feeling:		
She is feeling this way because:	She is feeling this way because		

Name:					, —, —,
	Focus	on	Chara	cter	Traits

We learn a great deal about Rosie's character in this story. We learn more than simply what she looks like. We learn about the type of person she is inside. Share two character traits that describe her. Give support for your answers from the book.

Character trait:	Character trait:
I believe this because:	I believe this because:





Focus on	Character Traits
she looks like. We learn about the typ	aracter in this story. We learn more than simply we of person she is inside. Share four character traisupport for your answers from the book.
Character trait:	Character trait:
I believe this because:	I believe this because:
Character trait:	Character trait:
l believe this because:	I believe this because:

Name:		
Rosie's	Failures:	7~
At first, Rosie wants to quit when successful. Use words and pictur		
Rosie's Ist Failure:	Rosie's 2 nd Failure:	
What does Aunt Rose hel	p Rosie learn about failing?	

Name:



ROSIE REVERE, ENGINEER

Use words and pictures to tell about the text.

A connection I made while reading is...

I do or do not recommend this story because...

How the story made me feel...

show an important event from the story



Name:			
		THE RIVETER	
 			
	() thecurri	culumcorner.com	
4	e triccurri	Carameonici.com	


Name:		
	© thecurriculumcorner.com	

	<u>X</u>
Name:	5



My Book of Inventions

Written By:



Task # 1 Read with Fluency

Pick a page or pages to practice. Read the page over and over. Pay close attention to the punctuation.

©www.thecurriculumcorner.com



Read with a Partner

Take turns reading pages in the book with your partner.

Drawing My Thoughts

As we read, we imagine what the characters feel.

Pick a part of the story.

Draw a picture to show how it made you feel.

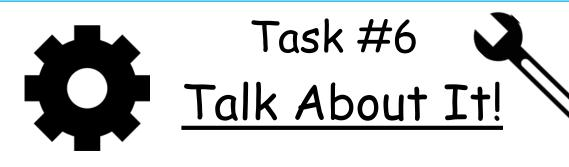
Task #4 Rhyme Time

The book is filled with rhyming words. Find as many rhyming pairs as you can as you read the book.

Task #5 Reading Reactions

Pick a reading response page. Use your thoughts on the book to respond to the prompt.

©www.thecurriculumcorner.com



Sometimes readers like to talk about what they have read instead of writing about what they have read. Pick a friend who has read the book and talk about how it makes you feel.

Task #7 Scientists are...

What are words you would use to describe an engineer? Create a list.

©www.thecurriculumcorner.com

Task #8

Pictures Tell a Story

The illustrator, David Roberts, has included lots of tiny details in his pictures. Spend time looking at one page with a friend. What do you notice?

, Task #9 **Inventors**



Research to find the names of women inventors. Make a list of the names you find along with what they have invented.

©www.thecurriculumcorner.com

Task #10 Rosie the Riveter

Rosie the Riveter is not the name of a real person. It is the name given to a group of people who played an important part in the history of the United States. What can you learn about her?

Task #11 Response Questions

Pick a question from the basket. Read the question with a friend and talk about the answer.

©www.thecurriculumcorner.com

Task #12





Make a self-to-text connection with an event in the book. Tell about the connection you can make.

Tell about some ways that Rosie was different from other children in her classroom.

Why did Rosie stop showing people her inventions. Talk with others about how you think she was feeling.

What does Rosie learn about failing by the end of the book? How has her thinking changed?

When Aunt Rose comes to visit, she shares the one dream she still has. Tell about this dream and how she feels about the chances of it coming true.

Why was Rosie unable to fall asleep after hearing about Aunt Rose's dream? Tell about how Rose is feeling and the thoughts she is having?

Give examples from the book that prove Rosie is a hard worker.

What can learn from Rosie?

Rosie Revere

engineer

shy

eye

aunts

pants

spray

away

do true shy eye day stay done one

tight

night

gone

lawn

see

be

again

spin

flew true it quit head bed two too