

A Book Study from

The Curriculum Corner



Task # 1 Read with Fluency

Pick a page or pages to practice. Read the page over and over. Pay close attention to the punctuation.

©www.thecurriculumcorner.com

Task # 2

Read with a Partner

Take turns reading pages in the book with your partner.

Task #3 Drawing My Thoughts

As we read, we imagine the words. Pick a part of the story. Draw a picture to show what you pictured in your head.

©www.thecurriculumcorner.com

Task #4 Cherokee Words

Many Cherokee words are shared. Practice reading these words with each other.

Task #5 Reading Reactions

Pick a reading response question. Use your thoughts on the book to respond to the prompt.

©www.thecurriculumcorner.com



Task #6 Talk About It!

Sometimes readers like to talk about what they have read instead of writing about what they have read. Pick a friend who has read the book and talk about how it makes you feel.



What are words you would use to describe the Cherokee people?

Create a list.



©www.thecurriculumcorner.com

Task #8

Pictures Tell a Story

The illustrator, Frane Lessac, helps us learn more about the Cherokee. Spend time looking at the pictures with a friend. What do you notice?

Task #9 Learning More

The author helps us learn more about the Cherokee through the definitions at the back of the book. Talk with a friend about something your found interesting.

©www.thecurriculumcorner.com

Task #10 Cherokee Syllabary

Read about the Cherokee
Syllabary. What is it? Why
is it special to The
Cherokee?

scent

© www.thecurriculumcorner.com

preserve

© www.thecurriculumcorner.com

quarrels

© www.thecurriculumcorner.com

ancestors

© www.thecurriculumcorner.com

reveals

© www.thecurriculumcorner.com

blankets

© www.thecurriculumcorner.com

elders

© www.thecurriculumcorner.com

emerging

© www.thecurriculumcorner.com

Strong Words

smell

© www.thecurriculumcorner.com

save

© www.thecurriculumcorner.com

disagreements

© www.thecurriculumcorner.com

relatives

© www.thecurriculumcorner.com

shows

© www.thecurriculumcorner.com

covers

© www.thecurriculumcorner.com

older family members

coming

© www.thecurriculumcorner.com

Strong Words

1.

Talk about the meaning of otsaliheliga.

© www.thecurriculumcorner.com

2.

How is the Great New Moon Ceremony like Thanksgiving?

© www.thecurriculumcorner.com

3.

Talk about how the Trail of Tears makes you feel.

© www.thecurriculumcorner.com

4.

Why do you think Cherokee children make corn husk dolls?

Why do you think making clay pots was an important thing for the Cherokee people to be able to do many years ago?

© www.thecurriculumcorner.com

6.

Talk about how the Cherokee people get their food from the land.

© www.thecurriculumcorner.com

7.

Talk about games Cherokee children play.

© www.thecurriculumcorner.com

8.

How does this book talk about ways the Cherokee people are working to preserve their way of life?

Find your favorite spot in the book.

© www.thecurriculumcorner.com

Find your favorite picture.

© www.thecurriculumcorner.com

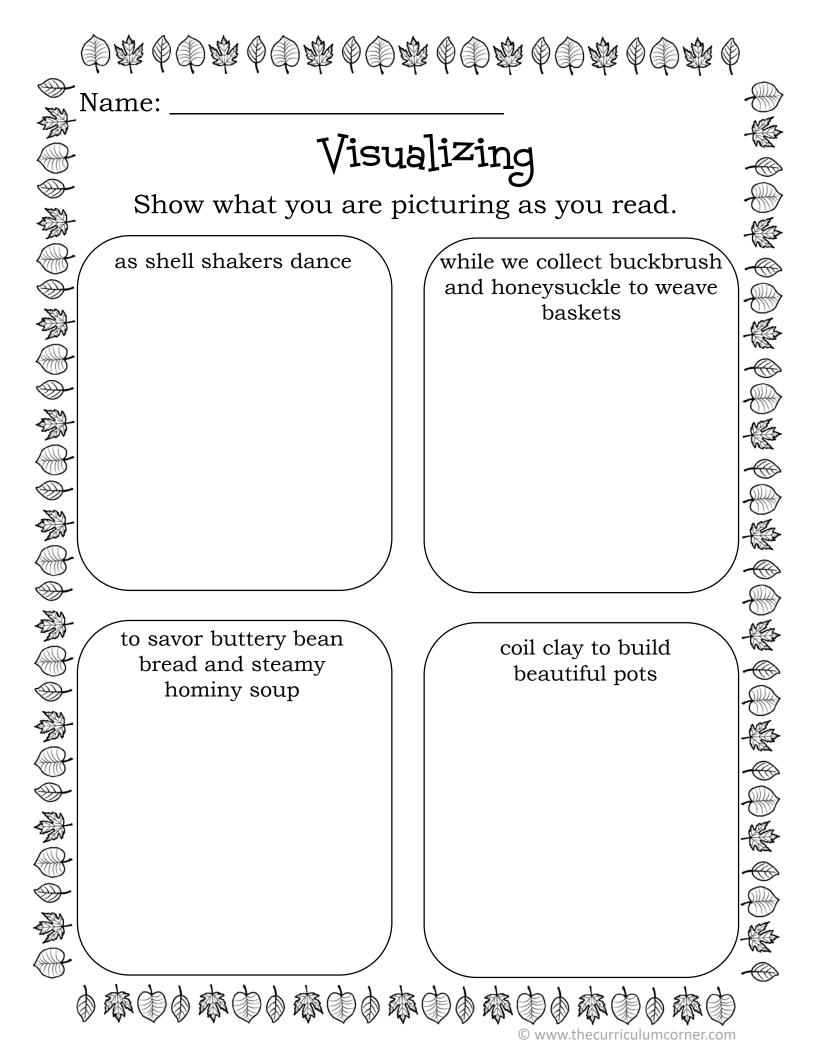
Find a place where you can make a connection.


© www.thecurriculumcorner.com

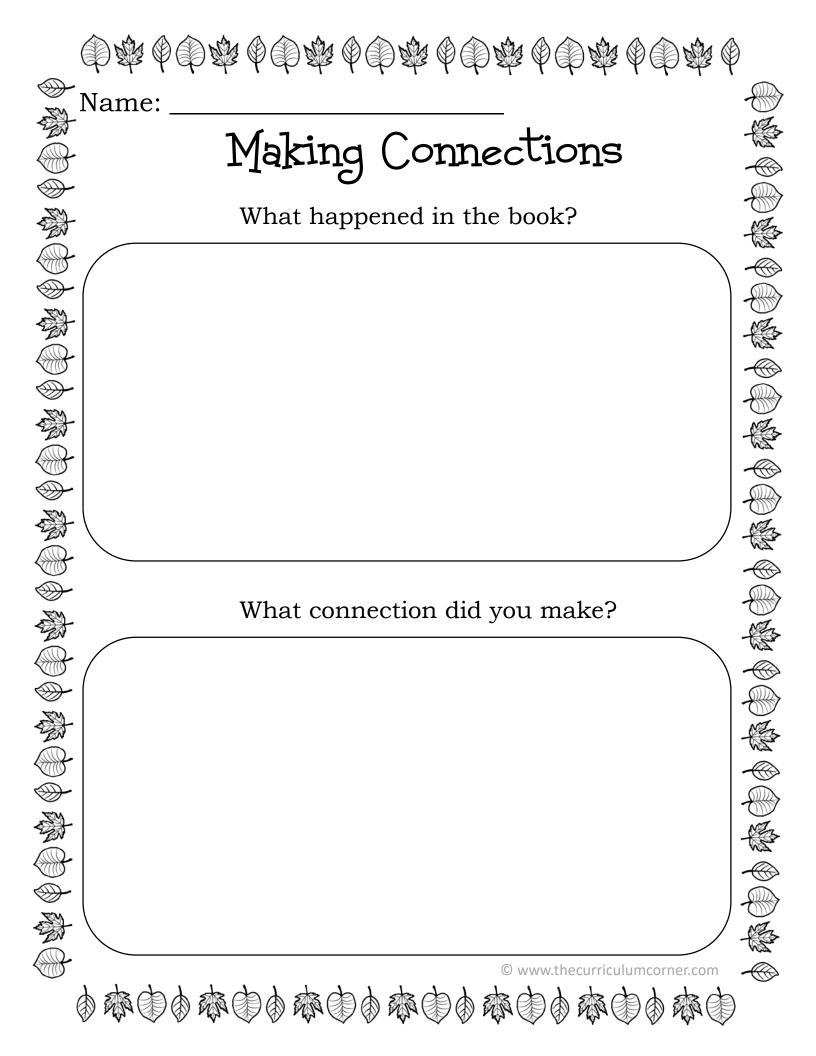
Find a place where you have a question about the Cherokee people.

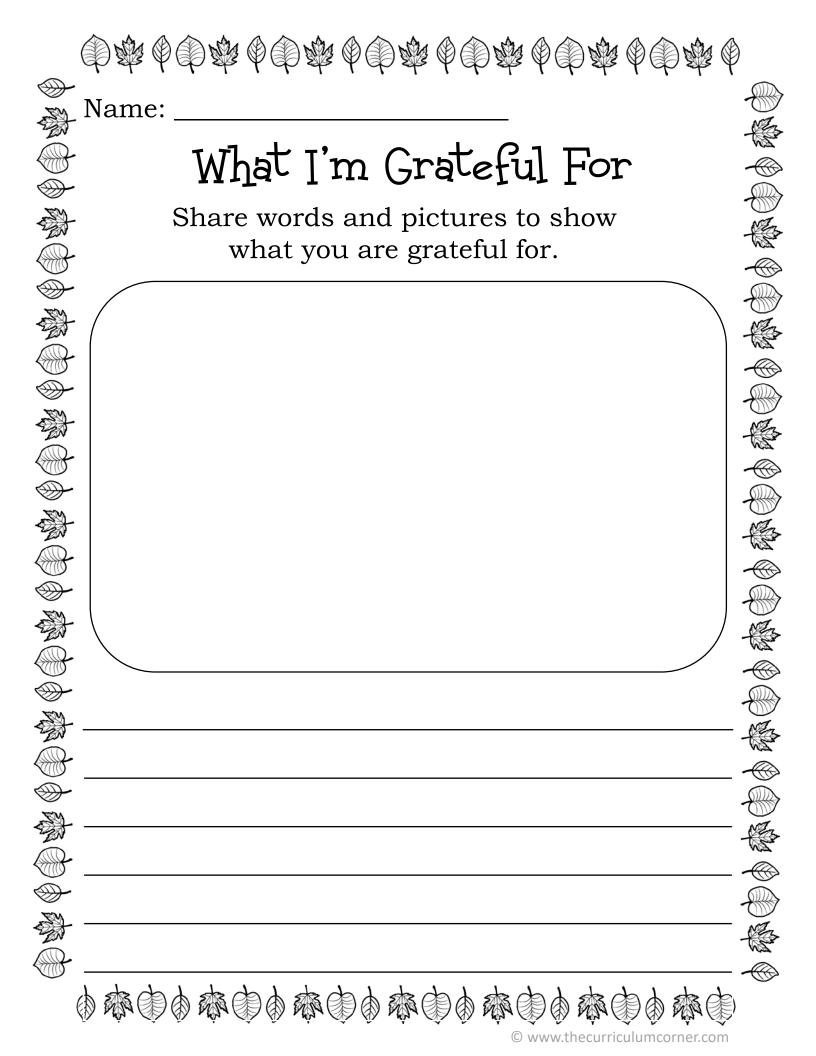
© www.thecurriculumcorner.com

Look at the Cherokee's words the author shares. Read them to each other.










	A connection I made while
WE ARE GRATEFUL	reading is
Use words and pictures to tell about the text.	
	I do or do not recommend this story because
	How the story made me feel
show an important part of the story	





ートトートトー	Name:	•
_		
_		
_		_
•		•
•		_
_		•
•		- '
•		
		_ '
•		_ '
•		
_		_
		Ī
•		
-		
-		
•		
•		
•		- .
•		
•		
•		
•		_ ,
•		



Otsaliheliga





Task # 1 Read with Fluency

Pick a page or pages to practice. Read the page over and over. Pay close attention to the punctuation.

©www.thecurriculumcorner.com

Task # 2

Read with a Partner

Take turns reading pages in the book with your partner.

Task #3 <u>Drawing My Thoughts</u>

As we read, we imagine the words. Pick a part of the story. Draw a picture to show what you pictured in your head.

©www.thecurriculumcorner.com

Task #4 Cherokee Words

Many Cherokee words are shared. Practice reading these words with each other.

Task #5 Reading Reactions

Pick a reading response question. Use your thoughts on the book to respond to the prompt.

©www.thecurriculumcorner.com



Sometimes readers like to talk about what they have read instead of writing about what they have read. Pick a friend who has read the book and talk about how it makes you feel.



What are words you would use to describe the Cherokee people?

Create a list.



©www.thecurriculumcorner.com

Task #8

Pictures Tell a Story

The illustrator, Frane Lessac, helps us learn more about the Cherokee. Spend time looking at the pictures with a friend. What do you notice?

Task #9 Learning More

The author helps us learn more about the Cherokee through the definitions at the back of the book. Talk with a friend about something your found interesting.

©www.thecurriculumcorner.com

Task #10 Cherokee Syllabary

Read about the Cherokee
Syllabary. What is it? Why
is it special to The
Cherokee?

scent

© www.thecurriculumcorner.com

preserve

© www.thecurriculumcorner.com

quarrels

© www.thecurriculumcorner.com

ancestors

© www.thecurriculumcorner.com

reveals

© www.thecurriculumcorner.com

blankets

© www.thecurriculumcorner.com

elders

© www.thecurriculumcorner.com

emerging

© www.thecurriculumcorner.com

Strong Words

smell

© www.thecurriculumcorner.com

save

© www.thecurriculumcorner.com

disagreements

© www.thecurriculumcorner.com

relatives

© www.thecurriculumcorner.com

shows

© www.thecurriculumcorner.com

covers

© www.thecurriculumcorner.com

family family members

coming out

© www.thecurriculumcorner.com

Strong Words

1

Talk about the meaning of otsaliheliga.

© www.thecurriculumcorner.com

2

How is the Great New Moon Ceremony like Thanksgiving?

© www.thecurriculumcorner.com

3.

Talk about how the Trail of Tears makes you feel.

© www.thecurriculumcorner.com

4

Why do you think Cherokee children make corn husk dolls?

Why do you think making clay pots was an important thing for the Cherokee people to be able to do many years ago?

© www.thecurriculumcorner.com

6.

Talk about how the Cherokee people get their food from the land.

© www.thecurriculumcorner.com

7.

Talk about games Cherokee children play.

© www.thecurriculumcorner.com

8.

How does this book talk about ways the Cherokee people are working to preserve their way of life?

Find your favorite spot in the book.

© www.thecurriculumcorner.com

Find your favorite picture.

© www.thecurriculumcorner.com

Find a place where you can make a connection.

© www.thecurriculumcorner.com

Find a place where you have a question about the Cherokee people.

© www.thecurriculumcorner.com

Look at the Cherokee's words the author shares. Read them to each other.