WOLF IN THE SNOW

Written by Matthew Cordell

Created by:

The Curriculum Corner



Read the Story The pictures tell the story. Read the book to yourself using the pictures.

Task # 1

©www.thecurriculumcorner.com

Task # 2

Read with a Partner

Take turns telling the story of each page in the book with a partner.



Task #3 <u>Write About It</u>

Pick a question card. Answer the question and illustrate what you write about.

©www.thecurriculumcorner.com

Task #4 The Pictures Tell the Story

Pick a page in the book with a picture you like. Talk about the picture with a partner. What details did the



illustrator include to help you see the story?

Task #5 Reading Reactions



Pick a reading response page. Use your thoughts on the book to respond to the prompt.

©www.thecurriculumcorner.com

Task #6 <u>Talk About It!</u>

Sometimes readers like to talk about what they have read instead of writing about what they have read. Pick a friend who has read the book and talk about how this book is special.



Task #7

Story Map



Complete a story map for Wolf in the Snow.

©www.thecurriculumcorner.com

Task #8 Write the Story

Pick a page in the book. Write the words you imagine as you look at the picture.

Task #9 <u>Words</u>



Help our class create a set of word cards to go with the story. Add two words on the cards that you believe the author would want you to use to tell the story.

©www.thecurriculumcorner.com

Task #10 Emotions



Add new emotions to the poster that shares the feelings the author is able to get across without using words.

How is the girl's trip to school different from yours each day?

What is the weather like as the girl begins his journey home?

Why is the wolf cub alone?

Look on the pages with the words huff huff and whine whine. How do the girl and the wolf feel?

Why is it hard for the wolf to walk?

How does the girl know which way to go to take the wolf cub to his family?

How does the author show the feelings of the girl without using words?

How do you know the girl is getting tired?

How can you tell the girl is still far from home after she helps the wolf cub find his family?

What happens to the girl as she is trying to get back home?

How do the wolves help save the girl?

How does the story end?

Emotions from the Book

What emotions does the author share without using words?

<u>; 0 * (</u>)	$\times 0 \times 0 \times 0 \times 0 \times 0 \times 0$)* 0* 0* 0* 0* 0* 0* 0* 0* 0* 0* 0* 0* 0*	Ť
к Ж	Name:		
	(Getting to School	
		ur trip to school each day look like	
	the	girl's trip to school each day?	
) *) r	Use wor	rds and pictures to tell about each.	
	The girl's		
\$ }	trip to school looks		
	like		
$\mathbf{\hat{c}}$			
Š			
	My trip to		
	school looks like		
	11NC		
		© thecurriculumcorner.com	\sim
) *0*	0*0*0*0*0*	0*0*0*0*0*0*0*0*0*0*0*0*0*0*0	_۲

<u>*0*0*0*0*0*C</u>					
Book Review					
he book? Did you					
te part? Is there					
k in our room?					

Э¥

N N N	Name: The Pictures Tell the Story
	Directions: Pick your favorite page in the book. How
× D	does the author tell what is happening on the page
	without using any words or by using only a couple?
	without using any words or by using only a couple.
	Show your favorite part of the book.
	© thecurriculumcorner.com

) * O * (

Name: _

The Caldecott Medal

)***

 $\supset \And \bigcirc \checkmark$

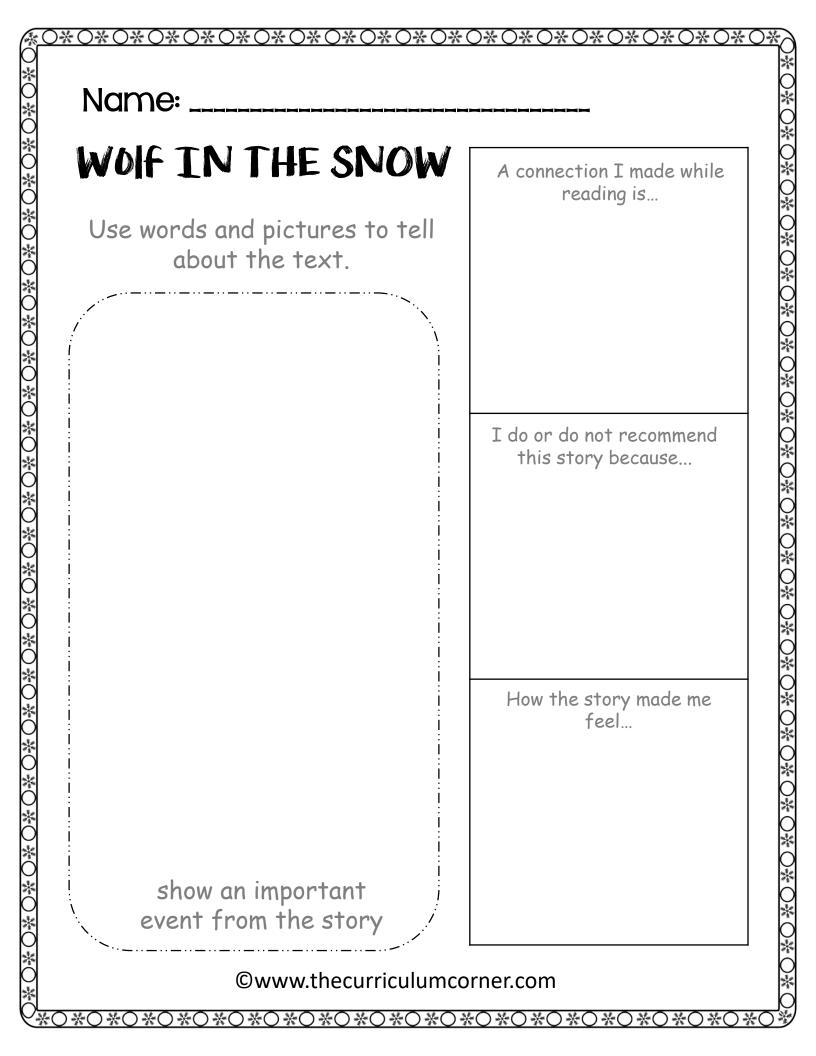
○※○※○※

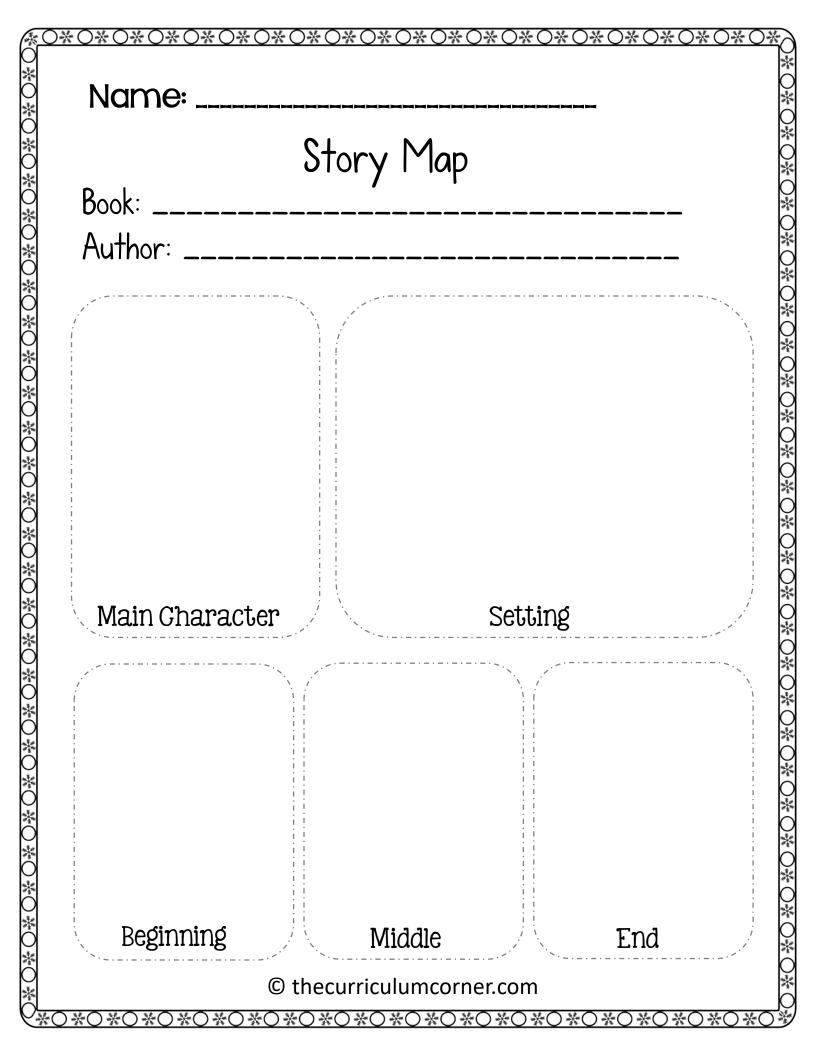
Directions: Wolf in the Snow won the Caldecott Medal in 2018. Why do you think it was chosen as the winner even though it is a book with so few words?

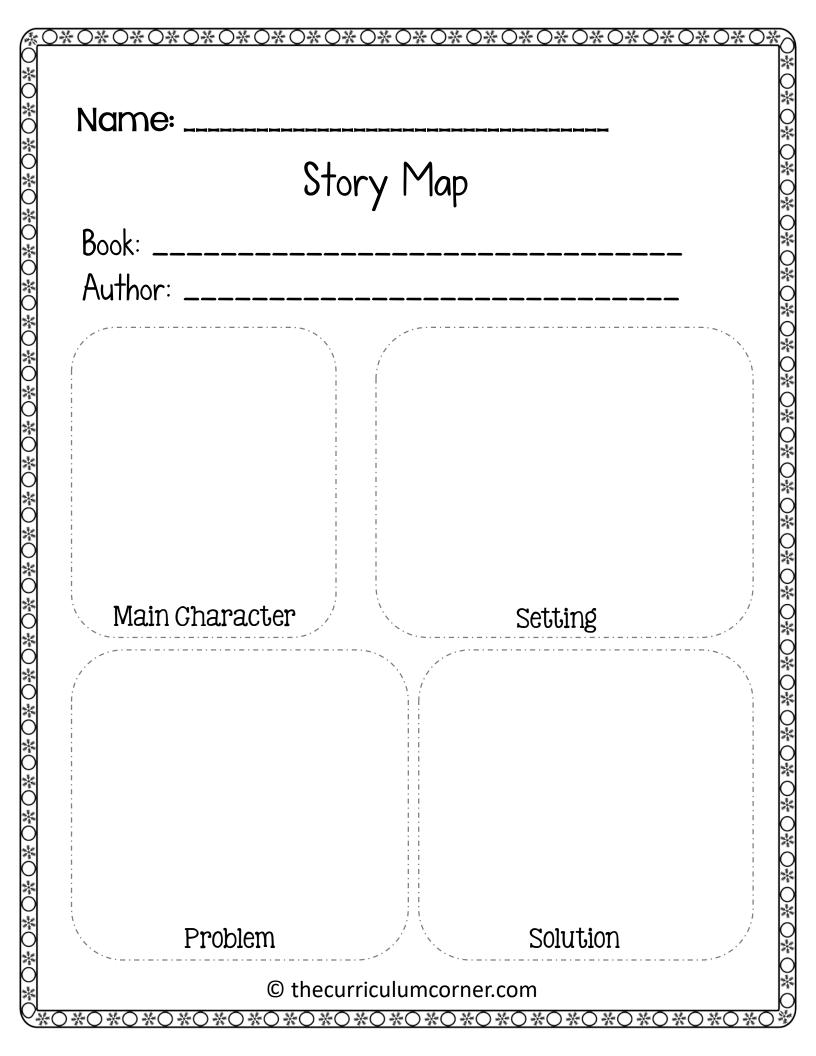
Use a picture to support your answer.

*0*0*

Name:	
	Connections
Directions :	Make a self-to-text or text-to-text
connection v	with the book. Share what happened in
the boo	ok and the connection you made.
	Show your connection.







Name: _____

Flip Book

	End
	Middle
	Beginning

	0	<u>7</u> Ç
) *		Č
∪ *	Name:	× C
O ∦×		*
O *)*
O ∗×)**
Ó		
Ċ		
Č		C *
Č S		C *
Č		C *
Ċ		C *
× O		Ċ
× C		Ċ
Š O		Ċ
* O		Ċ
* C		Ċ
* C		
*		Ċ
*		Ċ
*		Ċ
_ ₩		Ç
) **		Ç
) *		× C
)*(* C
) *(* C
) *		* C
∪ **) (
Ŭ ¥	©www.thecurriculumcorner.com) * (
$\mathcal{V}_{\mathcal{W}}$)*O*O*O*O*O*O*O*O*O*O*O*O*O*O*O*O*O*O*O	\neg

<u>x0*0*0*0*0</u>)* 0* 0* 0* 0* 0* 0* 0* 0* 0* 0* 0* 0* 0*
Name:	
indme: _	
$\sum_{i=1}^{n}$	
$\mathbf{\hat{b}}$	
$\mathbf{\hat{D}}$	
×	
Ď	
§	
Ď	
×	
~ ~~	
×	······································
Ó	
× ———	
	© thecurriculumcorner.com
) $$)*0*0*0*0*0*0*0*0*0*0*0*0*0*0*0*0*0*0

)*0*0*0*0*0	*O*O*O*O*O*O*O*O*O*O*O*O*(<u>0*</u> C
lame:		
		, <u></u>
		······
	© thecurriculumcorner.com	

lame		
	 	
	 lumcorner.com	

