


Task # I Read with Fluency



Pick a page from <u>The Polar Express</u> to practice. Read the page over and over. Pay close attention to the punctuation. When you are ready, read it aloud to someone.



Read with a Partner


Take turns reading pages in the book with your partner.







The Ticket



Design your own ticket to the North Pole.



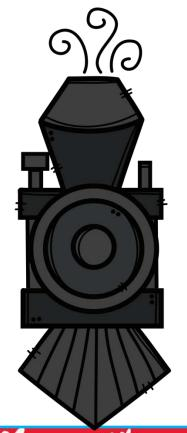
Complete a Story Map

Choose a story map page. Complete the story map using what you have read.



Sequencing

Put the story cards in the order they happened in the story.
Use the book to help you.



Task #6

Synonym Match

Match the synonym pairs.





Task #7 New Words

Find three NEW words in the book. Draw a picture to show their meanings.

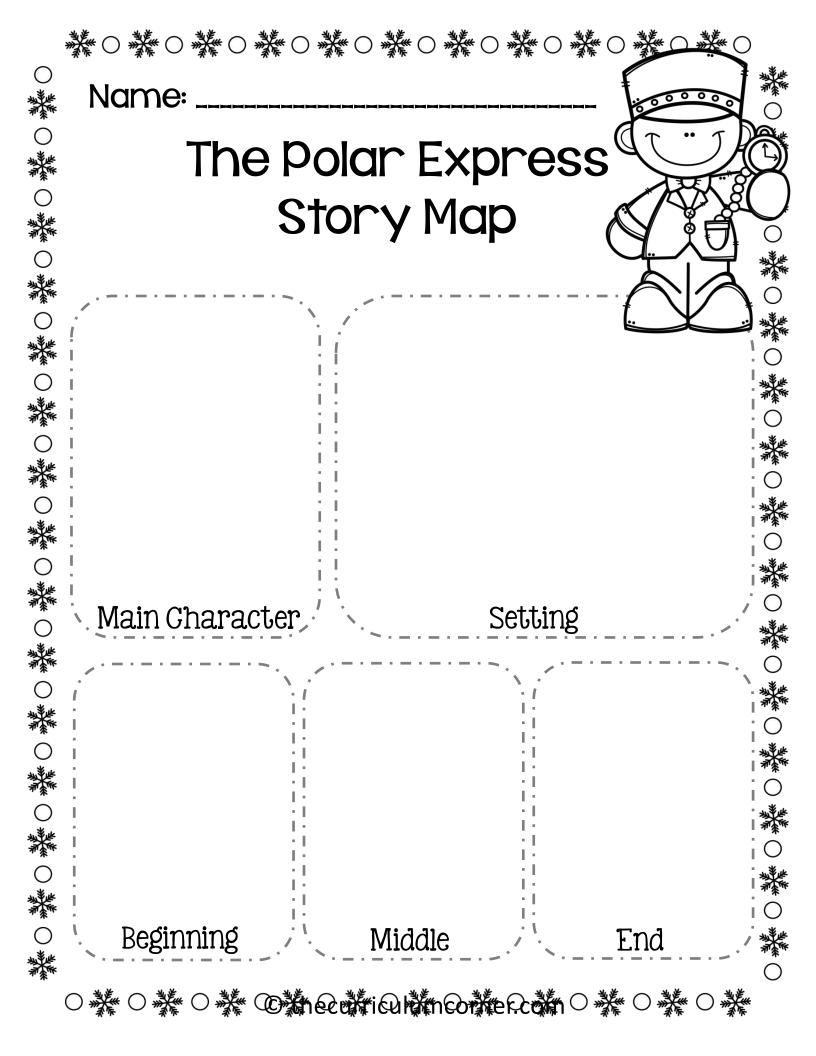


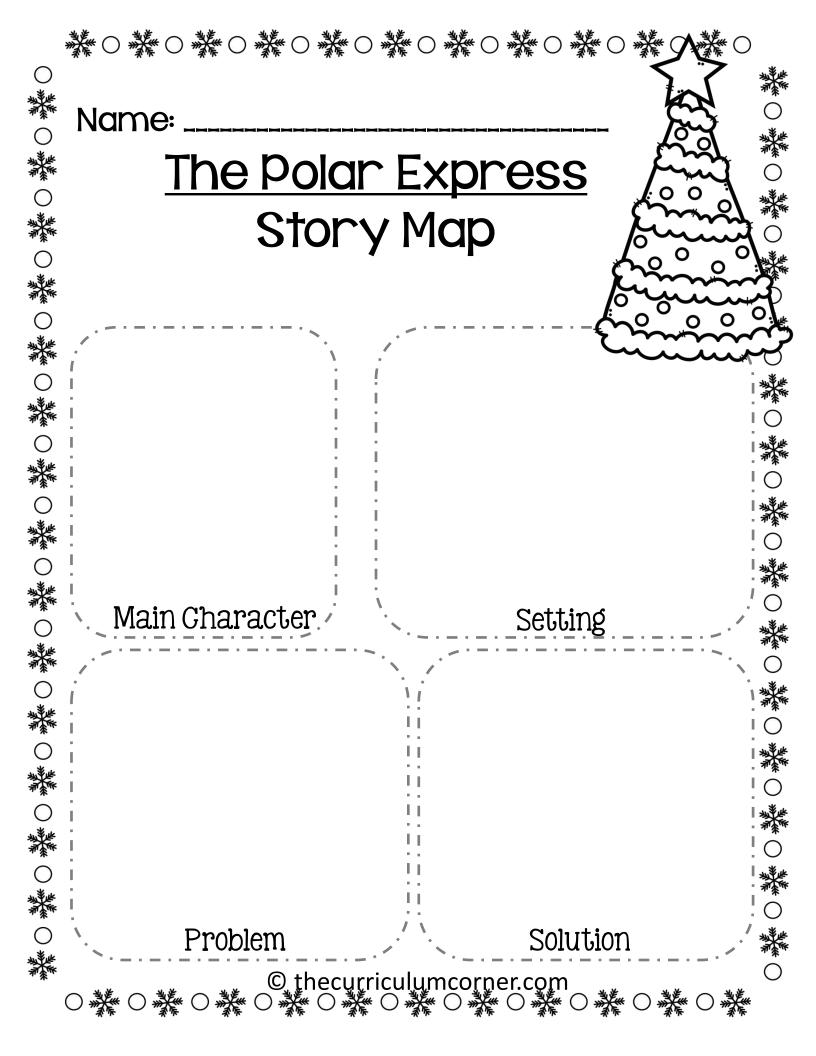
The Perfect Cup



How would you describe the perfect cup of hot chocolate?







The young boy lay quietly in his bed on Christmas Eve listening for the bells on Santa's sleigh.

** ** ** ** ** ** **

The boy looked out the window and saw a train. The conductor yelled "All aboard" and the boy boarded the train.

On the train children sang Christmas carols, ate candies and drank hot chocolate.

The train traveled quickly through the night. It finally stopped at the North Pole.

The conductor told the children that one of them would receive the first gift of Christmas from Santa.

The boy was chosen by Santa to receive the first gift of Christmas.




The boy discovered the bell had fallen out of his pocket.

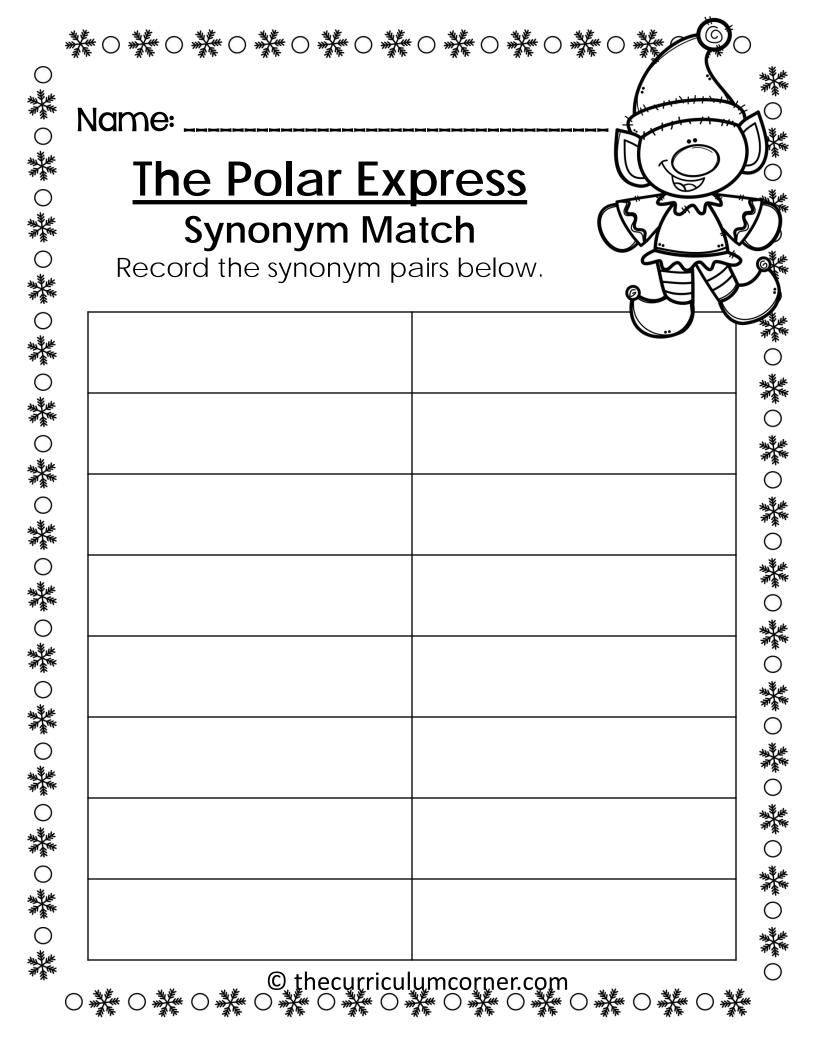
The boy returned to his home and waited for Christmas morning.

The last gift the boy opened was a small box with a silver bell inside.

\$ ***** * ***** * ***** * ***** *

The boy and his sister could hear the bell ring. Their parents thought the bell was broken.





crinkle rustle mistaken wrong flashed flickered silent quiet © thecurriculumcorner.con thundered

roared

filled

brimming

gathering

congregating

answered

responded

© thecurriculum corner.com

imagine

envision

shouted

exclaimed


disappeared

vanished

opened

unwrapped

© thecurriculumcorner.com



,			
) 账	Name:		***
ik)	New V	vords 💬	***
)	Directions : Find thre	e new words in the	水
k k	book. Write them belo) !k
ķ Ķ	means. Draw a pictu	re to show the word.	र्जे (
K K	Word & Meaning	Picture	松帝 () 松帝 ()
*			安市 () 松市 () 松市 ()
			/ 家
ķ			(
× ×			旅
			, K
× ×			ı
			**
			*
			(

			(
× ×			旅
			(K
) K			(



т	ha launna		
	he Journe	•	
	dren do during the memory the boy sh		
	a picture to show		outit

lame					innn i f	}
	7	he Jo	urney	<i>!</i>		
What d	id the chil	dren do c	luring their	ride to the	North	
		•	the boy sha		about it	
	and draw	a picture	to show yo	our words.		





•	Jame:							
Visualizing								
Draw a picture to show what you see								
when you read the following phrases.								
	J	31						
[
		mountains so high it						
	hot cocoa as thick	seemed as if we						
	and rich as melted	would scrape the						
	chocolate bars	moon						

Name:	
Er	motions
How does the bo	by feel as he is traveling
on the train to the	• North Pole? Think of two
	ribe his emotions. Share
support from the	book for your thoughts.
The boy felt	What I read to make
me boy rent	me think this

*○**○**○***○***	
Name:Emc	otions
home from the Nort words that describe	eel as he is traveling h Pole? Think of two his emotions. Share ok for your thoughts.
The boy felt	What I read to make me think this

	ng Stories
Directions: After read	ling The Polar Express think about ways they are
diffe	3
book	movie

Γ	My Favori	te Is	
Do you like	the book	or movi	e better?
Explain which			
	-		

ame:	

lame:		
		-
		-

 	 		
 	 		· · · · · · · · · · · · · · · · · · ·

