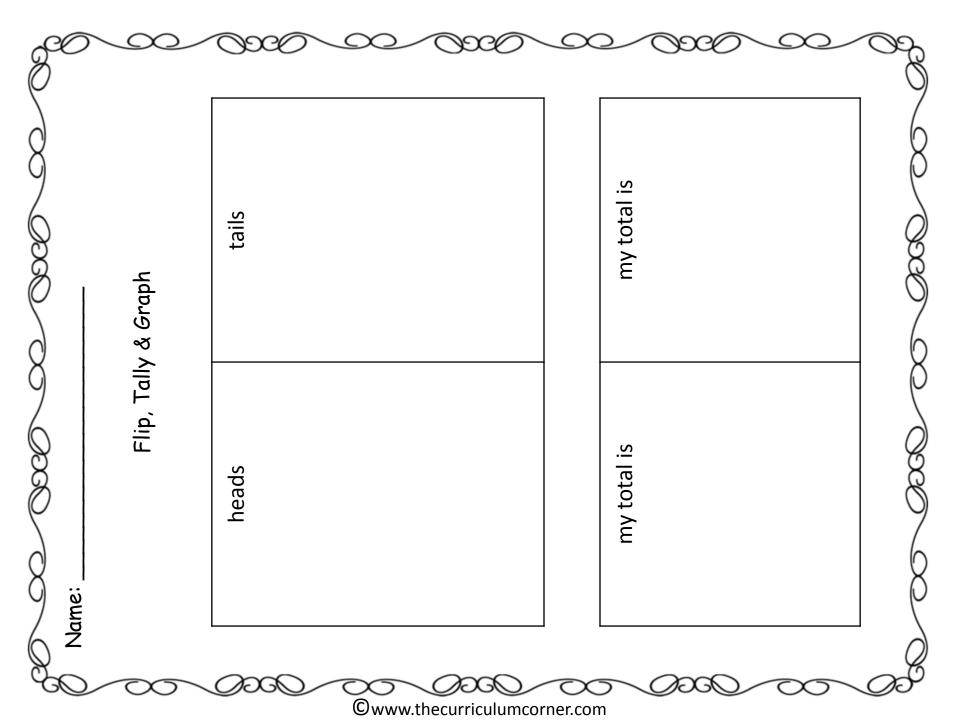
looth Day of School Celebration

Literacy activities created by: The Curriculum Corner

I Can fally, count and graph.

Flip a coin 100 times. Place a tally mark under the result each time. Create a bar graph with your results.



Flip, Tally & Graph     heads   heads     heads   tails
Flip, Tally   heads

											lls
iraph											tails
Flip, Tally & Graph											heads
	100	06	80	70	60	50	40	30	20	10	

100 Is a Lot! by Meish Goldish

Name:

100's even more than thirty This poem has 100 words! 100 kids with bellyaches 100 daughters, 100 sons 100 puddles mighty dirty 100 heads for 100 hats 100's more than 5 or 10 100 franks on 100 buns 100 buttons, 100 coats 100 sails for 100 boats 100 cookies, 100 cakes 100 keys for 100 locks 100 is a LARGE AMOUN 100 bats and 100 bugs 100 picnics, 100 ants! 100 shoes, 100 socks. 100 trees, 100 plants 100 kisses, 100 hugs 100 women, 100 men 100 bees, 100 birds 100 dogs, 100 cats. 100 is a lot to count

Name: 100 Is a Lot! 100 dogs, 100 cats. 100 heads for 100 100 women, 100 men. 100's more than 5 or 100 sails for 100 100 sails for 100 100 shoes, 100 cates. 100 keys for 100 100 huddles mighty dirty. 100 is a lot to count. 100 franks on 100 100 franks on 100 100 frases, 100 plants. 100 bats and 100 100 bees, 100 birds. 100 bees, 100 birds. 100 bees, 100 birds. 100 bees, 100 birds. 100 bees, 100 birds.
--

YOCO

 $\overline{\frown}$ 

)))()

00

I CON COUNT COINS TO \$1.00. Roll two dice. Take that number of pennies. Can you make a trade for a nickel, dime or quarter? Players keep taking turns until the first one reaches \$1.00 or more.

#### I CAN MAKE A 100<sup>th</sup> DAY **HIYAKU** SNACK. *•HIYAKU = 100 in JAPANESE*

#### Recipe


100 raisins 100 marshmallows 100 Cheerios 100 M&Ms 100 Froot Loops 100 Goldfish

Recipe:

#### I CAN MAKE A 100<sup>th</sup> DAY **HIYAKU** SNACK. *•HIYAKU = 100 in JAPANESE*


10	20	30	40	50	60	70	80	06	100
6	19	29	39	49	59	69	62	89	66
œ	18	28	38	48	58	68	78	88	98
7	17	27	37	47	57	67	77	87	97
9	16	26	36	46	56	66	76	86	96
ы	15	25	35	45	55	65	75	85	95
4	14	24	34	44	54	64	74	84	94
m	13	23	33	43	53	63	73	83	93
7	12	22	32	42	52	62	72	82	92
H	11	21	31	41	51	61	71	81	91

I can find a creative way to aisguise the number 100. Think of a unique way to disguise the 100 on your paper. Turn it into something new. You can keep it right side up, turn it sideways or put it upside down.



I Can dRaW 100 OF Something. Pick an object. Draw 100 of that object on your paper.





I Can be active for 100 seconds. Pick an activity such as jumping jacks, running in place or dancing. Have your partner use the stopwatch to time you for 100 seconds. Were you tired at the end of the 100 seconds?


I Can think about 100 in many different ways.


Choose one or more of the papers provided to write or draw about the number 100.

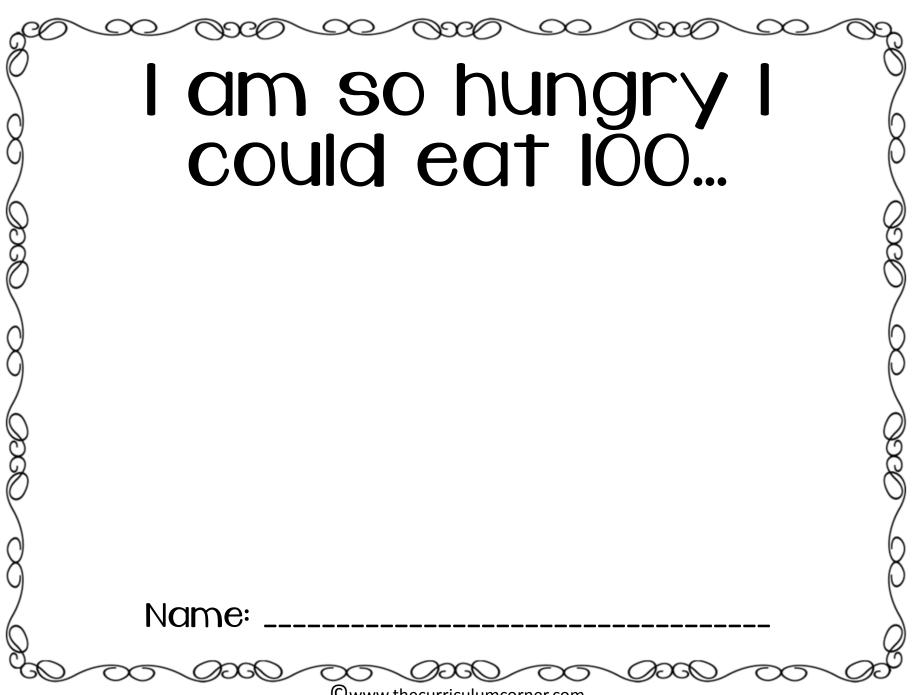
# This will be me when I'm 100 years old.

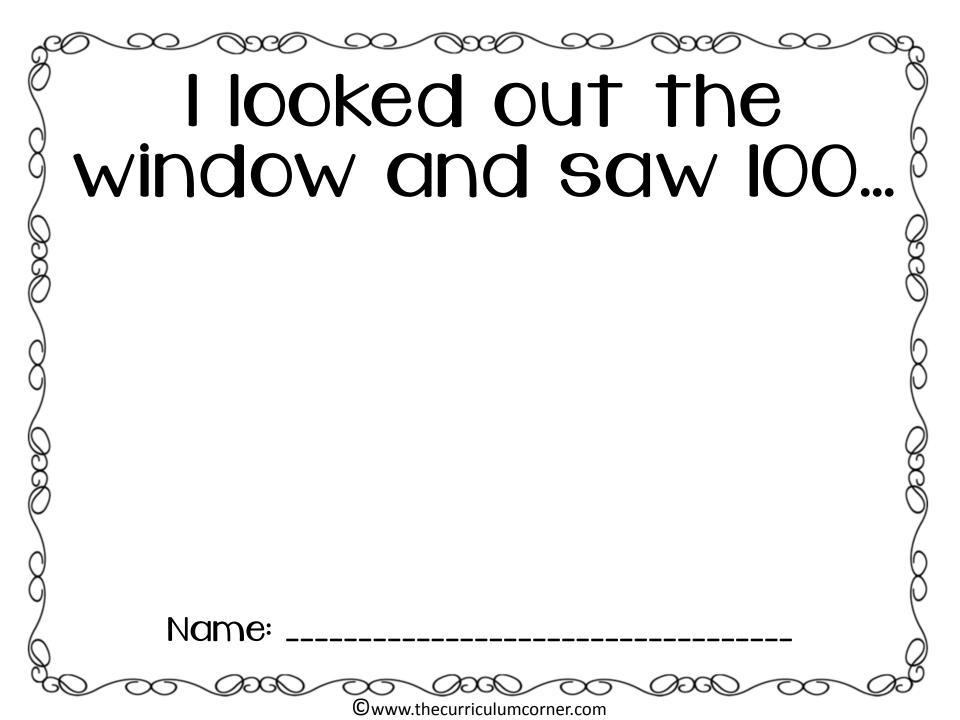
©www.thecurriculumcorner.com

Name









I Can see what 100 looks like.

Use the materials at this station to see what 100 looks like in different forms. 100 drops of water? 100 teaspoons of sand? 100 marbles? 100 pounds of books? What can you come up with on your own?

I can build something with 100 blocks. Count out 100 blocks. (Use the 100s chart if it will help.) Build something interesting to display in our 100s Day Lego Museum.

I can sort 100 things. Take out the 100 items in the basket. With your group think of ways that you can sort the items into different groups. Be sure you can explain the similar attributes of the items in each group.

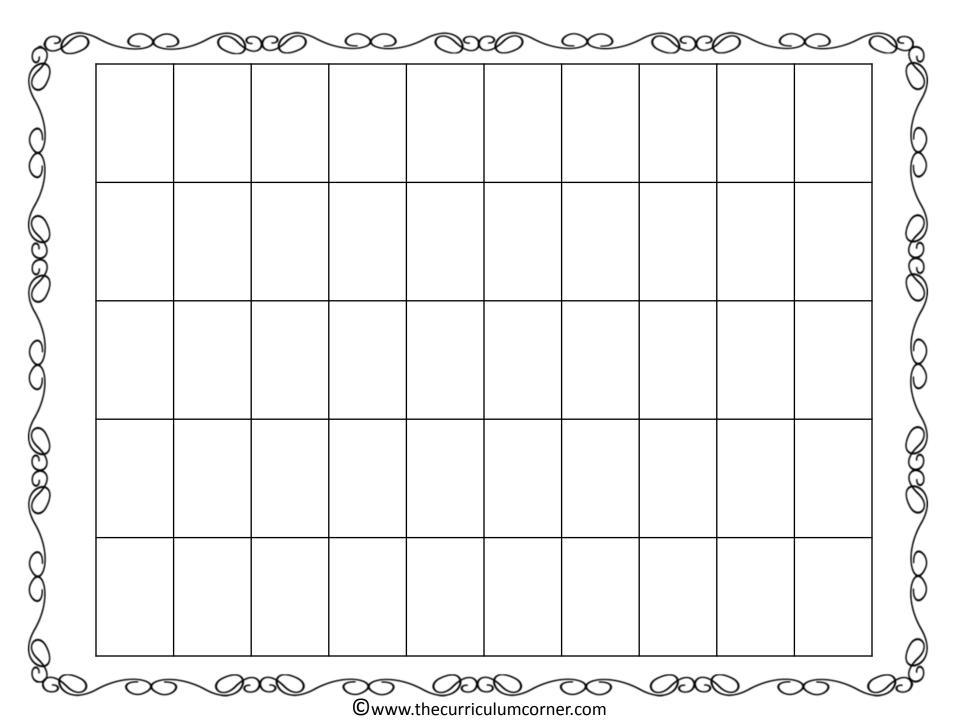
I can make a 100 Days book.

Cut along all the bold dark lines to create the four pages of the book. Stack the pages with the longest page on the bottom and staple the book on the left side. Write or draw on the pages to tell about your 100s Day!

$\mathbb{I}(0)(0)$	This is what I look like on the 100 <sup>th</sup> day of school.
Days	
Author:	
This is something fun I did on the 100 <sup>th</sup> day of school.	This is something I learned on the 100 <sup>th</sup> day of school.

I Can WRIHO 100 WORdS. Do you know 100 words? Can you write them all? Use the words you already know and words around our room to write 100 words on this 100<sup>th</sup> day of school!

20	$\sim$	-090	$\sim$	$\infty$	0900			990CO	$\sim \propto$	
ds										
Can Write 100 Words										
0										
ite 1										
N										
Name:										
Na										
) O	00	G		©www.th	0006	$\sim$	$\sim$	)996Q		5-06



I Can Make Words. Use the letters from the words "HUNDREDS DAY" to create smaller words. How many can you make?

g	0 00 000 00 000 00 000 00 00 Name:
8	Use the letters in the words below to make words. List all of the real words you think of.
6	HUNDREDS DAY
0	
8	8
0	
8	§
8	8
Ø.	© www.thecurriculumcorner.com

Η	U	Ν	D	R	E	D	S	D	A	Y
Η	U	N	D	R	Ε	D	S	D	A	Y
Η	U	N	D	R	E	D	S	D	A	Y
Η	U	Ν	D	R	E	D	S	D	A	Y
H	U	Ν	D	R	E	D	S	D	Α	Y

I can WRIFE FUN MEMORIES OF THE 100th day of School. If you had a Facebook account, what would you post about your 100<sup>th</sup> day at school today? What was the most memorable thing you did? Why was it memorable?

Ø	Open     Open <th< th=""></th<>
8	What would you post on Facebook about your 100th Day at school?
Q	
8	
0	
0	www.thecurriculumcorner.com
Ğ	

## Station #

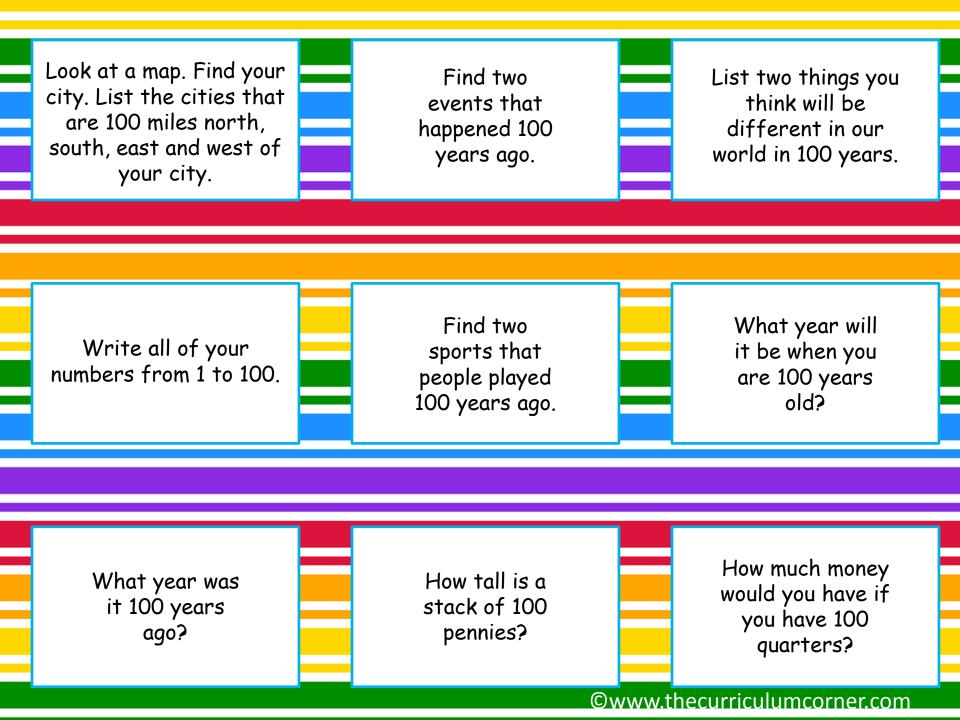
I Can read books about the 100th Day of School.

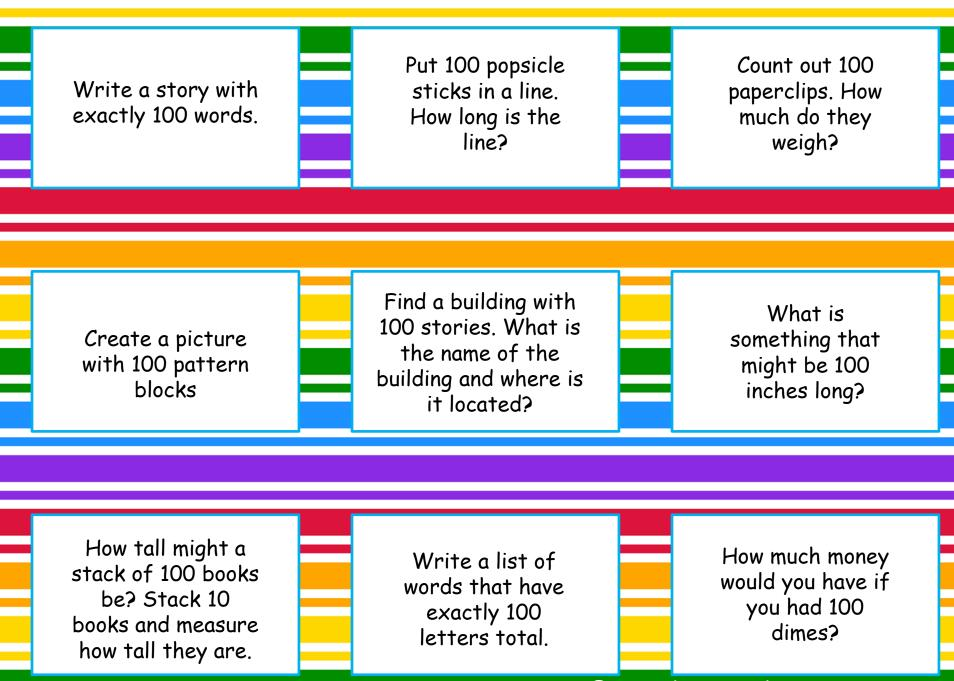
Pick a book from the basket. Read a book by yourself or with a partner.

©www.thecurriculumcorner.com

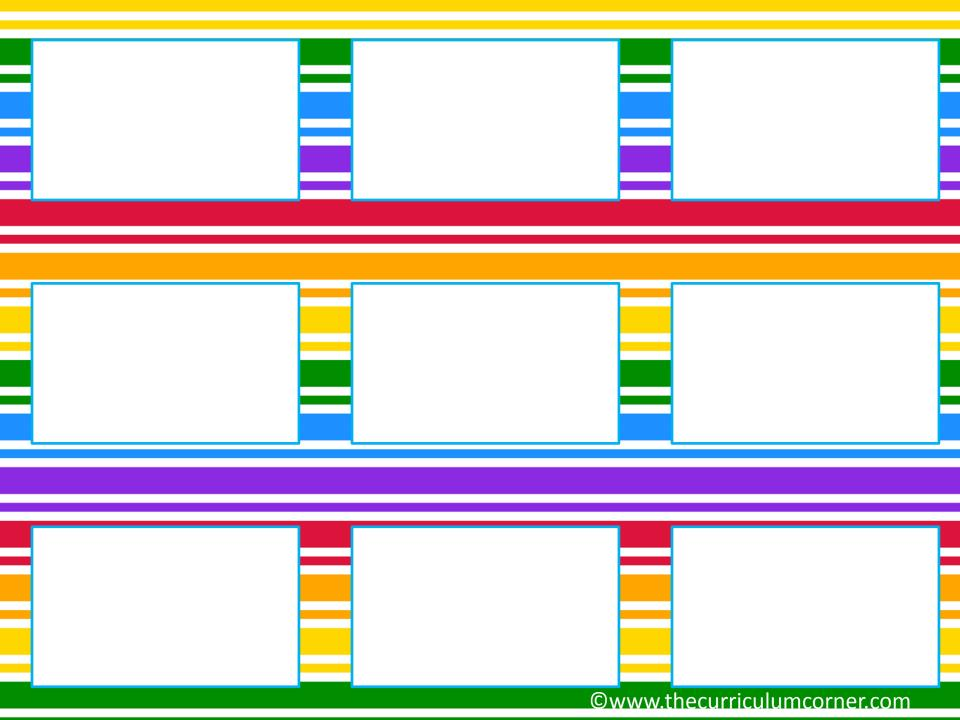
e e	$\sum_{i=1}^{\infty} (i) = \sum_{i=1}^{\infty} (i) = \sum_{i=1}^{\infty$					2000000000000000000000000000000000000			
Name:	Reading Response Tell about an interesting fact you learned from one of the books. Be sure to tell the title and author of the book first.			Name:	Reading Response	Tell about an interesting fact you learned from one of the books. Be sure to tell the title and author of the book first.			
		© www.th	ecurricul	umcorne	r.com	0000	00-00	SV VC	- OD

$e^{-\infty}$	6000000000000000000000000000000000000				9000000000000000000000000000000000000				
Name:	What was this 100's day story about? Be sure to tell the title and author of the book you read too.			Name:	Reading Response	What was this 100's day story about? Be sure to tell the title and author of the book you read too.			
		© WWW	v.thecurricul	Imcorne	er.com	1			

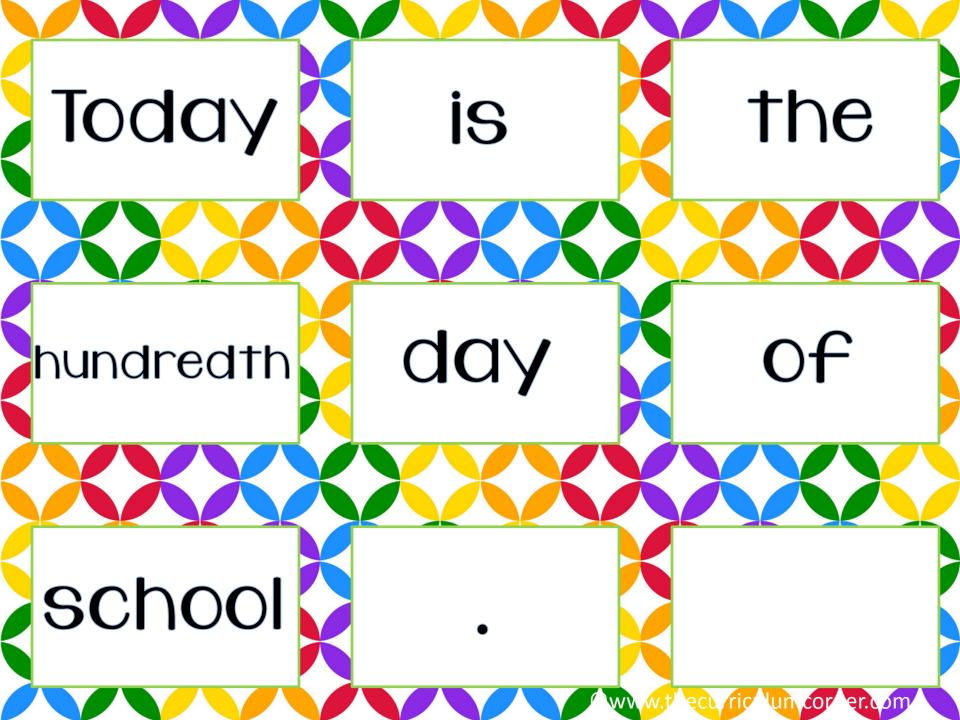




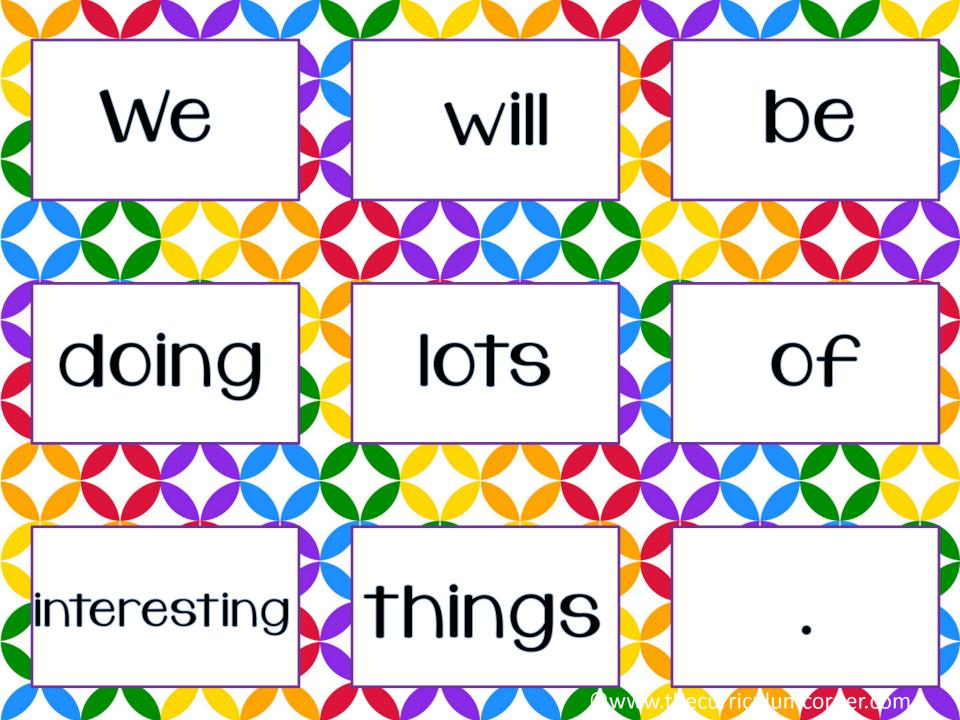
©www.thecurriculumcorner.com

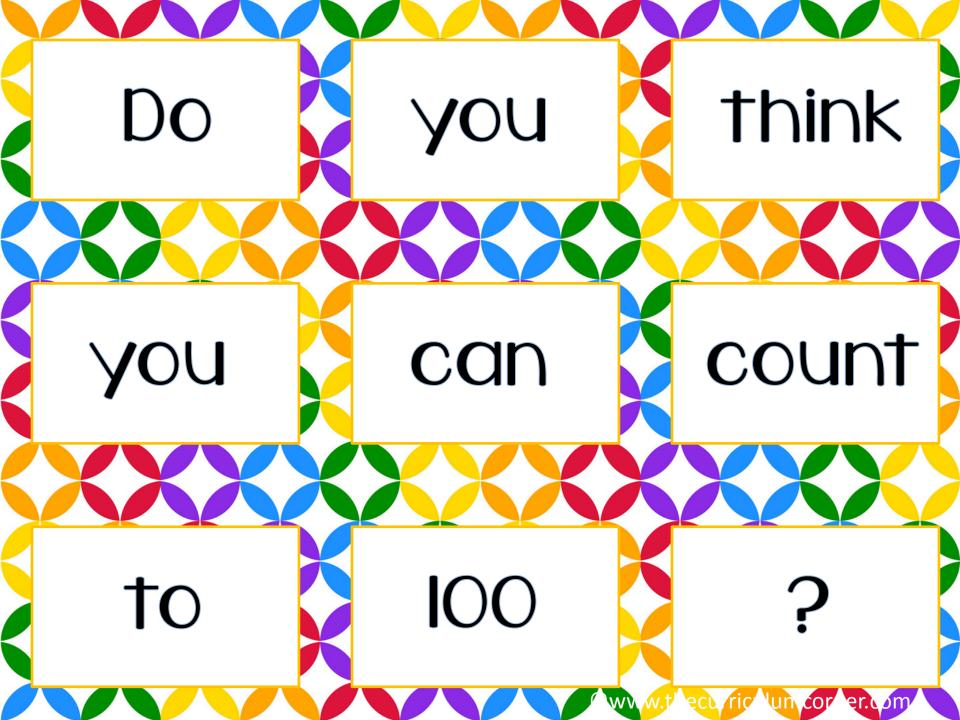





















## Station #

©www.thecurriculumcorner.com