







fire station

house

fire hydrant fire extinguisher

fire

hat

ladder

ax

fire fighter fire fighter

dalmatian


firetruck

cone

hose

water

alarm



hear コの人 D

firetrucks

night

dSt

ナプの

©www.thecurriculumcorner.com

フロレニのロ 7

dressed dressed firefighters 961

0

station tour Schoo Fire 6 4 6 ©©www.thecurriculumcorner.com

す た の irefighters **hose S** クフ S ©www.thecurriculumcorner.com

4 7 8 watched

CERD firefighters

adder

ナンのメナロ

©@www.thecurriculumcorner.com

We are learning about firefighters at school this week.

We will go on a field trip to the fire station.

Did you remember to bring your lunch?

We will ride the bus to the fire station. We saw four firefighters working at the fire station.

The fire alarm was so loud when it went off!

The fire pole looks like it would be fun to slide down.

The firetruck sped away from the fire station.

We got to try on the fire coats and hats. They were very heavy!

There is a dalmatian who lives at the fire station.

The firefighters have beds where the can sleep at the fire station.

It was interesting to see and learn about the fire station.

Task Card #1

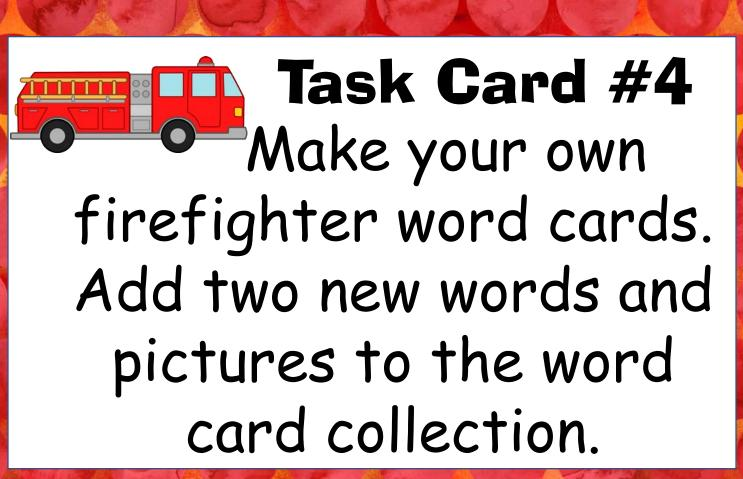
Pick a book from the basket to read with a partner.



Practice reading the fluency strips.

Task Card #3

Write a story about firefighters using words from the stack.



Task Card #5



Draw a picture of a trip to the fire station. Label the picture using words you find on the word cards.

Task Card #6 Create categories for the word cards. Decide on a way to sort the words and put each into the correct group.

Draw a picto	ure
- Di aw a picro	<u> </u>
Write the word.	
Show the shape.	
Unscramble	the sentence.
©www.thecurr	riculumcorner.com

big The fire is

word is: firet	ruck
Dnaw a ni	ectupo
Draw a pi	CTUPE.
Write the word.	firetruck
Show the shape.	
Unscram	ble the sentence.
ı	

İS

red.

firetruck The

> Name: > Roll & Write	e C	
Roll the dice. Write the matches the number		•
fire		
station		
truck		
hat		
ladder		-
hose		

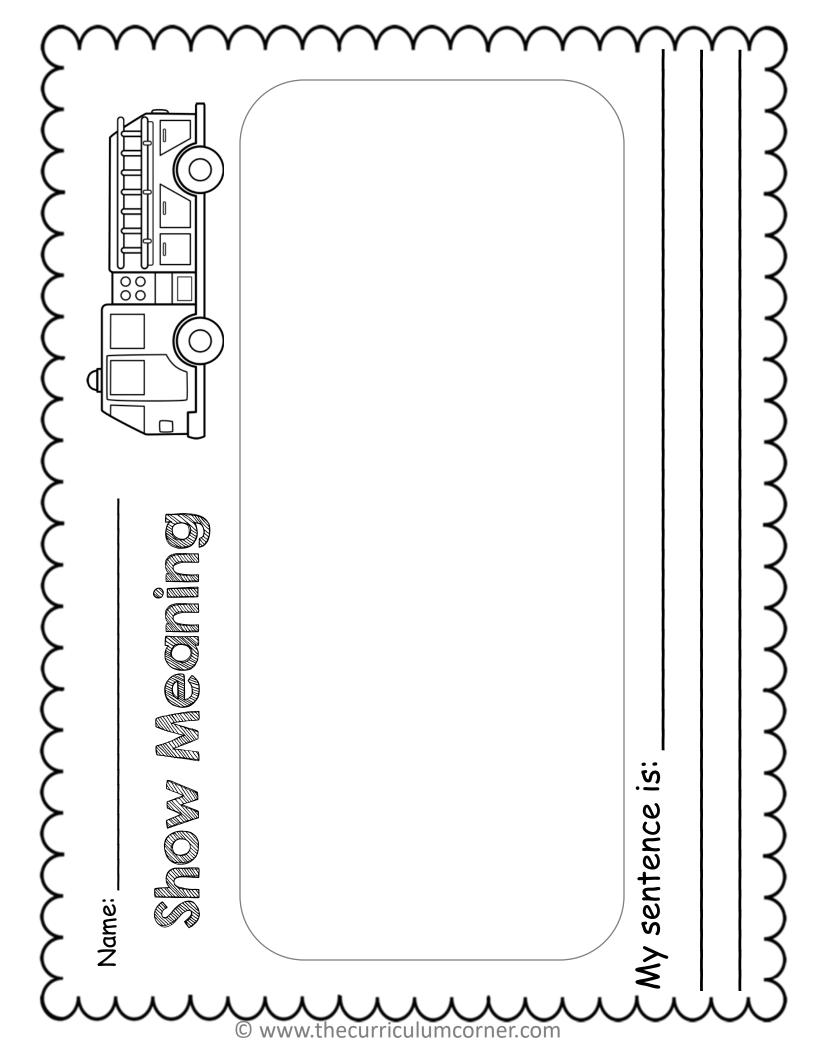
		\supset
>	Name:	\langle
>		3
\langle	Directions: Write each word in the space for its shape.	\downarrow
>		\prec
>		3
>		\langle
>		\leq
\langle		\supset
>		\langle
>		3
5		$\frac{1}{2}$
>		\prec
\langle		\downarrow
>	firefighter hose hot	\langle
>	firefruck siren olorm	3
5	ladder water station	\mathcal{I}
	© www.thecurriculumcorner.com	J

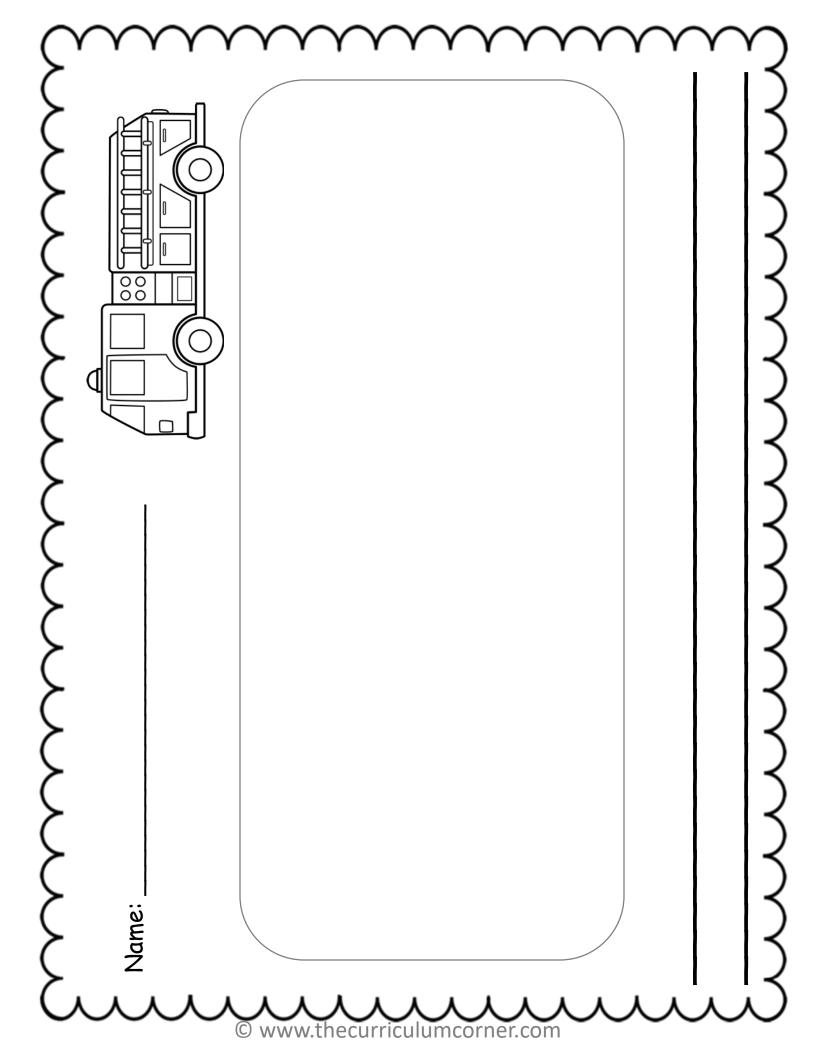
	$\uparrow \uparrow $
Name	2:
	ile the Room Line
	<u> </u>
)
	Me www.thecurriculumcorner.com

5	Name:	$\frac{1}{2}$
>	Wiide ine koo	
>		<u> </u>
>		
>		
7		
>		
7	Www.thecurric	Julumcorner.com

۶	√√ Name					~ ~	$\sim \sim \sim$
>							
7							= {
7							
>)					
7							 {
7		 D					
ک			∕ © www	.thecurricu	U lumcorne	er.com	

5	Name:	$\sim\sim\sim\sim$
>		
7		6
>		
>		3
>		
>		
5	Www.thecurricu	UUUCOrner.com





,	

