

T +i+IC
H headings
I in+roduction

E every first sentence in each section

Visuals and vocabulary

E end of article or end of chapter questions

S summarize +hinking

T title
H headings
I introduction
E every first sentence in each section
V visuals and vocabulary
E end of article or end of chapter questions
S summarize thinking

THEVES

T title



I in+roduc+ion

E every first sentence in each section

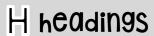
V visuals and vocabulary

E end of article or end of chapter questions

S summarize +hinking

THEVES

T +i+IC



I introduction

E every first sentence in each section

Visuals and vocabulary

E end of article or end of chapter questions

S summarize +hinking

THEVES

T +i+IC



I introduction

E every first sentence in each section

V visuals and vocabulary

E end of article or end of chapter questions

S summarize +hinking

THEVES

T title



I in+roduction

E every first sentence in each section

V visuals and vocabulary

E end of article or end of chapter questions

S summarize +hinking

T +i+IC

H headings

I in+roduction

E every first sentence in each section

V visuals and vocabulary

E end of article or end of chapter questions

S summarize +hinking

THEVES

T +i+IC

H headings

I in+roduction

E every first sentence in each section

V visuals and vocabulary

E end of article or end of chapter questions

S summarize +hinking

T +i+IC

H headings

I introduction

E every first sentence in each section

Visuals and vocabulary

E end of article or end of chapter questions

S summarize +hinking

THEVES

T +i+IC

H headings

I introduction

E every first sentence in each section

V visuals and vocabulary

E end of article or end of chapter questions

S summarize +hinking

THEVES

+i+IC

What do I think the text will be about?

What do I think the author's message will be?

What is my background knowledge?

headings

How has the information been divided into smaller topics?

What are the smaller topics?

What do I think I will read in each section?

How will the topics relate to the big picture?

in+roduction

How does the introduction try to make me curious about the

subject?

every first sentence in each section What additional details can I find about the reading?

Visuals and Vocabulary

What visuals are used?

What do they tell me about what I will be reading?

Are there bold words that might be important?

What do the bold words mean?

end of article or end of chapter questions How does the author finish the writing?

What questions will I be asked to answer?

Thinking about all of the information, what do ${\bf I}$

predict I will be reading about?

SUMMARIZE +hinking What do I thin

What do I think the author's main idea will be in this text?

+i+IC What do I think the text will be about?

What do I think the author's message will be?

What is my background knowledge?

headings How has the information been divided into smaller topics?

What are the smaller topics?

What do I think I will read in each section? How will the topics relate to the big picture?

in+roduction How does the introduction try to make me curious about the

subject?

every first What additional details can I find about the reading?

sen+ence in each section.

questions

What visuals are used? Visuals and

Vocabulary What do they tell me about what I will be reading?

Are there bold words that might be important?

What do the bold words mean?

end of article or How does the author finish the writing?

What questions will I be asked to answer? end of chapter

Thinking about all of the information, what do I

predict I will be reading about?

What do I think the author's main idea will be in Summarize +hinking this text?

+i+IC

What do I think the text will be about?

What do I think the author's message will be?

What is my background knowledge?

headings

How has the information been divided into smaller topics?

What are the smaller topics?

What do I think I will read in each section?

How will the topics relate to the big picture?

in+roduction

How does the introduction try to make me curious about the subject?

every first sentence in each section

What additional details can I find about the reading?

Visuals and Vocabulary

What visuals are used?

What do they tell me about what I will be reading?

Are there bold words that might be important?

What do the bold words mean?


end of article or end of Chapter questions How does the author finish the writing?

What questions will I be asked to answer?

Thinking about all of the information, what do I predict I will be reading about?

Summarize +hinking

What do I think the author's main idea will be in this text?



+i+IC

What do I think the text will be about?
What do I think the author's message will be?
What is my background knowledge?

headings

How has the information been divided into smaller topics?

What are the smaller topics?

What do I think I will read in each section?

How will the topics relate to the big picture?

in+roduction

How does the introduction try to make me curious about the subject?

every first sentence in each section

What additional details can I find about the reading?

Visuals and Vocabulary

What visuals are used?

What do they tell me about what I will be reading?

Are there bold words that might be important?

What do the bold words mean?

end of article or end of chapter questions

How does the author finish the writing?

What questions will I be asked to answer?


Thinking about all of the information, what do I

predict I will be reading about?

© www.thecurriculumcorner.com

Summarize +hinking

What do I think the author's main idea will be in this text?



Name:			
	rake notes as you preview the text.		
H			
E			
V			
E			
S			


Name: THEVES - FOCUS ON HEADINGS
Take notes as you preview the text.
Share the smaller topics and what you think you will learn in each section
I think these topics are all a part of this BIG picture

Name:	
1 141110	

THIEVES - FOCUS ON INTRODUCTION

Take notes as you preview the text.

The job of an introduction is to make you curious about hwat you will read. It will make you WONDER. What do you wonder now that you have read the introduction.



Name:
THIEVES - FOCUS ON EVERY FIRST SENTENCE IN A SECTION
Take notes as you preview the text.
Read the first sentence in every section. What else do you know now?
6.
7.

THIEVES - FOCUS ON ISUALS & VOCABULARY E NO+ES AS YOU PREVIEW +hE +EX+. What visuals are used? It do they tell me about what I will read? ord the bold words. What do they mean?
C NO+CS AS YOU PROVICW +hC +CX+. What visuals are used? It do they tell me about what I will read?
What visuals are used? It do they tell me about what I will read?
t do they tell me about what I will read?
ord the bold words. What do they mean?
ord the bold words. What do they mean?
ord the bold words. What do they mean?
ord the bold words. What do they mean?
ord the bold words. What do they mean?
ord the bold words. What do they mean?
_

Name:		
THIEVES - FOCUS ON END-OF-ARTICLE OR END-OF-CHAPTER QUESTIONS		
END-OF-FARINGLE ON END-OF-CHFAFIEN GWESINDINS		
Take notes as you preview the text.		
How does the author conclude the writing?		
What will I be asked to know after I read?		
I predict I will be reading about		
1.		
2.		
3.		
I.		

Name:	
	THIEVES - FOCUS ON
	SUMMARIZE THINKING
Take	e notes as you preview the text.
	I think this text will be about