


[©]www.thecurriculumcorner.com





Name	:							2	
		j.	Сс	ount	to 10	00			
	2			5			8	q	
11						17			20
	22		24			27			
	32			35				39	
			44				48		
51		53			56				60
				65				69	
	72					77			
81		83					88		90
				95		97			

	ne:	A 40.	Сот	unt t	- .o 10	0 Бу	2s		
			4					Or le	99 U 10
	12						18		
					26				
	32						38		
			44						50
					56				
	62								70
					76				
							88		
			94						



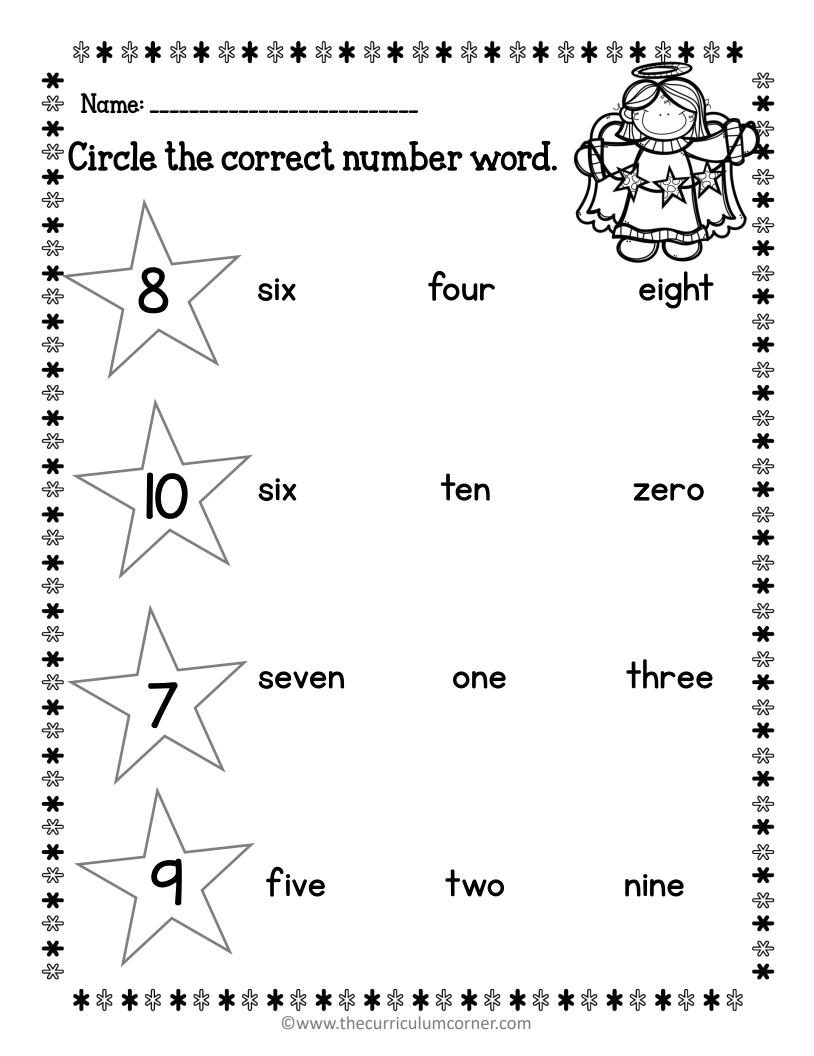
 	 		 	Chy .	(الربيل
		5		7	10
		25			
		45			
					60
		65			
		85			
					100

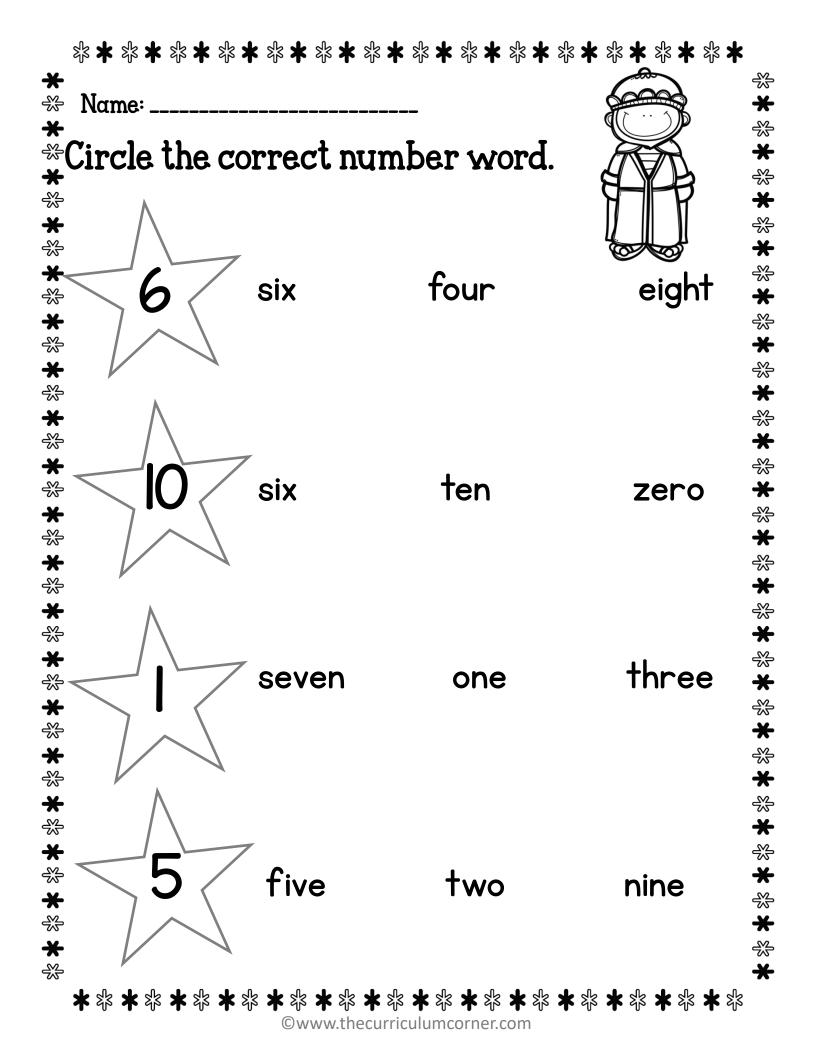




Fill	in the to	en fran	nes. 🗲	
5 –				
^				
2 -				
6 –				
				
0				
8				

Roll, Write & Tally				
Roll the die	Write the number	Show the tally marks		
	6	HHI		






Chana	a Llunt
•	e Hunt
	ach shape in the world arour e to show what you see.
circle	
CITCLE	
triangle	
0	
square	
rectangle	
rectangie	
trapezoid	
-	

1 More & 1 Less						
l Less	The number is	l More				
	4					
	8					
	6					
	2					
	q					
	Ι					
	7					

[©]www.thecurriculumcorner.com

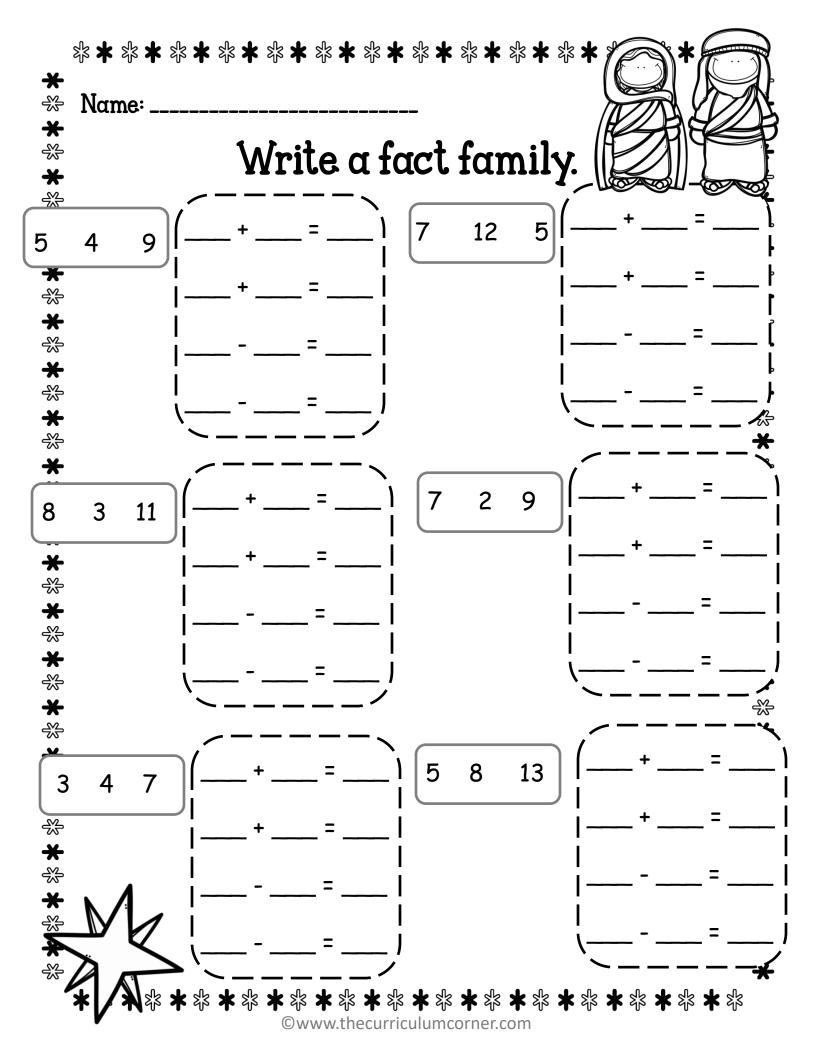
1 More & 1 Less				
l Less	The number is	I More		
	81			
	46			
	92			
	17			
	25			
	33			
$\hat{\mathbf{O}}$	75			

10 More & 10 Less				
IO Less	The number is	10 More		
	73			
	21			
	86			
	59			
	32			
	64			
	40			





* * * * * * * * * * * * * * * * * * *	A OM GAM
73	39
2 I	55
63	89
48	34
	17

Before & After	
622	287
83I	165
	314
108	282
	729




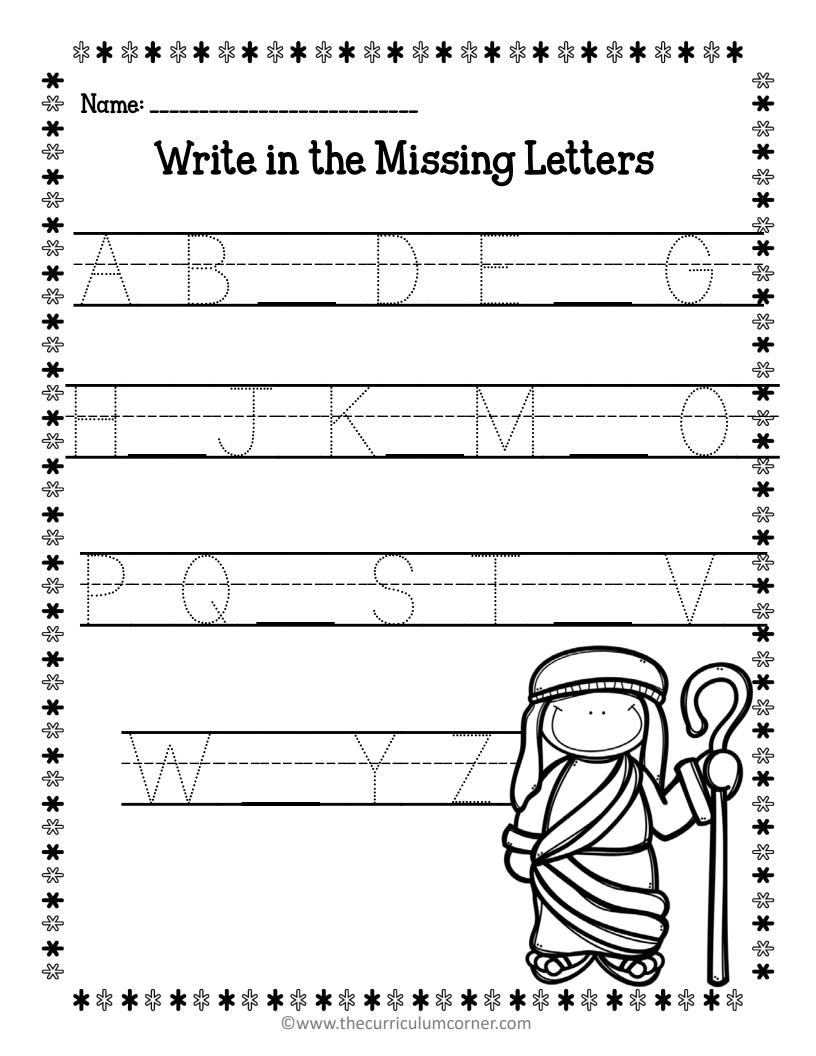
Name:	* * * * * * * * * * * * * * * * * * *						
Write the	e missing ad						
7 +	= 14	3+=6					
+	3 = 12	<pre>% * * * 7 + = 11 * * * * * * * * *</pre>					
+	2 = 8	10 + = 15 *****					
8 +	_ = 13						
+	3 = 9	* = 16					
9 +	= 12	+1=4					
+	6 = 9	+ 10 = 14					
* \$* * \$		★ \$* * \$* \$* \$* \$* \$* \$* \$* \$* \$* \$* rriculumcorner.com					







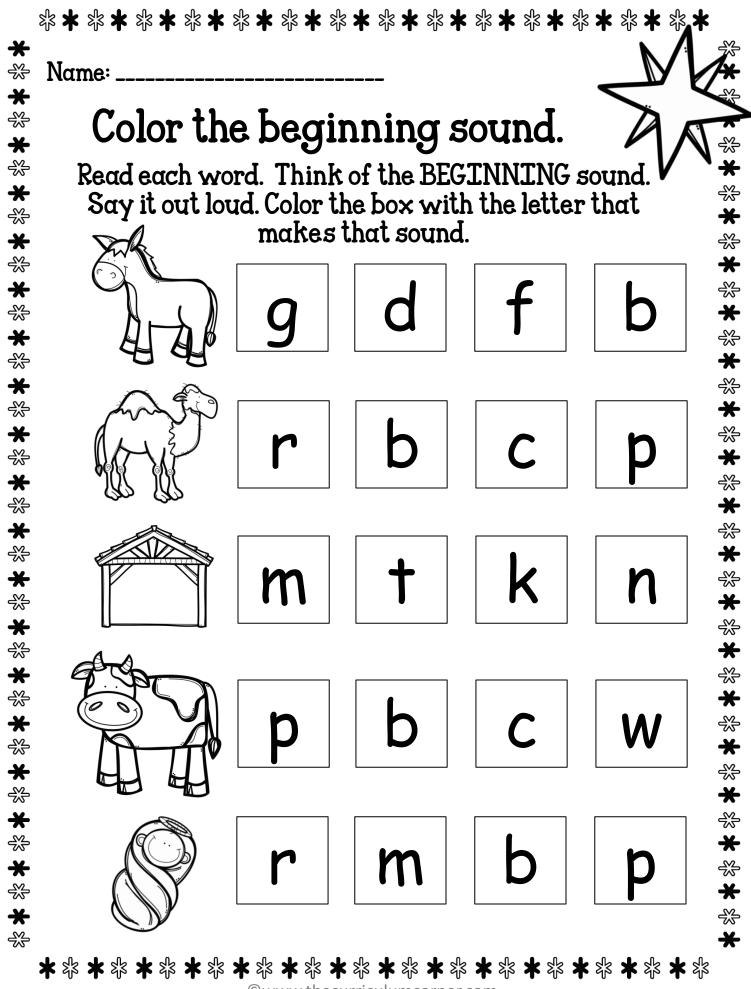
Write the num	nber in different wo	iys.
number form	word form	expanded form
18		
	sixty-four	
		70 + 8
	twenty-three	
37		
		30 + 3
	eighty-nine	













**************************************	* * *
 Name: Read each sentence. What comes a the end? Circle the correct mark. 	at
Sentence	Ending Mark
Did you see the star in the sky	·?! *
Look at Baby Jesus	.?! *
* The shepherd had a sheep	.?! **
How many wise men did you see	.?! *
We celebrated the birth of Jesus	.?! *
They brought so many gifts	.?! *
**************************************	K ☆ ★ ☆ ★ ☆ ★ ☆

	ords in ABC gift nig	 by ©
-	donkey	4
1		
2		
3		
4		
5		
6		

imel		sta us	stc er car	heep Ir nel
imei st	Jes tar r	us nange	stc er car	nel .
st	tar r	nange	er car	nel
	r	Ĭ		
star	່ດດ	lamr	T	
			Jes	us 🦯
sheep	mander	star	Jesus	camel
	sheep	sheep manger	sheep manger star	sheep manger star Jesus

Name:			-		
	Sor	t the	words	5.	\sim
		- · ·	- · <u> </u>	· — · — /	
travel	hibern	ate	little	2	manger
sheep	dark		shep	herd	visit
sheep follow	camel		give		wise mer
bright	see		donk	key	cold
· _		<u> </u>	··	· <u> </u>	<u> </u>
noun	S	verb	S	adje	ectives

Days of Write the day		
Monday		Wednesda
	Friday	Saturday
Friday	Saturday	
Sunday		Tuesday
	Thursday	Friday

Months of Write the month	that is missing.	
February		April
June	July	
	October	November
April		June
July	August	

Ŵ	rite the U	pper (Case Al	phabet	•
A					
	J				
					U
			Z	A 0.4	Cri ci

zz :	*	ъs	*	83	*	ъз	*	ъs	*	ъß	*	\$\$	শ্বঃ	*	ъß	*	ଧ୍ଯ୍ୟ	*	ধ্বি :	*	z z	. 2/3	*	۶ß	*	ଧ୍ଯ୍ୟ	*	ъß	*	ъß	*	କ୍ଷ୍ୟ	*	ъß	*
92	Т	9P	Т	90	Т	gp	Т	93	Т	9P	Т	T TP	9P	Т	qp	Т	9P	Т	92	Т	9P T	• gp	Т	92	Т	gp	Т	gp	Т	92	Т	gp	Т	9P	Т

Wr	te the Upper	r Case Alphal	bel
A			
	J		
			U
		Z	₩ ⁶⁴ 4

qp 12

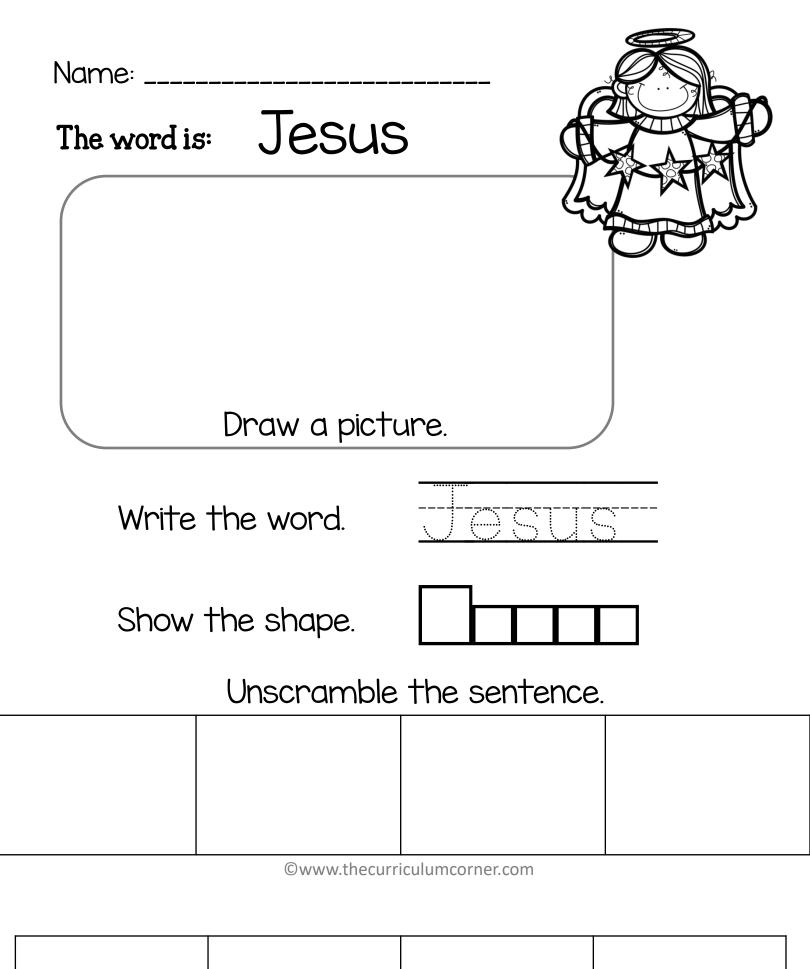
Write the Lower Case Alphabet								
۵								
	i							
			r					
				z	A O A	⁽⁶ 立)		

εß	*	2	3	k	នុន :	*	ъЗ	*	۶ß	*	ະ ຊ ¹	s 🗴	k s	k 1	k a	ŝ	*	ъß	*	: SI	8 1	k a	£ :	k	zz	*	ଅନ୍ତ	*	ଅଁଟ୍ଟ	*	ଅଟ୍ଟ	*	ଅନ୍ତ	*	ะร่	3 >	k	88 :	*	ଅନ୍ତ	*
92	-			—	9P •	T	92	T	<u> </u>	-	• 91	~ ~			- -	12	Т	92	Т	' ' ' '	~ ~	•	12 •		92	Т	92	т	92	-	92	T	90	-	ี่ข	~	г	12.	T	92	Т

Y	Vrite t	he Loy	ver lo	ise Alp	phabel	
۵						
	i					
			r			
				z 🎜		Tri the

sky	the	was	4	on the l	ų	ight star
<u> </u>	me	WdS	ine J	ming		
in	۵	baby	was	born	Jesus	manger
wise	the	: thre	e me	n wis	e far	travele
elebr	rate	we the	on Je:	sus of	birth Chr	ristmas w
						Christma

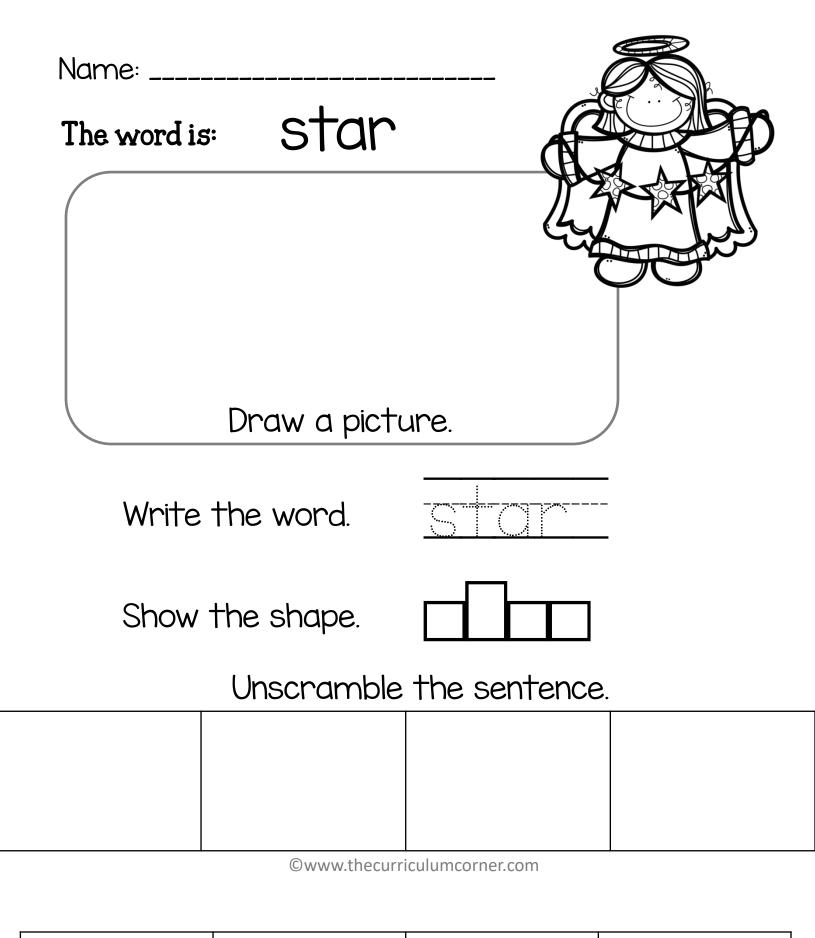
©www.thecurriculumcorner.com



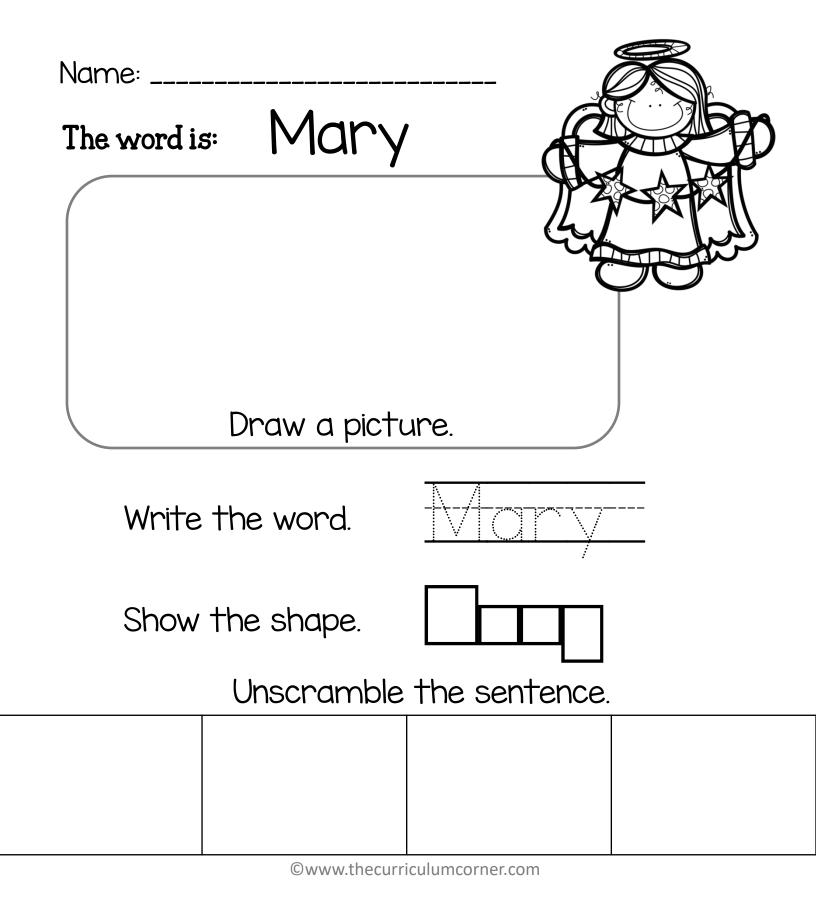
baby

see

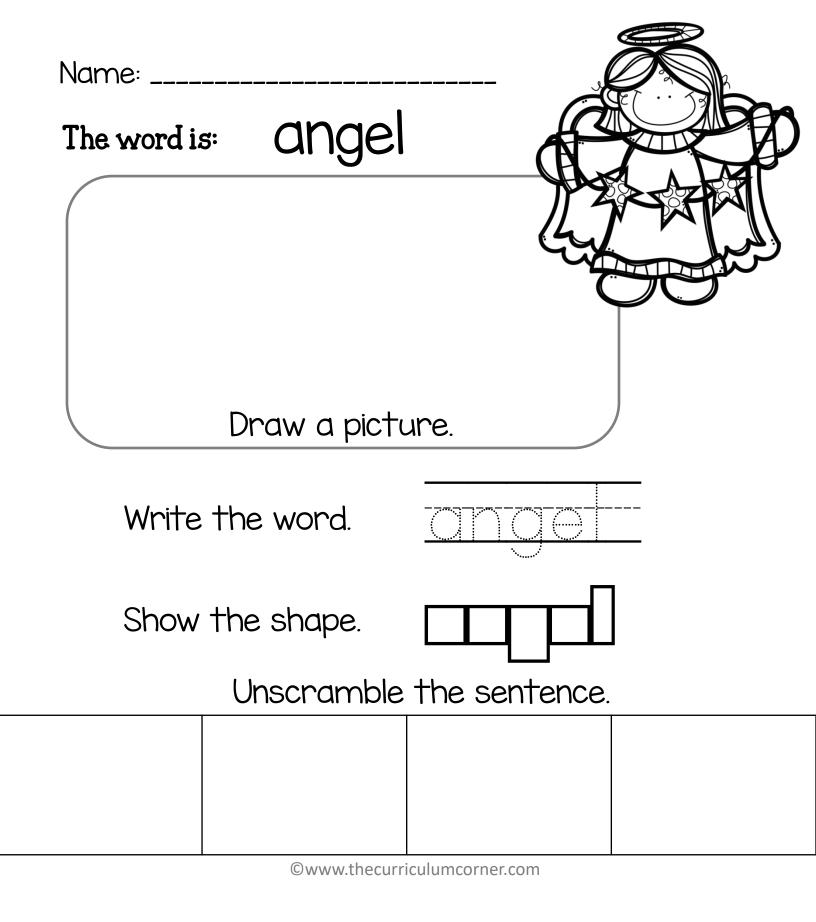
Jesus.



star. They t	he followed
--------------	-------------



was mother Jesus' Mary

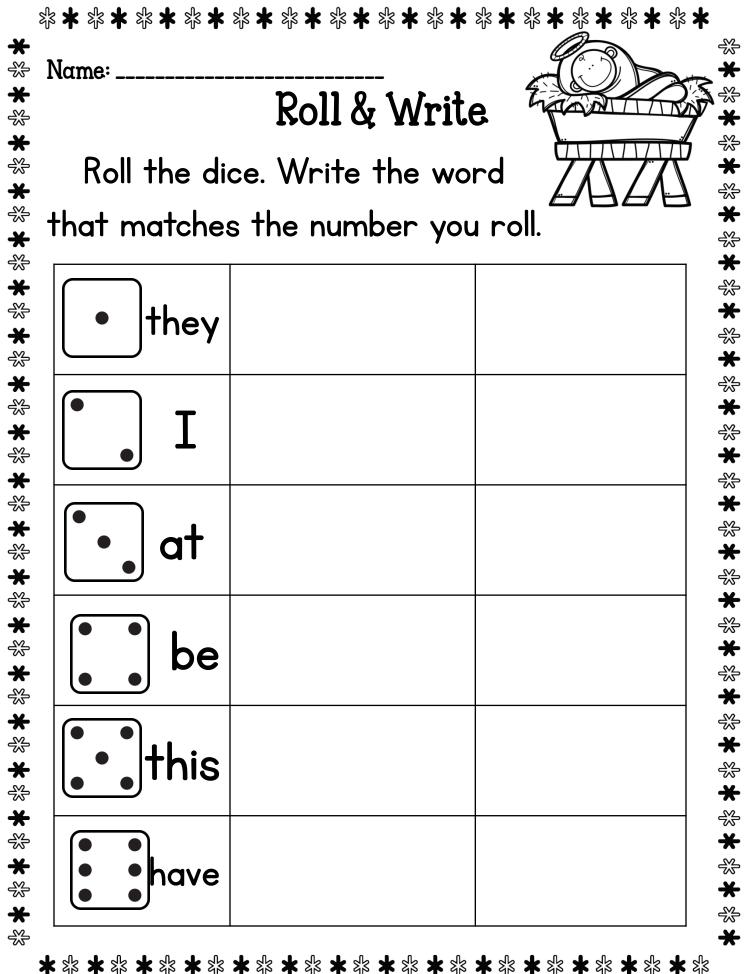


lame: Roll & 1	Write	
oll the dice. Write	e the word th	at 📶
matches the nur	nber you roll.	
• the		
• of		
• and		
••• a		
to		
in		

©www.thecurriculumcorner.com

Name:	Roll & M	/rite ⁶	-	
Roll the dic	e. Write the	e word		
hat matches	the number	r you rol		
• is				
you				
• that				
••• it				
•• he				
was				

Name:	Roll & Write	
	ce. Write the word s the number you ro	
• for	s the number you ro	
or		
• are		
as		
with	n	
his	5	



[©]www.thecurriculumcorner.com

F	Roll & Wri	ite h	
oll the dice. W	rite the w	ord that	
matches the	number ya	ou roll.	
from			
• or			
• one			
•••had			
by			
words			

©www.thecurriculumcorner.com

I CAN read	d about Baby Jesus!						
ead a book about the birth of Jesus. Complete the orgo							
The main characters are							
Three important details from the story are							

[©]www.thecurriculumcorner.com

What animals do you think were around the manger?							

What wood a gap was seen to	
describe a Nativity scene?	
	What words can you use to describe a Nativity scene?

	r a pictur		
think	of when y		s about
	UNIS	tmas.	